#### **Guidelines for Students**

NAAC (National Assessment and accreditation council) is conducting a Student Satisfaction Survey regarding Teaching – Learning and Evaluation, which will help to upgrade the quality in higher education. A student will have to respond to all the questions given in the following format with her/his sincere effort and thought. Her/his identity will not be revealed.

A) Please confirm this is the first and only time you answer this survey.  a) Yes  b) No  B) Age: 2   C) College Name: what Justifute of Pharmaceutical Sciences for D) Gender: a) Female b) Male b) Transgender  E) What degree program are you pursuing now?
E) What degree program are you pursuing now?  a) Bachelor's
F) What subject area are you currently pursuing?  a) Arts

- All questions should be compulsorily attempted.
- Each question has five responses, choose the most appropriate one.
- The response to the qualitative question no. 21 is student's opportunity to give suggestions or improvements; she/he can also mention weaknesses of the institute here. (Kindly restrict your response to teaching learning process only)

### Student Satisfaction Survey on Teaching Learning Process

- 1. How much of the syllabus was covered in the class?
  - 4 85 to 100%
  - 3 70 to 84%
  - 2-55 to 69%
  - 1-30 to 54%
  - 0 -Below 30%
- 2. How well did the teachers prepare for the classes?
  - 4 Thoroughly
  - 3—Satisfactorily
  - 2 Poorly
  - 1 Indifferently
  - 0 Won't teach at all
- 3. How well were the teachers able to communicate?
  - 4 Always effective
  - 3 Sometimes effective
  - 2 Just satisfactorily
  - 1- Generally ineffective
  - 0- Very poor communication
- 4. The teacher's approach to teaching can best be described as
  - 4- Excellent
  - 3 Very good
  - 2-Good
  - 1 Fair
  - 0-Poor

- 5. Fairness of the internal evaluation process by the teachers.
   4 Always fair
   3 Usually fair
   2 Sometimes unfair
   1 Usually unfair
- 6. Was your performance in assignments discussed with you?
  4 Every time
  - 3 Usually

0- Unfair

- 2-Occasionally/Sometimes
- 1 Rarely
- 0- Never
- 7. The institute takes active interest in promoting internship, student exchange, field visit opportunities for students.
  - 4 Regularly
  - 3 Often
  - 2 Sometimes
  - 1 Rarely
  - 0- Never
- 8. The teaching and mentoring process in your institution facilitates you in cognitive, social and emotional growth.
  - 4 Significantly
  - 3 Very well
  - 2 Moderately
  - 1 Marginally
  - 0- Not at all
- 9. The institution provides multiple opportunities to learn and grow.
  - 4-Strongly agree
  - 3 Agree
  - 2 Neutral
  - 1 Disagree
  - 0- Strongly disagree

10. Teachers inform you about your expected competencies,	course outcomes and programme
outcomes.	
4 – Every time	
3 - Usually	
4 – Every time 3 – Usually 2 – Occasionally/Sometimes	
1 - Rarely	
0- Never	

- Your mentor does a necessary follow-up with an assigned task to you.
   Every time
  - 3 Usually 2 – Occasionally/Sometimes 1 – Rarely
  - 0 I don't have a mentor
- 12. The teachers illustrate the concepts through examples and applications.
  - 4 Every time
  - 3 Usually
  - 2 Occasionally/Sometimes
  - 1 Rarely
  - 0 Never
- 13. The teachers identify your strengths and encourage you with providing right level of challenges.
  - 4 Fully
  - 3 Reasonably
    - 2 Partially
    - 1 Slightly
    - 0- Unable to
- 14. Teachers are able to identify your weaknesses and help you to overcome them.
  - 4 Every time
  - 3 Usually
  - 2 Occasionally/Sometimes
    - 1 Rarely
    - 0 Never

- 15. The institution makes effort to engage students in the monitoring, review and continuous quality improvement of the teaching learning process.
  - 4 Strongly agree
  - 3-Agree
  - 2 Neutral
  - 1 Disagree
  - 0 Strongly disagree
- 16. The institute/ teachers use student centric methods, such as experiential learning, participative learning and problem solving methodologies for enhancing learning experiences.
  - 4 To a great extent
  - 3 Moderate
  - 2 Some what
  - 1 Very little
  - 0 Not at all
- 17. Teachers encourage you to participate in extracurricular activities.
  - 4 Strongly agree
  - 3-Agree
  - 2 Neutral
  - 1 Disagree
  - 0 Strongly disagree
- 18. Efforts are made by the institute/ teachers to inculcate soft skills, life skills and employability skills to make you ready for the world of work.
  - 4 To a great extent
  - 3-Moderate
  - 2 Some what
  - 1 Very little
  - 0 Not at all
- What percentage of teachers use ICT tools such as LCD projector, Multimedia, etc. while teaching.
  - 4 Above 90%
  - 3-70-89%
  - 2-50-69%
    - 1 30 49%
  - 0 Below 29%

- 20. The overall quality of teaching-learning process in your institute is very good.
  - 4 -Strongly agree
  - 3 Agree
  - 2-Neutral
  - 1 Disagree
  - 0 Strongly disagree
  - 21. Give three observation / suggestions to improve the overall teaching learning experience in your institution.

Experienced faculty ruded compus Darres communicatur Skills.

#### **Guidelines for Students**

NAAC (National Assessment and accreditation council) is conducting a Student Satisfaction Survey regarding Teaching – Learning and Evaluation, which will help to upgrade the quality in higher education. A student will have to respond to all the questions given in the following format with her/his sincere effort and thought. Her/his identity will not be revealed.

A) Please confirm this is the first and only time	you answer this survey.	
a) Yes	rijaya institute	of pharmaceutical sciences for women
D) Gender: a) Female (b) Male	c) Transgender	□ wemen
E) What degree program are you pursuing now a) Bachelor's  b) Master's  d) Doctorate  e) Other (	?	o dealt cow -0
F) What subject area are you currently pursuing a) Arts	c) Science	

- All questions should be compulsorily attempted.
- Each question has five responses, choose the most appropriate one.
- The response to the qualitative question no. 21 is student's opportunity to give suggestions or improvements; she/he can also mention weaknesses of the institute here. (Kindly restrict your response to teaching learning process only)

## Student Satisfaction Survey on Teaching Learning Process

- 1. How much of the syllabus was covered in the class?
  - 4-85 to 100%
  - 3 70 to 84%
  - 2-55 to 69%
  - 1-30 to 54%
  - 0 -Below 30%
- 2. How well did the teachers prepare for the classes?
  - 4 Thoroughly
  - 3 Satisfactorily
  - 2 Poorly
  - 1 Indifferently
  - 0 Won't teach at all
- 3. How well were the teachers able to communicate?
  - 4 Always effective
  - 3 Sometimes effective
  - 2 Just satisfactorily
  - 1- Generally ineffective
  - 0- Very poor communication
- 4. The teacher's approach to teaching can best be described as
  - 4-Excellent
  - 3 Very good
  - 2 Good
  - 1 Fair
  - 0-Poor

5. Fairness of the internal evaluation process by the teachers.

11-1

- 4 Always fair
- 3 Usually fair
  - 2 Sometimes unfair
  - 1 Usually unfair
  - 0- Unfair
- 6. Was your performance in assignments discussed with you?
  - 4 Every time
  - 3 Usually
    - 2 Occasionally/Sometimes
    - 1 Rarely
    - 0-Never
- 7. The institute takes active interest in promoting internship, student exchange, field visit opportunities for students.
  - 4 Regularly
  - 3 Often
    - 2 Sometimes
    - 1 Rarely
    - 0- Never
- 8. The teaching and mentoring process in your institution facilitates you in cognitive, social and emotional growth.
  - 4 Significantly
  - 3 Very well
  - 2 Moderately
  - 1 Marginally
  - 0- Not at all
- 9. The institution provides multiple opportunities to learn and grow.
  - 4-Strongly agree
  - 3 Agree
  - 2 Neutral
  - 1 Disagree
  - 0- Strongly disagree

10 Tanahara inform you shout your av	spected competencies, course outcomes and programme
outcomes.	pected competencies, course outcomes and programme
4 – Every time	
3-Usually	
2- Occasionally/Sometimes	
1 – Rarely	
0- Never	
Elementario di Nei di Ilania dal da	
11. Your mentor does a necessary follow	-up with an assigned task to you.
4 Every time	
3 – Usually	
2 - Occasionally/Sometimes	
1 - Rarely	
0 – I don't have a mentor	
12. The teachers illustrate the concepts th	rough examples and applications.
A-Every time	
3 – Usually	
2 - Occasionally/Sometime	S
1- Rarely	
0 – Never	
13. The teachers identify your strengt	ths and encourage you with providing right level of
challenges.	
4 – Fully	
3—Reasonably	
2 – Partially	
1 – Slightly	
0 Unable to	
14 7 1	asknesses and halp you to overcome them
14. Teachers are able to identify your we	eaknesses and help you to overcome them.

4 – Every time 3 – Usually

1 – Rarely 0 – Never

2 - Occasionally/Sometimes

- 15. The institution makes effort to engage students in the monitoring, review and continuous quality improvement of the teaching learning process.
  - 4 Strongly agree
  - 3-Agree
  - 2 Neutral
  - 1 Disagree
  - 0 Strongly disagree
- 16. The institute/ teachers use student centric methods, such as experiential learning, participative learning and problem solving methodologies for enhancing learning experiences.
  - 4 To a great extent
  - 3-Moderate
  - 2 Some what
  - 1 Very little
  - 0 Not at all
- 17. Teachers encourage you to participate in extracurricular activities.
  - 4 Strongly agree
  - 3 Agree
  - 2-Neutral
  - 1 Disagree
  - 0 Strongly disagree
- 18. Efforts are made by the institute/ teachers to inculcate soft skills, life skills and employability skills to make you ready for the world of work.
  - 4 To a great extent
  - 3 Moderate
  - 2 Some what
  - 1 Very little
  - 0 Not at all
- What percentage of teachers use ICT tools such as LCD projector, Multimedia, etc. while teaching.
  - 4 Above 90%
  - 3-70-89%
  - 2 50 69%
  - 1 30 49%
  - 0 Below 29%

- 20. The overall quality of teaching-learning process in your institute is very good.
  - 4 -Strongly agree
  - 3 Agree
    - 2 Neutral
    - 1 Disagree
    - 0 Strongly disagree
  - 21. Give three observation / suggestions to improve the overall teaching learning experience in your institution.
    - conques duri tommunicati skille a)
    - b)
    - c)

#### **Guidelines for Students**

NAAC (National Assessment and accreditation council) is conducting a Student Satisfaction Survey regarding Teaching – Learning and Evaluation, which will help to upgrade the quality in higher education. A student will have to respond to all the questions given in the following format with her/his sincere effort and thought. Her/his identity will not be revealed.

A) Please confirm this is the first and only time y  a) Yes  b) No	you answer this survey.	
B) Age: 20 C) College Name: VIP		
D) Gender: a) Female b) Male	c) Transgender	
E) What degree program are you pursuing now?  a) Bachelor's  b) Master's  d) Doctorate  e) Other (	c) MPhil	
F) What subject area are you currently pursuing?  a) Arts	c) Science	

- All questions should be compulsorily attempted.
- Each question has five responses, choose the most appropriate one.
- The response to the qualitative question no. 21 is student's opportunity to give suggestions or improvements; she/he can also mention weaknesses of the institute here. (Kindly restrict your response to teaching learning process only)

## Student Satisfaction Survey on Teaching Learning Process

- 1. How much of the syllabus was covered in the class?
  - 4 85 to 100%
  - 3-70 to 84%
    - 2-55 to 69%
    - 1-30 to 54%
    - 0 -Below 30%
- 2. How well did the teachers prepare for the classes?
  - 4 Thoroughly
  - 3 Satisfactorily
    - 2 Poorly
    - 1 Indifferently
    - 0 Won't teach at all
- 3. How well were the teachers able to communicate?
  - 4 Always effective
  - 3 Sometimes effective
  - 2 Just satisfactorily
  - 1- Generally ineffective
  - 0- Very poor communication
- 4. The teacher's approach to teaching can best be described as
  - 4- Excellent
  - 3/- Very good
  - 2-Good
  - 1 Fair
  - 0-Poor

- 5. Fairness of the internal evaluation process by the teachers. 4 - Always fair 3 - Usually fair 2 - Sometimes unfair 1 - Usually unfair 0- Unfair 6. Was your performance in assignments discussed with you? 4 - Every time -3 - Usually 2 - Occasionally/Sometimes
- 1 Rarely 0- Never
- 7. The institute takes active interest in promoting internship, student exchange, field visit opportunities for students. 4 - Regularly 3 - Often
  - 2 Sometimes
  - 1 Rarely
  - 0-Never
- 8. The teaching and mentoring process in your institution facilitates you in cognitive, social and emotional growth.
  - 4 Significantly
  - 3 Very well
  - 2 Moderately
  - 1 Marginally
  - 0-Not at all
- 9. The institution provides multiple opportunities to learn and grow.
  - 4 Strongly agree
  - 3 Agree
  - 2 Neutral
  - 1 Disagree
  - 0- Strongly disagree

10. Teachers inform you about your expected competencies, co	ourse outcomes and programme
outcomes.	
4 – Every time	
3 – Usually	
3 – Usually 2 – Occasionally/Sometimes	
1 – Rarely	ŧ

- 11. Your mentor does a necessary follow-up with an assigned task to you.
  - 4 Every time
  - 3 Usually

0-Never

- 2 Occasionally/Sometimes
- 1 Rarely
- 0-1 don't have a mentor
- 12. The teachers illustrate the concepts through examples and applications.
  - 4 Every time
  - 3-Usually
  - 2 Occasionally/Sometimes
  - 1- Rarely
  - 0 Never
- 13. The teachers identify your strengths and encourage you with providing right level of challenges.
  - 4 Fully
  - 3 Reasonably 2 Partially

  - 1 Slightly
  - 0- Unable to
- 14. Teachers are able to identify your weaknesses and help you to overcome them.
  - 4 Every time
  - 3 Usually
  - 2 Occasionally/Sometimes
  - 1 Rarely
  - 0 Never

- 15. The institution makes effort to engage students in the monitoring, review and continuous quality improvement of the teaching learning process.
  - 4 Strongly agree
  - -3 Agree
    - 2 Neutral
    - 1 Disagree
    - 0 Strongly disagree
- 16. The institute/ teachers use student centric methods, such as experiential learning, participative learning and problem solving methodologies for enhancing learning experiences.
  - 4 To a great extent
  - 3-Moderate
    - 2 Some what
    - 1 Very little
    - 0 Not at all
- 17. Teachers encourage you to participate in extracurricular activities.
  - 4 Strongly agree
  - 3 Agree
  - 2 Neutral
  - 1 Disagree
  - 0 Strongly disagree
- 18. Efforts are made by the institute/ teachers to inculcate soft skills, life skills and employability skills to make you ready for the world of work.
  - 4 To a great extent
  - 3 Moderate
  - 2 Some what
  - 1 Very little
  - 0 Not at all
- What percentage of teachers use ICT tools such as LCD projector, Multimedia, etc. while teaching.
  - 4 Above 90%
  - $\sqrt{3-70-89\%}$ 
    - 2 50 69%
    - 1 30 49%
    - 0 Below 29%

QU'S

- 20. The overall quality of teaching-learning process in your institute is very good.

  4 Strongly agree

  3 Agree

  2 Neutral

  1 Disagree
  - 21. Give three observation / suggestions to improve the overall teaching learning experience in your institution.
    - a) Industrial visit

0 - Strongly disagree

- b)
- c)

#### **Guidelines for Students**

NAAC (National Assessment and accreditation council) is conducting a Student Satisfaction Survey regarding Teaching – Learning and Evaluation, which will help to upgrade the quality in higher education. A student will have to respond to all the questions given in the following format with her/his sincere effort and thought. Her/his identity will not be revealed.

A) Please confirm this is the first and only time you answe a) Yes b) No		rish box with J	
B) Age: 21 C) College Name: Vijaya fu	litule of p	hounouistical ei	euces
	insgender C	⊃ for	rooma
E) What degree program are you pursuing now?  a) Bachelor's  b) Master's  d) Doctorate  e) Other ( )	c) MPhil		
F) What subject area are you currently pursuing?  a) Arts	c) Science		

- All questions should be compulsorily attempted.
- Each question has five responses, choose the most appropriate one.
- The response to the qualitative question no. 21 is student's opportunity to give suggestions or improvements; she/he can also mention weaknesses of the institute here. (Kindly restrict your response to teaching learning process only)

### Student Satisfaction Survey on Teaching Learning Process

- 1. How much of the syllabus was covered in the class?
  - 4 85 to 100%
  - -3 70 to 84%
  - 2-55 to 69%
  - 1-30 to 54%
  - 0-Below 30%
- 2. How well did the teachers prepare for the classes?
  - 4 Thoroughly
  - 3 Satisfactorily
  - 2 Poorly
  - 1 Indifferently
  - 0 Won't teach at all
- 3. How well were the teachers able to communicate?
  - 4 Always effective
    - 3 Sometimes effective
    - 2 Just satisfactorily
    - 1-Generally ineffective
    - 0- Very poor communication
- 4. The teacher's approach to teaching can best be described as
  - 4- Excellent
  - 3 Very good
    - 2 Good
    - 1 Fair
    - 0-Poor

- 5. Fairness of the internal evaluation process by the teachers.
  - 4 Always fair
  - 3 Usually fair
  - 2 Sometimes unfair
  - 1 Usually unfair
  - 0- Unfair
- 6. Was your performance in assignments discussed with you?
  - 4-Every time
  - 3 Usually
  - 2 Occasionally/Sometimes
  - 1 Rarely
  - 0-Never
- 7. The institute takes active interest in promoting internship, student exchange, field visit opportunities for students.
  - 4 Regularly
  - 3 Often
  - 2-Sometimes
    - 1 Rarely
  - 0-Never
- 8. The teaching and mentoring process in your institution facilitates you in cognitive, social and emotional growth.
  - 4 Significantly
  - 3 Very well
  - 2 Moderately
  - 1 Marginally
  - 0- Not at all
- 9. The institution provides multiple opportunities to learn and grow.
  - A Strongly agree
  - 3 Agree
  - 2 Neutral
  - 1 Disagree
  - 0- Strongly disagree

- 10. Teachers inform you about your expected competencies, course outcomes and programme outcomes.
  - 4 Every time
  - 3 Usually
    - 2- Occasionally/Sometimes
    - 1 Rarely
    - 0-Never
- 11. Your mentor does a necessary follow-up with an assigned task to you.
  - 4 Every time
  - -3 Usually
  - 2 Occasionally/Sometimes
  - 1 Rarely
  - 0 I don't have a mentor
- 12. The teachers illustrate the concepts through examples and applications.
  - 4 Every time
    - 3 Usually
    - 2 Occasionally/Sometimes
    - 1-Rarely
    - 0 Never
- 13. The teachers identify your strengths and encourage you with providing right level of challenges.
  - 4 Fully
  - 3-Reasonably
  - 2 Partially
  - 1 Slightly
  - 0- Unable to
- 14. Teachers are able to identify your weaknesses and help you to overcome them.
  - 4 Every time
  - 3 Usually
    - 2 Occasionally/Sometimes
    - 1 Rarely
    - 0 Never

- 15. The institution makes effort to engage students in the monitoring, review and continuous quality improvement of the teaching learning process.
  - 4 Strongly agree
  - 3 Agree
    - 2 Neutral
    - 1 Disagree
    - 0 Strongly disagree
- 16. The institute/ teachers use student centric methods, such as experiential learning, participative learning and problem solving methodologies for enhancing learning experiences.
  - 4 To a great extent
  - 3 Moderate
  - 2 Some what
  - 1 Very little
  - 0 Not at all
- 17. Teachers encourage you to participate in extracurricular activities.
  - 4 Strongly agree
    - 3 Agree
    - 2 Neutral
    - 1 Disagree
    - 0 Strongly disagree
- 18. Efforts are made by the institute/ teachers to inculcate soft skills, life skills and employability skills to make you ready for the world of work.
  - 4 To a great extent
    - 3 Moderate
    - 2 Some what
    - 1 Very little
    - 0 Not at all
- 19. What percentage of teachers use ICT tools such as LCD projector, Multimedia, etc. while teaching.
  - 4 Above 90%
  - 3-70-89%
  - 2 50 69%
  - 1 30 49%
  - 0 Below 29%

20. The overall quality of teaching-learning process in your institute is very good.

4-Strongly agree

- 3 Agree
- 2 Neutral
- 1 Disagree
- 0 Strongly disagree
- 21. Give three observation / suggestions to improve the overall teaching learning experience in your institution.

a) Indicultial mit:
b) Interuction Training, programs.

c)

#### **Guidelines for Students**

NAAC (National Assessment and accreditation council) is conducting a Student Satisfaction Survey regarding Teaching – Learning and Evaluation, which will help to upgrade the quality in higher education. A student will have to respond to all the questions given in the following format with her/his sincere effort and thought. Her/his identity will not be revealed.

A) Please confirm this is the first and only time you answer this survey.  a) Yes  b) No
B) Age: 22 C) College Name: Visaya Frestate of pharmaleutical school of Dogward of State of pharmaleutical school of the bonus
D) Gender: a) Female ( b) Male ( c) Transgender (
E) What degree program are you pursuing now?  a) Bachelor's
F) What subject area are you currently pursuing?  a) Arts

- All questions should be compulsorily attempted.
- Each question has five responses, choose the most appropriate one.
- The response to the qualitative question no. 21 is student's opportunity to give suggestions or improvements; she/he can also mention weaknesses of the institute here. (Kindly restrict your response to teaching learning process only)

## Student Satisfaction Survey on Teaching Learning Process

Following are questions for online student satisfaction survey regarding teaching learning process.

1. How much of the syllabus was covered in the	class	the	in '	covered	was	vllabus	S	of the	much	How	1.
--	-------	-----	------	---------	-----	---------	---	--------	------	-----	----

A-85 to 100%

3 - 70 to 84%

2-55 to 69%

1-30 to 54%

0-Below 30%

## 2. How well did the teachers prepare for the classes?

4 -Thoroughly

3 - Satisfactorily

2 - Poorly

1 - Indifferently

0 - Won't teach at all

### 3. How well were the teachers able to communicate?

4 - Always effective

3 - Sometimes effective

2 – Just satisfactorily

1- Generally ineffective

0- Very poor communication

## 4. The teacher's approach to teaching can best be described as

4-Excellent

3 - Very good

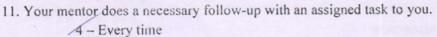
2 - Good

1 - Fair

0-Poor

- 5. Fairness of the internal evaluation process by the teachers.
  4 Always fair
  3 Usually fair
  2 Sometimes unfair
  1 Usually unfair
  0 Unfair
  6. Was your performance in assignments discussed with you?
  4 Every time
  3 Usually
- 2 Occasionally/Sometimes
  1 Rarely
  0– Never
- The institute takes active interest in promoting internship, student exchange, field visit opportunities for students.
   A Regularly
   3 Often
  - 2 Sometimes 1 – Rarely
  - 0- Never
- 8. The teaching and mentoring process in your institution facilitates you in cognitive, social and emotional growth.
  - A Significantly
    - 3 Very well
    - 2 Moderately
    - 1 Marginally
  - 0- Not at all
- 9. The institution provides multiple opportunities to learn and grow.
  - 4 Strongly agree
    - 3 Agree
    - 2 Neutral
    - 1 Disagree
    - 0- Strongly disagree

<ol> <li>Teachers inform you about your expected competencies, outcomes.</li> </ol>	course outcomes and programme
4 - Every time	
3 – Usually	
2- Occasionally/Sometimes	
1 – Rarely	4
0- Never	1



- 3 Usually
- 2 Occasionally/Sometimes
- 1 Rarely
- 0 I don't have a mentor
- 12. The teachers illustrate the concepts through examples and applications.
  - 4 Every time
    - 3 Usually
    - 2 Occasionally/Sometimes
    - 1-Rarely
    - 0 Never
- 13. The teachers identify your strengths and encourage you with providing right level of challenges.
  - 4-Fully
    - 3 Reasonably
    - 2 Partially
    - 1 Slightly
    - 0- Unable to
- 14. Teachers are able to identify your weaknesses and help you to overcome them.
  - 4 Every time
    - 3 Usually
    - 2 Occasionally/Sometimes
    - 1 Rarely
    - 0 Never

- 15. The institution makes effort to engage students in the monitoring, review and continuous quality improvement of the teaching learning process. 4 - Strongly agree 3 - Agree

  - 2 Neutral
  - 1 Disagree
  - 0 Strongly disagree
- 16. The institute/ teachers use student centric methods, such as experiential learning, participative learning and problem solving methodologies for enhancing learning experiences.
  - 4 To a great extent
    - 3 Moderate
    - 2 Some what
    - 1 Very little
    - 0 Not at all
- 17. Teachers encourage you to participate in extracurricular activities.
  - 4 Strongly agree
    - 3 Agree
    - 2 Neutral
    - 1 Disagree
  - 0 Strongly disagree
- 18. Efforts are made by the institute/ teachers to inculcate soft skills, life skills and employability skills to make you ready for the world of work.
  - 4 To a great extent
    - 3 Moderate
    - 2 Some what
    - 1 Very little
    - 0 Not at all
- 19. What percentage of teachers use ICT tools such as LCD projector, Multimedia, etc. while teaching.
  - 4-Above 90%
  - 3 70 89%
  - 2 50 69%
  - 1 30 49%
  - 0 Below 29%

部

- 20. The overall quality of teaching-learning process in your institute is very good.
  - 4-Strongly agree
    - 3 Agree
    - 2 Neutral
    - 1 Disagree
    - 0 Strongly disagree
  - 21. Give three observation / suggestions to improve the overall teaching learning experience in your institution.
    - a) Digital performance
    - b)
    - c)

#### **Guidelines for Students**

NAAC (National Assessment and accreditation council) is conducting a Student Satisfaction Survey regarding Teaching – Learning and Evaluation, which will help to upgrade the quality in higher education. A student will have to respond to all the questions given in the following format with her/his sincere effort and thought. Her/his identity will not be revealed.

A) Please confirm this is the first and only time you answer	this survey.
a) Yes 🗹 b) No 🗆	ull of de soution
B) Age: 21 C) College Name: Vijaya In	stitute of marmoceonica
D) Gender: a) Female (b) Male (c) Trans	sgender   Siences Total
E) What degree program are you pursuing now?	
	c) MPhil $\square$
d) Doctorate	
F) What subject area are you currently pursuing?	
a) Arts	c) Science
d) Professional	mortsolinu critino e pres 1997 - 0

- All questions should be compulsorily attempted.
- Each question has five responses, choose the most appropriate one.
- The response to the qualitative question no. 21 is student's opportunity to give suggestions or improvements; she/he can also mention weaknesses of the institute here. (Kindly restrict your response to teaching learning process only)

## Student Satisfaction Survey on Teaching Learning Process

- 1. How much of the syllabus was covered in the class?
  - 4-85 to 100%
  - 3 70 to 84%
  - 2-55 to 69%
  - 1-30 to 54%
  - 0 -Below 30%
- 2. How well did the teachers prepare for the classes?
  - 4-Thoroughly
  - 3-Satisfactorily
  - 2 Poorly
  - 1 Indifferently
  - 0 Won't teach at all
- 3. How well were the teachers able to communicate?
  - 4 Always effective
  - 3 Sometimes effective
  - 2 Just satisfactorily
  - 1- Generally ineffective
  - 0- Very poor communication
- 4. The teacher's approach to teaching can best be described as
  - 4- Excellent
  - 3 Very good
  - 2-Good
  - 1 Fair
  - 0-Poor

- 5. Fairness of the internal evaluation process by the teachers.

  4 Always fair

  3 Usually fair

  2 Sometimes unfair

  1 Usually unfair

  0 Unfair
- 6. Was your performance in assignments discussed with you?

  4 Every time

  3 Usually

  2 Occasionally/Sometimes

  1 Rarely

  0- Never
- The institute takes active interest in promoting internship, student exchange, field visit opportunities for students.
   4 Regularly
   3 Often
  - 2 Sometimes 1 – Rarely 0– Never
- 8. The teaching and mentoring process in your institution facilitates you in cognitive, social and emotional growth.
  - 4-Significantly
  - 3 Very well
  - 2-Moderately
  - 1 Marginally
  - 0-Not at all
- 9. The institution provides multiple opportunities to learn and grow.
  - 4 Strongly agree
  - 3 Agree
  - 2 Neutral
    - 1 Disagree
  - 0- Strongly disagree

- 10. Teachers inform you about your expected competencies, course outcomes and programme outcomes.
  - 4 Every time
  - 3 Usually
  - 2-Occasionally/Sometimes
  - 1 Rarely
  - 0-Never
- 11. Your mentor does a necessary follow-up with an assigned task to you.
  - 4 Every time
  - 3 Usually
  - 2 Occasionally/Sometimes
  - 1 Rarely
  - 0 I don't have a mentor
- 12. The teachers illustrate the concepts through examples and applications.
  - 4 Every time
  - 3 Usually
  - 2 Occasionally/Sometimes
  - 1-Rarely
  - 0 Never
- 13. The teachers identify your strengths and encourage you with providing right level of challenges.
  - 4 Fully
  - 3 Reasonably
  - 2- Partially
  - 1 Slightly
  - 0- Unable to
- 14. Teachers are able to identify your weaknesses and help you to overcome them.
  - 4 Every time
  - 3 Usually
  - 2 Occasionally/Sometimes
  - 1 Rarely
  - 0 Never

- 15. The institution makes effort to engage students in the monitoring, review and continuous quality improvement of the teaching learning process.
  - 4 Strongly agree
  - 3 Agree
  - 2 Neutral
    - 1 Disagree
  - 0 Strongly disagree
- 16. The institute/ teachers use student centric methods, such as experiential learning, participative learning and problem solving methodologies for enhancing learning experiences.
  - 4 To a great extent
  - 3 Moderate
  - 2-Some what
  - 1 Very little
  - 0 Not at all
- 17. Teachers encourage you to participate in extracurricular activities.
  - 4 Strongly agree
  - 3 Agree
  - 2-Neutral
  - 1 Disagree
  - 0 Strongly disagree
- 18. Efforts are made by the institute/ teachers to inculcate soft skills, life skills and employability skills to make you ready for the world of work.
  - 4 To a great extent
  - 3 Moderate
  - 2-Some what
  - 1 Very little
  - 0 Not at all
- What percentage of teachers use ICT tools such as LCD projector, Multimedia, etc. while teaching.
  - 4 Above 90%
  - 3 70 89%
  - 2-50-69%
  - 1 30 49%
  - 0 Below 29%

25

- 20. The overall quality of teaching-learning process in your institute is very good.

  4 Strongly agree

  3 Agree

  2 Neutral
  - 1 Disagree0 Strongly disagree
  - 21. Give three observation / suggestions to improve the overall teaching learning experience in your institution.
    - a) Improve Digitallearning
    - b)
    - c)

#### **Guidelines for Students**

NAAC (National Assessment and accreditation council) is conducting a Student Satisfaction Survey regarding Teaching – Learning and Evaluation, which will help to upgrade the quality in higher education. A student will have to respond to all the questions given in the following format with her/his sincere effort and thought. Her/his identity will not be revealed.

A) Please confirm this is a a) Yes  B) Age: 20  C)  D) Gender: a) Female	b) No $\square$		of Pharmaleut	ical r women
E) What degree program a) Bachelor's d) Doctorate	b) Master's	c) MPhil		
F) What subject area are an	b) Commerce c  e) Other: (	c) Science		

- All questions should be compulsorily attempted.
- Each question has five responses, choose the most appropriate one.
- The response to the qualitative question no. 21 is student's opportunity to give suggestions or improvements; she/he can also mention weaknesses of the institute here. (Kindly restrict your response to teaching learning process only)

## Student Satisfaction Survey on Teaching Learning Process

Following are questions for online student satisfaction survey regarding teaching learning process.

- 1. How much of the syllabus was covered in the class?
  - 4 85 to 100%
  - 3-70 to 84%
  - 2-55 to 69%
  - 1-30 to 54%
  - 0 -Below 30%
- 2. How well did the teachers prepare for the classes?
  - 4-Thoroughly
  - 3-Satisfactorily
  - 2 Poorly
  - 1 Indifferently
  - 0 Won't teach at all
- 3. How well were the teachers able to communicate?
  - 4-Always effective
  - 3 Sometimes effective
  - 2 Just satisfactorily
  - 1- Generally ineffective
  - 0- Very poor communication
- 4. The teacher's approach to teaching can best be described as
  - 4-Excellent
  - 3-Very good
  - 2 Good
  - 1 Fair
  - 0-Poor

- Fairness of the internal evaluation process by the teachers.
   4 Always fair
  - 3 Usually fair
  - 2 Sometimes unfair
  - 1 Usually unfair
  - 0- Unfair
- 6. Was your performance in assignments discussed with you?
  - 4 Every time
  - 3 Usually
  - 2-Occasionally/Sometimes
  - 1 Rarely
  - 0- Never
- 7. The institute takes active interest in promoting internship, student exchange, field visit opportunities for students.
  - 4 Regularly
  - 3-Often
  - 2 Sometimes
  - 1 Rarely
  - 0-Never
- 8. The teaching and mentoring process in your institution facilitates you in cognitive, social and emotional growth.
  - 4 Significantly
  - 3 Very well
  - 2 Moderately
  - 1 Marginally
  - 0- Not at all
- 9. The institution provides multiple opportunities to learn and grow.
  - 4 Strongly agree
  - 3 Agree
  - 2-Neutral
  - 1 Disagree
  - 0- Strongly disagree

- 10. Teachers inform you about your expected competencies, course outcomes and programme outcomes.

  4 Every time
  3 Usually
  2 Occasionally/Sometimes
  1 Rarely
- 11. Your mentor does a necessary follow-up with an assigned task to you.
  - 4 Every time
  - 3 Usually

0- Never

- 2 Occasionally/Sometimes
- 1 Rarely
- 0 I don't have a mentor
- 12. The teachers illustrate the concepts through examples and applications.
  - 4 Every time
  - 3 Usually
  - 2-Occasionally/Sometimes
  - 1-Rarely
  - 0 Never
- 13. The teachers identify your strengths and encourage you with providing right level of challenges.
  - 4-Fully
  - 3 Reasonably
  - 2 Partially
  - 1 Slightly
  - 0- Unable to
- 14. Teachers are able to identify your weaknesses and help you to overcome them.
  - 4 Every time
    - 3 Usually
    - 2 Occasionally/Sometimes
    - 1 Rarely
    - 0 Never

- 15. The institution makes effort to engage students in the monitoring, review and continuous quality improvement of the teaching learning process.
  - 4 Strongly agree
  - 3-Agree
  - 2 Neutral
  - 1 Disagree
  - 0 Strongly disagree
- 16. The institute/ teachers use student centric methods, such as experiential learning, participative learning and problem solving methodologies for enhancing learning experiences.
  - 4 To a great extent
  - 3 Moderate
  - 2 Some what
  - 1 Very little
  - 0 Not at all
- 17. Teachers encourage you to participate in extracurricular activities.
  - 4 Strongly agree
  - 3-Agree
  - 2 Neutral
  - 1 Disagree
  - 0 Strongly disagree
- 18. Efforts are made by the institute/ teachers to inculcate soft skills, life skills and employability skills to make you ready for the world of work.
  - 4 To a great extent
  - 3 Moderate
  - 2 Some what
  - 1 Very little
  - 0 Not at all
- What percentage of teachers use ICT tools such as LCD projector, Multimedia, etc. while teaching.
  - 4 Above 90%
  - 3 70 89%
  - 2-50-69%
  - 1 30 49%
  - 0 Below 29%

- 20. The overall quality of teaching-learning process in your institute is very good.
  - 4 -Strongly agree

3-Agree

- 2 Neutral
- 1 Disagree
- 0 Strongly disagree
- 21. Give three observation / suggestions to improve the overall teaching learning experience in your institution.

a) Internship.

b)

c)

#### **Guidelines for Students**

NAAC (National Assessment and accreditation council) is conducting a Student Satisfaction Survey regarding Teaching – Learning and Evaluation, which will help to upgrade the quality in higher education. A student will have to respond to all the questions given in the following format with her/his sincere effort and thought. Her/his identity will not be revealed.

A) Please confirm this is a) Yes B) Age: 21 years C)	- LING	_		ok phav	maceutical ciences for
D) Gender: a) Female	b) Male	C) Tra	nsgender		women
	are you pursuing nov		c) MPhil		evet
F) What subject area are a) Arts  d) Professional	b) Commerce		c) Science	8	

- All questions should be compulsorily attempted.
- Each question has five responses, choose the most appropriate one.
- The response to the qualitative question no. 21 is student's opportunity to give suggestions or improvements; she/he can also mention weaknesses of the institute here. (Kindly restrict your response to teaching learning process only)

### Student Satisfaction Survey on Teaching Learning Process

Following are questions for online student satisfaction survey regarding teaching learning process.

- 1. How much of the syllabus was covered in the class?
  - ¥-85 to 100%
  - 3 70 to 84%
  - 2 55 to 69%
  - 1-30 to 54%
  - 0 -Below 30%
- 2. How well did the teachers prepare for the classes?
  - 4-Thoroughly
  - 3 Satisfactorily
  - 2 Poorly
  - 1 Indifferently
  - 0 Won't teach at all
- 3. How well were the teachers able to communicate?
  - 4/- Always effective
  - 3 Sometimes effective
  - 2 Just satisfactorily
  - 1- Generally ineffective
  - 0- Very poor communication
- 4. The teacher's approach to teaching can best be described as
  - 4-Excellent
  - 3-Very good
  - 2 Good
  - 1 Fair
  - 0- Poor

- 5. Fairness of the internal evaluation process by the teachers.

  4 Always fair

  3 Usually fair
  - 2 Sometimes unfair
  - 1 Usually unfair
  - 0- Unfair
- 6. Was your performance in assignments discussed with you?
  - 4 Every time
  - 3 Usually
  - 2 Occasionally/Sometimes
  - √ Rarely
  - 0-Never
- 7. The institute takes active interest in promoting internship, student exchange, field visit opportunities for students.
  - 4 Regularly
  - 3 Often
  - 2 Sometimes
  - 1/- Rarely
  - 0- Never
- 8. The teaching and mentoring process in your institution facilitates you in cognitive, social and emotional growth.
  - A-Significantly
  - 3 Very well
  - 2 Moderately
  - 1 Marginally
  - 0- Not at all
- 9. The institution provides multiple opportunities to learn and grow.
  - 4-Strongly agree
  - 3 Agree
  - 2 Neutral
  - 1 Disagree
  - 0- Strongly disagree

- 10. Teachers inform you about your expected competencies, course outcomes and programme outcomes.
  - 4 ≠ Every time
  - 9 Usually
  - 2- Occasionally/Sometimes
  - 1 Rarely
  - 0-Never
- 11. Your mentor does a necessary follow-up with an assigned task to you.
  - 4 Every time
  - 3 Usually
  - 2 Occasionally/Sometimes
  - 1 Rarely
  - 0 I don't have a mentor
- 12. The teachers illustrate the concepts through examples and applications.
  - ✓- Every time
  - 3 Usually
  - 2 Occasionally/Sometimes
  - 1- Rarely
  - 0 Never
- 13. The teachers identify your strengths and encourage you with providing right level of challenges.
  - ₩-Fully
  - 3 Reasonably
  - 2 Partially
  - 1 Slightly
  - 0- Unable to
- 14. Teachers are able to identify your weaknesses and help you to overcome them.
  - 4 Every time
  - 3 Usually
  - 2 Occasionally/Sometimes
  - 1 Rarely
  - 0 Never

- 15. The institution makes effort to engage students in the monitoring, review and continuous quality improvement of the teaching learning process.
  - 4 Strongly agree
  - -3/- Agree
  - 2 Neutral
  - 1 Disagree
  - 0 Strongly disagree
- 16. The institute/ teachers use student centric methods, such as experiential learning, participative learning and problem solving methodologies for enhancing learning experiences.

TUOTIES WANT MANUELIAL COUR

- 4/To a great extent
- 3 Moderate
- 2 Some what
  - 1 Very little
  - 0 Not at all
- 17. Teachers encourage you to participate in extracurricular activities.
  - 4/Strongly agree
  - 3 Agree
  - 2 Neutral
  - 1 Disagree
  - 0 Strongly disagree
- 18. Efforts are made by the institute/ teachers to inculcate soft skills, life skills and employability skills to make you ready for the world of work.
  - 4 To a great extent
  - 3-Moderate
  - 2 Some what
  - 1 Very little
  - 0 Not at all
- 19. What percentage of teachers use ICT tools such as LCD projector, Multimedia, etc. while teaching.
  - 4 Above 90%
  - 3 70 89%
  - 2-50-69%
  - V-30-49%
  - 0 Below 29%

- 20. The overall quality of teaching-learning process in your institute is very good.
  - 4 -Strongly agree
  - √- Agree
  - 2 Neutral
  - 1 Disagree
  - 0 Strongly disagree
  - 21. Give three observation / suggestions to improve the overall teaching learning experience in your institution.
    - a) we want industrial tour
    - b) JOB opputunities (campus Drive)
    - c)

#### **Guidelines for Students**

NAAC (National Assessment and accreditation council) is conducting a Student Satisfaction Survey regarding Teaching – Learning and Evaluation, which will help to upgrade the quality in higher education. A student will have to respond to all the questions given in the following format with her/his sincere effort and thought. Her/his identity will not be revealed.

A) Please confirm this is a) Yes	b) No			
B) Age: 21 C)	College Name: www a	institute of phoom	aleutical sciences	for women
D) Gender: a) Female	b) Male	c) Transgender		
E) What degree program a) Bachelor's d) Doctorate	☑ b) Master's □	c) MPhil		
F) What subject area are		c) Science	e e	
d) Professional	e) Other: (	)		. * .

- All questions should be compulsorily attempted.
- Each question has five responses, choose the most appropriate one.
- The response to the qualitative question no. 21 is student's opportunity to give suggestions or improvements; she/he can also mention weaknesses of the institute here. (Kindly restrict your response to teaching learning process only)

## Student Satisfaction Survey on Teaching Learning Process

Following are questions for online student satisfaction survey regarding teaching learning process.

1. How much of the syllabus was covered in the class?

A-85 to 100%

3 - 70 to 84%

2-55 to 69%

1-30 to 54%

0 -Below 30%

2. How well did the teachers prepare for the classes?

4 - Thoroughly

3 - Satisfactorily

2 - Poorly

1 - Indifferently

0 - Won't teach at all

3. How well were the teachers able to communicate?

4 - Always effective

3 - Sometimes effective

2 - Just satisfactorily

1- Generally ineffective

0- Very poor communication

4. The teacher's approach to teaching can best be described as

4 Excellent

3 - Very good

2-Good

1 - Fair

0-Poor

- 5. Fairness of the internal evaluation process by the teachers.
  - 4 Always fair
  - 3-Usually fair
  - 2 Sometimes unfair
  - 1 Usually unfair
  - 0- Unfair
- 6. Was your performance in assignments discussed with you?
  - 4 Every time
  - 3 Usually
  - 2 Occasionally/Sometimes
  - 1 Rarely
  - 0- Never
- 7. The institute takes active interest in promoting internship, student exchange, field visit opportunities for students.
  - 4 Regularly
  - 3-Often
  - 2 Sometimes
  - 1 Rarely
  - 0-Never
- The teaching and mentoring process in your institution facilitates you in cognitive, social and emotional growth.
  - 4 Significantly
  - 3 Very well
  - 2 Moderately
  - 1 Marginally
  - 0- Not at all
- 9. The institution provides multiple opportunities to learn and grow.
  - 4 Strongly agree
  - 3 Agree
  - 2 Neutral
  - 1 Disagree
  - 0- Strongly disagree

- 10. Teachers inform you about your expected competencies, course outcomes and programme outcomes.
   4 Every time
   3 Usually
  - 2-Occasionally/Sometimes
  - 1 Rarely
  - 0-Never
- 11. Your mentor does a necessary follow-up with an assigned task to you.
  - 4 Every time
  - 3-Usually
  - 2 Occasionally/Sometimes
  - 1 Rarely
  - 0 I don't have a mentor
- 12. The teachers illustrate the concepts through examples and applications.
  - 4 Every time
  - 3 Usually
  - 2 Occasionally/Sometimes
  - 1-Rarely
  - 0 Never
- 13. The teachers identify your strengths and encourage you with providing right level of challenges.
  - 4 Fully
  - 3 Reasonably
  - 2 Partially
  - 1 Slightly
  - 0- Unable to
- 14. Teachers are able to identify your weaknesses and help you to overcome them.
  - 4 Every time
  - 3 Usually
  - 2 Occasionally/Sometimes
  - 1 Rarely
  - 0 Never

- 15. The institution makes effort to engage students in the monitoring, review and continuous quality improvement of the teaching learning process.
  - 4 Strongly agree
  - 3 Agree
  - 2 Neutral
  - 1 Disagree
  - 0 Strongly disagree
- 16. The institute/ teachers use student centric methods, such as experiential learning, participative learning and problem solving methodologies for enhancing learning experiences.

CAS STAN PROPERTY.

- 4 To a great extent
- 3-Moderate
- 2 Some what
- 1 Very little
- 0 Not at all
- 17. Teachers encourage you to participate in extracurricular activities.
  - 4-Strongly agree
  - 3 Agree
  - 2 Neutral
  - 1 Disagree
  - 0 Strongly disagree
- 18. Efforts are made by the institute/ teachers to inculcate soft skills, life skills and employability skills to make you ready for the world of work.
  - 4 To a great extent
  - 3 Moderate
  - 2 Some what
  - 1 Very little
  - 0 Not at all
- What percentage of teachers use ICT tools such as LCD projector, Multimedia, etc. while teaching.
  - 4 Above 90%
  - 3 70 89%
  - 2-50-69%
  - 1 30 49%
  - 0 Below 29%

25

- 20. The overall quality of teaching-learning process in your institute is very good.
  - 4 -Strongly agree
  - 3 Agree
  - 2 Neutral
  - 1 Disagree
  - 0 Strongly disagree
  - 21. Give three observation / suggestions to improve the overall teaching learning experience in your institution.
    - a) industrial vist for better under standing.
    - b) better examples
    - c) Disital class for better understanding

#### **Guidelines for Students**

NAAC (National Assessment and accreditation council) is conducting a Student Satisfaction Survey regarding Teaching – Learning and Evaluation, which will help to upgrade the quality in higher education. A student will have to respond to all the questions given in the following format with her/his sincere effort and thought. Her/his identity will not be revealed.

A) Please confirm this is the first and only time you answer this survey.  a) Yes  b) No  B) Age: 22  C) College Name: Vijaya Institute of Pharmaceutical For Women  D) Gender: a) Female  b) Male  c) Transgender	sciences
E) What degree program are you pursuing now?  a) Bachelor's	
F) What subject area are you currently pursuing?  a) Arts	

- All questions should be compulsorily attempted.
- Each question has five responses, choose the most appropriate one.
- The response to the qualitative question no. 21 is student's opportunity to give suggestions or improvements; she/he can also mention weaknesses of the institute here. (Kindly restrict your response to teaching learning process only)

## Student Satisfaction Survey on Teaching Learning Process

Following are questions for online student satisfaction survey regarding teaching learning process.

1. I	How much	of the syllabus	was covered	in th	e class?
------	----------	-----------------	-------------	-------	----------

A-85 to 100%

3 - 70 to 84%

2-55 to 69%

1-30 to 54%

0-Below 30%

### 2. How well did the teachers prepare for the classes?

4 - Thoroughly

2 - Satisfactorily

2 - Poorly

1 - Indifferently

0 - Won't teach at all

### 3. How well were the teachers able to communicate?

4 - Always effective

3-Sometimes effective

2 - Just satisfactorily

1- Generally ineffective

0- Very poor communication

## 4. The teacher's approach to teaching can best be described as

4- Excellent

3- Very good

2-Good

1 – Fair

0-Poor

- 5. Fairness of the internal evaluation process by the teachers.
  - 4 Always fair
  - 3 Usually fair
  - 2 Sometimes unfair
  - 1 Usually unfair
  - 0- Unfair
- 6. Was your performance in assignments discussed with you?
  - 4 Every time
  - 3-Usually
  - 2 Occasionally/Sometimes
  - 1 Rarely
  - 0-Never
- 7. The institute takes active interest in promoting internship, student exchange, field visit opportunities for students.
  - 4 Regularly
  - 3 Often
  - 12-Sometimes
  - 1 Rarely
  - 0-Never
- 8. The teaching and mentoring process in your institution facilitates you in cognitive, social and emotional growth.
  - 4 Significantly
  - 3 Very well
  - 2-Moderately
  - 1 Marginally
  - 0- Not at all
- 9. The institution provides multiple opportunities to learn and grow.
  - 4 Strongly agree
  - 3 Agree
  - 2 Neutral
  - 1 Disagree
  - 0- Strongly disagree

- 10. Teachers inform you about your expected competencies, course outcomes and programme outcomes.
  - 4 Every time
  - 3-Usually
  - 2- Occasionally/Sometimes
  - 1 Rarely
  - 0-Never
- 11. Your mentor does a necessary follow-up with an assigned task to you.
  - 4 Every time
  - 3 Usually
  - 2 Occasionally/Sometimes
  - 1 Rarely
  - 0 I don't have a mentor
- 12. The teachers illustrate the concepts through examples and applications.
  - ✓- Every time
  - 3 Usually
  - 2 Occasionally/Sometimes
  - 1-Rarely
  - 0 Never
- 13. The teachers identify your strengths and encourage you with providing right level of challenges.
  - 4 Fully
  - 3 Reasonably
  - 2 Partially
    - 1 Slightly
  - 0- Unable to
- 14. Teachers are able to identify your weaknesses and help you to overcome them.
  - 4 Every time
  - 3 Usually
  - 2 Occasionally/Sometimes
  - 1 Rarely
  - 0 Never

- 15. The institution makes effort to engage students in the monitoring, review and continuous quality improvement of the teaching learning process.
  - 4 Strongly agree
  - 3 Agree
  - V- Neutral
    - 1 Disagree
  - 0 Strongly disagree
- 16. The institute/ teachers use student centric methods, such as experiential learning, participative learning and problem solving methodologies for enhancing learning experiences.
  - 4 To a great extent
  - 3 Moderate
  - 2 Some what
    - 1 Very little
  - 0 Not at all
- 17. Teachers encourage you to participate in extracurricular activities.
  - 4 Strongly agree
  - 3 Agree
  - 2-Neutral
  - 1 Disagree
  - 0 Strongly disagree
- 18. Efforts are made by the institute/ teachers to inculcate soft skills, life skills and employability skills to make you ready for the world of work.
  - 4 To a great extent
  - √2 Moderate
    - 2 Some what
  - 1 Very little
  - 0 Not at all
- What percentage of teachers use ICT tools such as LCD projector, Multimedia, etc. while teaching.
  - 4 Above 90%
  - 3-70-89%
  - 2-50-69%
  - 1 30 49%
  - 0 Below 29%

- 20. The overall quality of teaching-learning process in your institute is very good.
  - 4 -Strongly agree
  - Agree
    - 2 Neutral
    - 1 Disagree
    - 0 Strongly disagree
  - 21. Give three observation / suggestions to improve the overall teaching learning experience in your institution.
    - a) Experienced faculty.
    - o) Industrial visits for better understanding about Industries.
      o) Better examples 2 Digital classes for better understanding.

#### **Guidelines for Students**

NAAC (National Assessment and accreditation council) is conducting a Student Satisfaction Survey regarding Teaching – Learning and Evaluation, which will help to upgrade the quality in higher education. A student will have to respond to all the questions given in the following format with her/his sincere effort and thought. Her/his identity will not be revealed.

A) Please confirm this is the first and only time y  a) Yes  b) No	you answer this survey.	
B) Age: 30 C) College Name: VIP	νW	
D) Gender: a) Female 🗹 b) Male 🗆	c) Transgender	
E) What degree program are you pursuing now?  a) Bachelor's	c) MPhil	0
F) What subject area are you currently pursuing?  a) Arts	c) Science	

- · All questions should be compulsorily attempted.
- Each question has five responses, choose the most appropriate one.
- The response to the qualitative question no. 21 is student's opportunity to give suggestions or improvements; she/he can also mention weaknesses of the institute here. (Kindly restrict your response to teaching learning process only)

## Student Satisfaction Survey on Teaching Learning Process

Following are questions for online student satisfaction survey regarding teaching learning process.

1.	How	much	of the	syllabus	was	covered	in th	e clas	s?
----	-----	------	--------	----------	-----	---------	-------	--------	----

4-85 to 100%

3 - 70 to 84%

2-55 to 69%

1-30 to 54%

0 -Below 30%

### 2. How well did the teachers prepare for the classes?

4-Thoroughly

3 - Satisfactorily

2 - Poorly

1 - Indifferently

0 - Won't teach at all

#### 3. How well were the teachers able to communicate?

4-Always effective

3 - Sometimes effective

2 - Just satisfactorily

1-Generally ineffective

0- Very poor communication

#### 4. The teacher's approach to teaching can best be described as

4- Excellent

3 - Very good

2 - Good

1 - Fair

0-Poor

- 5. Fairness of the internal evaluation process by the teachers.
  A Always fair
  3 Usually fair
  2 Sometimes unfair
  1 Usually unfair
  0 Unfair
  6. Was your performance in assignments discussed with you?
  A Every time
- 6. Was your performance in assignments discussed with you

  A Every time

  3 Usually

  2 Occasionally/Sometimes

  1 Rarely

  0 Never
- 7. The institute takes active interest in promoting internship, student exchange, field visit opportunities for students.

   Regularly
   Often
  - 2 Sometimes 1 – Rarely 0– Never
- 8. The teaching and mentoring process in your institution facilitates you in cognitive, social and emotional growth.
  - A Significantly 3 – Very well
  - 2 Moderately
  - 1 Marginally
  - 0-Not at all
- 9. The institution provides multiple opportunities to learn and grow.
  - → Strongly agree
  - 3 Agree
  - 2 Neutral
  - 1 Disagree
  - 0-Strongly disagree

- 10. Teachers inform you about your expected competencies, course outcomes and programme outcomes.

  4 Every time

  3 Usually

  2 Occasionally/Sometimes

  1 Rarely
- 11. Your mentor does a necessary follow-up with an assigned task to you.

4 - Every time

3 - Usually

0-Never

2 - Occasionally/Sometimes

1 - Rarely

0 - I don't have a mentor

12. The teachers illustrate the concepts through examples and applications.

4 - Every time

3 - Usually

2 - Occasionally/Sometimes

1-Rarely

0 - Never

13. The teachers identify your strengths and encourage you with providing right level of challenges.

4 - Fully

3 - Reasonably

2 - Partially

1 - Slightly

0- Unable to

14. Teachers are able to identify your weaknesses and help you to overcome them.

. 4 - Every time

3 - Usually

2 - Occasionally/Sometimes

1 - Rarely

0 - Never

- 15. The institution makes effort to engage students in the monitoring, review and continuous quality improvement of the teaching learning process.
  - 4 Strongly agree
    - 3 Agree
    - 2 Neutral
    - 1 Disagree
  - 0 Strongly disagree
- 16. The institute/ teachers use student centric methods, such as experiential learning, participative learning and problem solving methodologies for enhancing learning experiences.
  - A-To a great extent
  - 3 Moderate
  - 2 Some what
  - 1 Very little
  - 0 Not at all
- 17. Teachers encourage you to participate in extracurricular activities.
  - 4 Strongly agree
    - 3 Agree
    - 2 Neutral
    - 1 Disagree
    - 0 Strongly disagree
- 18. Efforts are made by the institute/ teachers to inculcate soft skills, life skills and employability skills to make you ready for the world of work.
  - 4 To a great extent
    - 3 Moderate
    - 2 Some what
    - 1 Very little
    - 0 Not at all
- What percentage of teachers use ICT tools such as LCD projector, Multimedia, etc. while teaching.
  - 4 Above 90%
  - 3-70-89%
  - 2 50 69%
  - 1 30 49%
  - 0 Below 29%

- 20. The overall quality of teaching-learning process in your institute is very good.
  - 4-Strongly agree
    - 3 Agree
    - 2 Neutral
    - 1 Disagree
    - 0 Strongly disagree
  - 21. Give three observation / suggestions to improve the overall teaching learning experience in your institution.

    - a) Couteen
      b) Compus Drive
      c) Endustrial Uisit

#### **Guidelines for Students**

NAAC (National Assessment and accreditation council) is conducting a Student Satisfaction Survey regarding Teaching – Learning and Evaluation, which will help to upgrade the quality in higher education. A student will have to respond to all the questions given in the following format with her/his sincere effort and thought. Her/his identity will not be revealed.

A) Please confirm this is the first and only time you answer this survey.  a) Yes  b) No	1 scien
a) Yes b) No  B) Age: 20 yrs C) College Name: Orjaya institute of pharmaceutica  Ces for a  D) Gender: a) Female b) Male c) Transgender	Doner
D) Gender: a) Female (b) Male (c) Transgender	
E) What degree program are you pursuing now?  a) Bachelor's	
F) What subject area are you currently pursuing?  a) Arts	

- All questions should be compulsorily attempted.
- Each question has five responses, choose the most appropriate one.
- The response to the qualitative question no. 21 is student's opportunity to give suggestions or improvements; she/he can also mention weaknesses of the institute here. (Kindly restrict your response to teaching learning process only)

## Student Satisfaction Survey on Teaching Learning Process

Following are questions for online student satisfaction survey regarding teaching learning process.

1. How much of the syllabus was covered in the class?

4-85 to 100%

3 - 70 to 84%

2-55 to 69%

1-30 to 54%

0 -Below 30%

2. How well did the teachers prepare for the classes?

4 - Thoroughly

3 - Satisfactorily

2 - Poorly

1 - Indifferently

0 - Won't teach at all

3. How well were the teachers able to communicate?

4 - Always effective

3 - Sometimes effective

2 - Just satisfactorily

1- Generally ineffective

0- Very poor communication

4. The teacher's approach to teaching can best be described as

4- Excellent

3-Very good

2 - Good

1 - Fair

0- Poor

- 5. Fairness of the internal evaluation process by the teachers.
  - 4- Always fair
    - 3 Usually fair
  - 2 Sometimes unfair
  - 1 Usually unfair
  - 0- Unfair
- 6. Was your performance in assignments discussed with you?
  - 4 Every time
  - 3 Usually
  - 2 Occasionally/Sometimes
  - 1 Rarely
  - 0-Never
- 7. The institute takes active interest in promoting internship, student exchange, field visit opportunities for students.
  - 4 Regularly
  - 3-Often
  - 2 Sometimes
  - 1 Rarely
  - 0- Never
- 8. The teaching and mentoring process in your institution facilitates you in cognitive, social and emotional growth.
  - 4 Significantly
  - 3 Very well
  - 2 Moderately
  - 1 Marginally
  - 0- Not at all
- 9. The institution provides multiple opportunities to learn and grow.
  - 4 Strongly agree
  - 3 Agree
  - 2 Neutral
  - 1 Disagree
  - 0- Strongly disagree

- Teachers inform you about your expected competencies, course outcomes and programme outcomes.
  - 4 Every time
  - 3 Usually
  - 2- Occasionally/Sometimes
  - 1 Rarely
  - 0-Never
- 11. Your mentor does a necessary follow-up with an assigned task to you.
  - 4 Every time
  - 3 Usually
  - 2 Occasionally/Sometimes
  - 1 Rarely
  - 0 I don't have a mentor
- 12. The teachers illustrate the concepts through examples and applications.
  - A-Every time
  - 3 Usually
  - 2 Occasionally/Sometimes
  - 1- Rarely
  - 0-Never
- 13. The teachers identify your strengths and encourage you with providing right level of challenges.
  - 4 Fully
  - 3-Reasonably
  - 2 Partially
  - 1 Slightly
  - 0- Unable to
- 14. Teachers are able to identify your weaknesses and help you to overcome them.
  - 4-Every time
  - 3 Usually
  - 2 Occasionally/Sometimes
  - 1 Rarely
  - 0 Never

- 15. The institution makes effort to engage students in the monitoring, review and continuous quality improvement of the teaching learning process.
  - . 4 Strongly agree
  - 3-Agree
    - 2 Neutral
    - 1 Disagree
    - 0 Strongly disagree
- 16. The institute/ teachers use student centric methods, such as experiential learning, participative learning and problem solving methodologies for enhancing learning experiences.
  - 4 To a great extent
  - 3-Moderate
  - 2 Some what
  - 1 Very little
  - 0 Not at all
- 17. Teachers encourage you to participate in extracurricular activities.
  - 4 Strongly agree
  - 3 Agree
    - 2 Neutral
    - 1 Disagree
    - 0 Strongly disagree
- 18. Efforts are made by the institute/ teachers to inculcate soft skills, life skills and employability skills to make you ready for the world of work.
  - 4 To a great extent
  - 3 Moderate
  - 2 Some what
  - 1 Very little
  - 0 Not at all
- 19. What percentage of teachers use ICT tools such as LCD projector, Multimedia, etc. while teaching.
  - 4- Above 90%
  - 3 70 89%
  - 2 50 69%
  - 1 30 49%
  - 0 Below 29%

- 20. The overall quality of teaching-learning process in your institute is very good.
  - 4 -Strongly agree

3-Agree

- 2 Neutral
- 1 Disagree
- 0 Strongly disagree
- 21. Give three observation / suggestions to improve the overall teaching learning experience in your institution.

a) Experienced: Staff
b) Communication shills.

c)

#### **Guidelines for Students**

NAAC (National Assessment and accreditation council) is conducting a Student Satisfaction Survey regarding Teaching – Learning and Evaluation, which will help to upgrade the quality in higher education. A student will have to respond to all the questions given in the following format with her/his sincere effort and thought. Her/his identity will not be revealed.

A) Please confirm this is the first and only time you answ a) Yes  b) No		
B) Age: 21 C) College Name: Vijaya II  D) Gender: a) Female ( b) Male ( c) Tr	nstitule of Alarmaceutica	al Sciences for
D) Gender: a) Female (b) Male (c) Tr	ransgender	women
E) What degree program are you pursuing now?  a) Bachelor's  b) Master's  d) Doctorate  e) Other ( )	c) MPhil	
F) What subject area are you currently pursuing?  a) Arts	c) Science	

- All questions should be compulsorily attempted.
- Each question has five responses, choose the most appropriate one.
- The response to the qualitative question no. 21 is student's opportunity to give suggestions or improvements; she/he can also mention weaknesses of the institute here. (Kindly restrict your response to teaching learning process only)

### Student Satisfaction Survey on Teaching Learning Process

- 1. How much of the syllabus was covered in the class?
  - 4 85 to 100%
  - 3-70 to 84%
    - 2-55 to 69%
    - 1-30 to 54%
    - 0 -Below 30%
- 2. How well did the teachers prepare for the classes?
  - 4 -Thoroughly
  - 3 Satisfactorily
  - 2-Poorly
  - 1 Indifferently
  - 0 Won't teach at all
- 3. How well were the teachers able to communicate?
  - 4 Always effective
  - 3 Sometimes effective
  - 2 Just satisfactorily
  - 1- Generally ineffective
  - 0- Very poor communication
- 4. The teacher's approach to teaching can best be described as
  - 4- Excellent
  - 3 Yery good
  - 2-Good
  - 1 Fair
  - 0-Poor

- 5. Fairness of the internal evaluation process by the teachers.
  - 4 Always fair
  - 3-Usually fair
  - 2 Sometimes unfair
  - 1 Usually unfair
  - 0- Unfair
- 6. Was your performance in assignments discussed with you?
  - 4 Every time
  - 3 Usually
  - 2-Occasionally/Sometimes
  - 1 Rarely
  - 0-Never
- 7. The institute takes active interest in promoting internship, student exchange, field visit opportunities for students.
  - 4 Regularly
  - 3 Often
  - 2-Sometimes
  - 1 Rarely
  - 0- Never
- 8. The teaching and mentoring process in your institution facilitates you in cognitive, social and emotional growth.
  - 4 Significantly
  - 3 Very well
  - 2 Moderately
  - ✓ Marginally
  - 0- Not at all
- 9. The institution provides multiple opportunities to learn and grow.
  - 4 Strongly agree
  - 3 Agree
  - 2 Neutral
  - 1 Disagree
  - 0- Strongly disagree

- 10. Teachers inform you about your expected competencies, course outcomes and programme outcomes.
  - 4 Every time
  - 3-Usually
  - 2- Occasionally/Sometimes
  - 1 Rarely
  - 0-Never
- 11. Your mentor does a necessary follow-up with an assigned task to you.
  - 4 Every time
  - 3 Usually
  - 2 Occasionally/Sometimes
  - 1—Rarely
  - 0 I don't have a mentor
- 12. The teachers illustrate the concepts through examples and applications.
  - 4-Every time
  - 3 Usually
  - 2 Occasionally/Sometimes
  - 1-Rarely
  - 0 Never
- 13. The teachers identify your strengths and encourage you with providing right level of challenges.
  - 4 Fully
  - 3-Reasonably
  - 2 Partially
  - 1 Slightly
  - 0- Unable to
- 14. Teachers are able to identify your weaknesses and help you to overcome them.
  - 4 Every time
  - 3 Usually
  - 2 Occasionally/Sometimes
  - 1 Rarely
  - 0 Never

- 15. The institution makes effort to engage students in the monitoring, review and continuous quality improvement of the teaching learning process.
  - 4 Strongly agree
  - 3 Agree
  - 2-Neutral
  - 1 Disagree
  - 0 Strongly disagree
- 16. The institute/ teachers use student centric methods, such as experiential learning, participative learning and problem solving methodologies for enhancing learning experiences.
  - 4 To a great extent
  - 3 Moderate
  - 2 Some what
  - 1 Very little
  - 0 Not at all
- 17. Teachers encourage you to participate in extracurricular activities.
  - 4 Strongly agree
  - 3 Agree
  - 2 Neutral
  - V-Disagree
  - 0 Strongly disagree
- 18. Efforts are made by the institute/ teachers to inculcate soft skills, life skills and employability skills to make you ready for the world of work.
  - 4-To a great extent
  - 3 Moderate
  - 2 Some what
  - 1 Very little
  - 0 Not at all
- What percentage of teachers use ICT tools such as LCD projector, Multimedia, etc. while teaching.
  - 4 Above 90%
  - 3-70-89%
  - 2 50 69%
  - 1 30 49%
  - 0 Below 29%

- 20. The overall quality of teaching-learning process in your institute is very good.
  - 4 -Strongly agree
  - 3 Agree
  - 2 Neutral
  - 1 Disagree
  - 0 Strongly disagree
  - 21. Give three observation / suggestions to improve the overall teaching learning experience in your institution.
    - a) Industrial training
      b) Lampus drive

    - c)

#### **Guidelines for Students**

NAAC (National Assessment and accreditation council) is conducting a Student Satisfaction Survey regarding Teaching – Learning and Evaluation, which will help to upgrade the quality in higher education. A student will have to respond to all the questions given in the following format with her/his sincere effort and thought. Her/his identity will not be revealed.

A) Please confirm this is the first and only time yo		and the first and the
a) Yes b) No	0 141	of Pharmaceutical
a) Yes b) No B) Age: 20 C) College Name:	ijaya Shitilule	ccioncer for ponien
D) Gender: a) Female b) Male	c) Transgender	
E) What degree program are you pursuing now?		
a) Bachelor's b) Master's	c) MPhil	
d) Doctorate	)	
F) What subject area are you currently pursuing?		
	c) Science	P
d) Professional e) Other: (	)	mas wan ere'l =0

- All questions should be compulsorily attempted.
- Each question has five responses, choose the most appropriate one.
- The response to the qualitative question no. 21 is student's opportunity to give suggestions or improvements; she/he can also mention weaknesses of the institute here. (Kindly restrict your response to teaching learning process only)

# Student Satisfaction Survey on Teaching Learning Process

- 1. How much of the syllabus was covered in the class?
  - 4-85 to 100%
    - 3 70 to 84%
    - 2-55 to 69%
    - 1-30 to 54%
    - 0 -Below 30%
- 2. How well did the teachers prepare for the classes?
  - 4 Thoroughly
  - 3-Satisfactorily
  - 2 Poorly
  - 1 Indifferently
  - 0 Won't teach at all
- 3. How well were the teachers able to communicate?
  - 4-Always effective
    - 3 Sometimes effective
    - 2 Just satisfactorily
    - 1- Generally ineffective
    - 0- Very poor communication
- 4. The teacher's approach to teaching can best be described as
  - 4- Excellent
  - 3 Very good
  - 2 Good
  - 1 Fair
  - 0-Poor

- 5. Fairness of the internal evaluation process by the teachers.
  - 4 Always fair
  - 3-Usually fair
  - 2 Sometimes unfair
  - 1 Usually unfair
  - 0- Unfair
- 6. Was your performance in assignments discussed with you?
  - 4 Every time
  - 3—Usually
  - 2 Occasionally/Sometimes
  - 1 Rarely
  - 0-Never
- 7. The institute takes active interest in promoting internship, student exchange, field visit opportunities for students.
  - 4-Regularly
    - 3 Often
  - 2 Sometimes
  - 1 Rarely
  - 0- Never
- 8. The teaching and mentoring process in your institution facilitates you in cognitive, social and emotional growth.
  - 4 Significantly
  - 3 Very well
    - 2 Moderately
    - 1 Marginally
    - 0-Not at all
- 9. The institution provides multiple opportunities to learn and grow.
  - 4 Strongly agree
  - 3 Agree
    - 2 Neutral
    - 1 Disagree
    - 0- Strongly disagree

- 10. Teachers inform you about your expected competencies, course outcomes and programme outcomes. 4 - Every time 3-Usually 2- Occasionally/Sometimes 1 - Rarely 0-Never
- 11. Your mentor does a necessary follow-up with an assigned task to you. 4 - Every time

  - 3 Usually
    - 2 Occasionally/Sometimes
    - 1 Rarely
    - 0 I don't have a mentor
- 12. The teachers illustrate the concepts through examples and applications.
  - 4 Every time
  - 3-Usually
  - 2 Occasionally/Sometimes
  - 1- Rarely
  - 0 Never
- 13. The teachers identify your strengths and encourage you with providing right level of challenges.
  - 4 Fully
  - 3—Reasonably
  - 2 Partially
  - 1 Slightly
  - 0- Unable to
- 14. Teachers are able to identify your weaknesses and help you to overcome them.
  - 4 Every time
  - 3 Usually
  - 2 Occasionally/Sometimes
  - 1 Rarely
  - 0 Never

- 15. The institution makes effort to engage students in the monitoring, review and continuous quality improvement of the teaching learning process.
  - 4 Strongly agree
  - 3 Agree
  - 2-Neutral
    - 1 Disagree
  - 0 Strongly disagree
- 16. The institute/ teachers use student centric methods, such as experiential learning, participative learning and problem solving methodologies for enhancing learning experiences.
  - 4 To a great extent
  - 3 Moderate
  - 2 Some what
  - 1 Very little
  - 0 Not at all
- 17. Teachers encourage you to participate in extracurricular activities.
  - 4 Strongly agree
  - 3-Agree
  - 2 Neutral
  - 1 Disagree
  - 0 Strongly disagree
- 18. Efforts are made by the institute/ teachers to inculcate soft skills, life skills and employability skills to make you ready for the world of work.
  - 4 To a great extent
  - 3- Moderate
    - 2 Some what
    - 1 Very little
    - 0 Not at all
- What percentage of teachers use ICT tools such as LCD projector, Multimedia, etc. while teaching.
  - 4 Above 90%
  - 3 70 89%
  - 2-50-69%
  - 1 30 49%
  - 0 Below 29%

- 20. The overall quality of teaching-learning process in your institute is very good.
  - 4 -Strongly agree
  - 3-Agree
    - 2 Neutral
    - 1 Disagree
    - 0 Strongly disagree
  - 21. Give three observation / suggestions to improve the overall teaching learning experience in your institution.

    - Job opportunitées Digital performance
    - c)

#### **Guidelines for Students**

NAAC (National Assessment and accreditation council) is conducting a Student Satisfaction Survey regarding Teaching – Learning and Evaluation, which will help to upgrade the quality in higher education. A student will have to respond to all the questions given in the following format with her/his sincere effort and thought. Her/his identity will not be revealed.

A) Please confirm this is the first and only time you answer this survey.  a) Yes  b) No	
a) Yes b) No D  B) Age: 20 C) College Name: Vijaya in stitute!	to momen.
D) Gender: a) Female (b) Male (c) Transgender	
E) What degree program are you pursuing now?  a) Bachelor's	
F) What subject area are you currently pursuing?  a) Arts	

- All questions should be compulsorily attempted.
- Each question has five responses, choose the most appropriate one.
- The response to the qualitative question no. 21 is student's opportunity to give suggestions or improvements; she/he can also mention weaknesses of the institute here. (Kindly restrict your response to teaching learning process only)

### Student Satisfaction Survey on Teaching Learning Process

- 1. How much of the syllabus was covered in the class?
  - 4 85 to 100%
  - 3-70 to 84%
  - 2 55 to 69%
  - 1-30 to 54%
  - 0 -Below 30%
- 2. How well did the teachers prepare for the classes?
  - 4 -Thoroughly
  - 3 Satisfactorily
  - 2 Poorly
  - 1 Indifferently
  - 0 Won't teach at all
- 3. How well were the teachers able to communicate?
  - 4 Always effective
  - 3 Sometimes effective
  - 2 Just satisfactorily
  - 1- Generally ineffective
  - 0- Very poor communication
- 4. The teacher's approach to teaching can best be described as
  - 4-Excellent
  - 3 Very good
  - 2 Good
  - 1 Fair
  - 0-Poor

- 5. Fairness of the internal evaluation process by the teachers.
  - 4 Always fair
  - 3 Usually fair
  - 2 Sometimes unfair
  - 1 Usually unfair
  - 0- Unfair
- 6. Was your performance in assignments discussed with you?
  - 4 Every time
  - 3 Usually
  - 2 Occasionally/Sometimes
  - 1 Rarely
  - 0-Never
- 7. The institute takes active interest in promoting internship, student exchange, field visit opportunities for students.
  - 4 Regularly
  - 3-Often
  - 2 Sometimes
  - 1 Rarely
  - 0-Never
- 8. The teaching and mentoring process in your institution facilitates you in cognitive, social and emotional growth.
  - 4 Significantly
  - 3-Very well
  - 2 Moderately
  - 1 Marginally
  - 0- Not at all
- 9. The institution provides multiple opportunities to learn and grow.
  - 4 Strongly agree
  - 3 Agree
  - 2 Neutral
  - 1 Disagree
  - 0- Strongly disagree

- 10. Teachers inform you about your expected competencies, course outcomes and programme outcomes.

  4 Every time
  3 Usually
  2 Occasionally/Sometimes
  1 Rarely
- 11. Your mentor does a necessary follow-up with an assigned task to you.
  - 4 Every time
  - 3 Usually

0-Never

- 2 Occasionally/Sometimes
- 1 Rarely
- 0 I don't have a mentor
- 12. The teachers illustrate the concepts through examples and applications.
  - 4 Every time
  - 3 Usually
  - 2 Occasionally/Sometimes
  - 1-Rarely
  - 0 Never
- 13. The teachers identify your strengths and encourage you with providing right level of challenges.
  - 4 Fully
  - 3-Reasonably
  - 2 Partially
  - 1 Slightly
  - 0- Unable to
- 14. Teachers are able to identify your weaknesses and help you to overcome them.
  - 4 Every time
  - 3 Usually
  - 2 Occasionally/Sometimes
  - 1 Rarely
  - 0 Never

- 15. The institution makes effort to engage students in the monitoring, review and continuous quality improvement of the teaching learning process.
  - 4 Strongly agree
  - 3-Agree
  - 2 Neutral
  - 1 Disagree
  - 0 Strongly disagree
- 16. The institute/ teachers use student centric methods, such as experiential learning, participative learning and problem solving methodologies for enhancing learning experiences.
  - 4 To a great extent
  - 3 Moderate
  - 2 Some what
  - 1 Very little
  - 0 Not at all
- 17. Teachers encourage you to participate in extracurricular activities.
  - 4 Strongly agree
  - 3-Agree
  - 2 Neutral
  - 1 Disagree
  - 0 Strongly disagree
- 18. Efforts are made by the institute/ teachers to inculcate soft skills, life skills and employability skills to make you ready for the world of work.
  - 4 To a great extent
  - 3 Moderate
  - 2 Some what
  - 1 Very little
  - 0 Not at all
- What percentage of teachers use ICT tools such as LCD projector, Multimedia, etc. while teaching.
  - 4 Above 90%
  - 3-70-89%
  - 2 50 69%
  - 1 30 49%
  - 0 Below 29%

20. The overall quality of teaching-learning process	s in your institute is very good.
4 –Strongly agree	
3-Agree	
2 – Neutral	
1 - Disagree	

- 21. Give three observation / suggestions to improve the overall teaching learning experience in your institution.
  - a) Industrial visiting

0 - Strongly disagree

- b)
- c)

#### **Guidelines for Students**

NAAC (National Assessment and accreditation council) is conducting a Student Satisfaction Survey regarding Teaching – Learning and Evaluation, which will help to upgrade the quality in higher education. A student will have to respond to all the questions given in the following format with her/his sincere effort and thought. Her/his identity will not be revealed.

A) Please confirm this is the first and only time you answer this survey.  a) Yes  b) No	
B) Age: 21 C) College Name: Vigaya Enstitute of Pharma Centreal	20000
B) Age: 21 C) College Name: VGaya Enstitute of Pharma Centreal  D) Gender: a) Female (b) Male (c) Transgender (d)	Domen
E) What degree program are you pursuing now?  a) Bachelor's	
F) What subject area are you currently pursuing?  a) Arts	

- · All questions should be compulsorily attempted.
- Each question has five responses, choose the most appropriate one.
- The response to the qualitative question no. 21 is student's opportunity to give suggestions or improvements; she/he can also mention weaknesses of the institute here. (Kindly restrict your response to teaching learning process only)

# Student Satisfaction Survey on Teaching Learning Process

Following are questions for online student satisfaction survey regarding teaching learning process.

1.	How much	of the syllabus	was	covered	in	the	class?
----	----------	-----------------	-----	---------	----	-----	--------

4-85 to 100%

3 - 70 to 84%

2-55 to 69%

1-30 to 54%

0 -Below 30%

# 2. How well did the teachers prepare for the classes?

4-Thoroughly

3 - Satisfactorily

2 - Poorly

1 - Indifferently

0 - Won't teach at all

# 3. How well were the teachers able to communicate?

4-Always effective

3 - Sometimes effective

2 - Just satisfactorily

1- Generally ineffective

0- Very poor communication

# 4. The teacher's approach to teaching can best be described as

4- Excellent

3 - Very good

2 - Good

1 - Fair

0-Poor

5.	Fairness of the internal evaluation process by the teachers	
	A – Always fair	
	3 – Usually fair	
	2 – Sometimes unfair	
	1 – Usually unfair	
	0– Unfair	
		1
6.	Was your performance in assignments discussed with you	
	4 – Every time	
	3 – Usually	
	2 – Occasionally/Sometimes	
	1 – Rarely	
	0– Never	
7.	The institute takes active interest in promoting intern	ident exchange, field visit
	opportunities for students.	
	4 – Regularly	
	3 – Often	
	2 – Sometimes	
	1 – Rarely	
	0– Never	
8.	The teaching and mentoring process in your institution for	you in cognitive, social and
	emotional growth.	
	4 – Significantly	
	3 – Very well	
	2 – Moderately	
	1 – Marginally	
	0– Not at all	
		13
9.	The institution provides multiple opportunities to learn an	
	4 – Strongly agree	
	3 – Agree	

2 – Neutral

1 – Disagree 0– Strongly disagree

- 10. Teachers inform you about your expected competencies, course outcomes and programme outcomes.

  4 Every time
  3 Usually
  2- Occasionally/Sometimes
  1 Rarely
- 11. Your mentor does a necessary follow-up with an assigned task to you.

  2 Every time
  3 Usually
  - 2 Occasionally/Sometimes 1 – Rarely
  - 0 I don't have a mentor
- 12. The teachers illustrate the concepts through examples and applications.
  - 4 Every time

0- Never

- 3 Usually 2 – Occasionally/Sometimes
- 1- Rarely
- 0 Never
- 13. The teachers identify your strengths and encourage you with providing right level of challenges.
  - A-Fully
    - 3 Reasonably
    - 2 Partially
    - 1 Slightly
    - 0- Unable to
- 14. Teachers are able to identify your weaknesses and help you to overcome them.
  - 4 Every time
    - 3 Usually
    - 2 Occasionally/Sometimes
    - 1 Rarely
    - 0 Never

- 15. The institution makes effort to engage students in the monitoring, review and continuous quality improvement of the teaching learning process.
  - 4 Strongly agree
    - 3 Agree
    - 2 Neutral
    - 1 Disagree
  - 0 Strongly disagree
- 16. The institute/ teachers use student centric methods, such as experiential learning, participative learning and problem solving methodologies for enhancing learning experiences.
  - 4 To a great extent
    - 3 Moderate
    - 2 Some what
    - 1 Very little
    - 0 Not at all
- 17. Teachers encourage you to participate in extracurricular activities.
  - A Strongly agree
  - 3 Agree
  - 2 Neutral
  - 1 Disagree
  - 0 Strongly disagree
- 18. Efforts are made by the institute/ teachers to inculcate soft skills, life skills and employability skills to make you ready for the world of work.
  - A-To a great extent
  - 3 Moderate
  - 2 Some what
  - 1 Very little
  - 0 Not at all
- 19. What percentage of teachers use ICT tools such as LCD projector, Multimedia, etc. while teaching.
  - 4 Above 90%
    - 3 70 89%
    - 2 50 69%
    - 1 30 49%
  - 0 Below 29%

**X3** 

20. The overall quality of teaching-learning process in your institute is very good.

A-Strongly agree

- 3 Agree
- 2 Neutral
- 1 Disagree
- 0 Strongly disagree
- 21. Give three observation / suggestions to improve the overall teaching learning experience in your institution.

a) want good faculty.

b) Job Offortenoties

c) Andustrial virt

#### **Guidelines for Students**

NAAC (National Assessment and accreditation council) is conducting a Student Satisfaction Survey regarding Teaching – Learning and Evaluation, which will help to upgrade the quality in higher education. A student will have to respond to all the questions given in the following format with her/his sincere effort and thought. Her/his identity will not be revealed.

A) Please confirm this is	the first and only t	ime you a	inswer this survey.	
a) Yes	b) No			
B) Age: 21 C)	/		N	
D) Gender: a) Female	☑ b) Male		c) Transgender	
E) What degree program	are you pursuing i	now?	-> MDL II	
	b) Master's		c) MPhil	
d) Doctorate	e) Other (	)		
F) What subject area are				/
a) Arts	b) Commerce		c) Science	
d) Professional	e) Oth	ner: (	)	

- All questions should be compulsorily attempted.
- Each question has five responses, choose the most appropriate one.
- The response to the qualitative question no. 21 is student's opportunity to give suggestions or improvements; she/he can also mention weaknesses of the institute here. (Kindly restrict your response to teaching learning process only)

# Student Satisfaction Survey on Teaching Learning Process

Following are questions for online student satisfaction survey regarding teaching learning process.

1.	How	much	of the	syllabus	was	covered	in	the	class	?
----	-----	------	--------	----------	-----	---------	----	-----	-------	---

4 - 85 to 100%

3 - 70 to 84%

2-55 to 69%

1-30 to 54%

0 -Below 30%

# 2. How well did the teachers prepare for the classes?

4-Thoroughly

√3 - Satisfactorily

2 - Poorly

1 - Indifferently

0 - Won't teach at all

# 3. How well were the teachers able to communicate?

4 - Always effective

3 – Sometimes effective

2 - Just satisfactorily

1-Generally ineffective

0- Very poor communication

# 4. The teacher's approach to teaching can best be described as

4- Excellent

3 - Very good

2-Good

1 - Fair

0-Poor

- 5. Fairness of the internal evaluation process by the teachers.
  - 4 Always fair
  - · 3 Usually fair
  - 2 Sometimes unfair
  - 1 Usually unfair
  - 0- Unfair
- 6. Was your performance in assignments discussed with you?
  - 4 Every time
    - 3 Usually
    - 2 Occasionally/Sometimes
    - 1 Rarely
    - 0-Never
- 7. The institute takes active interest in promoting internship, student exchange, field visit opportunities for students.
  - 4 Regularly
  - 3 Often
    - 2 Sometimes
    - 1 Rarely
    - 0-Never
- 8. The teaching and mentoring process in your institution facilitates you in cognitive, social and emotional growth.
  - ✓ 4 Significantly
    - 3 Very well
    - 2 Moderately
    - 1 Marginally
    - 0- Not at all
- 9. The institution provides multiple opportunities to learn and grow.
  - 4 Strongly agree
  - √3 Agree
    - 2 Neutral
    - 1 Disagree
    - 0- Strongly disagree

- 10. Teachers inform you about your expected competencies, course outcomes and programme outcomes. 4 - Every time 3 - Usually 2-Occasionally/Sometimes 1 - Rarely 0-Never 11. Your mentor does a necessary follow-up with an assigned task to you. 4 - Every time √3 - Usually 2 - Occasionally/Sometimes 1 - Rarely 0-I don't have a mentor 12. The teachers illustrate the concepts through examples and applications. 4 - Every time 3 - Usually 2 - Occasionally/Sometimes 1-Rarely 0 - Never 13. The teachers identify your strengths and encourage you with providing right level of challenges, 14 - Fully 3 - Reasonably 2 - Partially 1 - Slightly 0- Unable to 14. Teachers are able to identify your weaknesses and help you to overcome them.
  - √4 Every time
    - 3 Usually
    - 2 Occasionally/Sometimes
    - 1 Rarely
    - 0 Never

- 15. The institution makes effort to engage students in the monitoring, review and continuous quality improvement of the teaching learning process.
  - 4 Strongly agree
    - 3 Agree
    - 2 Neutral
    - 1 Disagree
    - 0 Strongly disagree
- 16. The institute/ teachers use student centric methods, such as experiential learning, participative learning and problem solving methodologies for enhancing learning experiences.
  - 4 To a great extent
    - 3 Moderate
    - 2 Some what
    - 1 Very little
    - 0 Not at all
- 17. Teachers encourage you to participate in extracurricular activities.
  - 4 Strongly agree
    - 3 Agree
    - 2 Neutral
  - 1 Disagree
  - 0 Strongly disagree
- 18. Efforts are made by the institute/ teachers to inculcate soft skills, life skills and employability skills to make you ready for the world of work.
  - √4 To a great extent
    - 3 Moderate
    - 2 Some what
    - 1 Very little
    - 0 Not at all
- 19. What percentage of teachers use ICT tools such as LCD projector, Multimedia, etc. while teaching.
  - 4/Above 90%
  - $\sqrt{3} 70 89\%$ 
    - 2 50 69%
    - 1 30 49%
    - 0 Below 29%

20. The overall quality of teaching-learning process in your institute is very good.

4-Strongly agree

- 3 Agree
- 2 Neutral
- 1 Disagree
- 0 Strongly disagree
- 21. Give three observation / suggestions to improve the overall teaching learning experience in your institution.

a) Experienced faculty
b) Industrial visits

c)

#### **Guidelines for Students**

NAAC (National Assessment and accreditation council) is conducting a Student Satisfaction Survey regarding Teaching – Learning and Evaluation, which will help to upgrade the quality in higher education. A student will have to respond to all the questions given in the following format with her/his sincere effort and thought. Her/his identity will not be revealed.

A) Please confirm this is the first and only time you answer this survey.  a) Yes  b) No	supplied the world, of
B) Age: 21 C) College Name: Vijaya institute of	Pharmaceutical science
D) Gender: a) Female b) Male c) Transgender	
E) What degree program are you pursuing now?  a) Bachelor's	
F) What subject area are you currently pursuing?  a) Arts	

- · All questions should be compulsorily attempted.
- Each question has five responses, choose the most appropriate one.
- The response to the qualitative question no. 21 is student's opportunity to give suggestions or improvements; she/he can also mention weaknesses of the institute here. (Kindly restrict your response to teaching learning process only)

# Student Satisfaction Survey on Teaching Learning Process

- 1. How much of the syllabus was covered in the class?
  - 4 85 to 100%
  - 3 70 to 84%
  - 2-55 to 69%
  - 1-30 to 54%
  - 0-Below 30%
- 2. How well did the teachers prepare for the classes?
  - 4 Thoroughly
  - 3 Satisfactorily
  - 2 Poorly
  - 1 Indifferently
  - 0 Won't teach at all
- 3. How well were the teachers able to communicate?
  - 4 Always effective
  - 3 Sometimes effective
  - 2 Just satisfactorily
  - 1- Generally ineffective
  - 9-Very poor communication
- 4. The teacher's approach to teaching can best be described as
  - 4- Excellent
  - 3 Very good
  - 2 Good
  - 1 Fair
  - 0-Poor

- 5. Fairness of the internal evaluation process by the teachers.
  - 4 Always fair
  - 3 Usually fair
  - 2 Sometimes unfair
  - 1 Usually unfair
  - 9-Unfair
- 6. Was your performance in assignments discussed with you?
  - 4 Every time
  - 3 Usually
  - 2 Occasionally/Sometimes
  - 1 Rarely
  - 0- Never
- 7. The institute takes active interest in promoting internship, student exchange, field visit opportunities for students.
  - 4 Regularly
  - 3 Often
  - 2 Sometimes
  - 1 Rarely
  - 0- Never
- 8. The teaching and mentoring process in your institution facilitates you in cognitive, social and emotional growth.
  - 4 Significantly
  - 3 Very well
  - 2 Moderately
  - 1 Marginally
  - 0-Not at all
- 9. The institution provides multiple opportunities to learn and grow.
  - 4 Strongly agree
  - 3 Agree
  - 2 Neutral
  - 1 Disagree
  - Strongly disagree

- 10. Teachers inform you about your expected competencies, course outcomes and programme outcomes.
  - 4 Every time
  - 3 Usually
  - 2-Occasionally/Sometimes
  - 1 Rarely
  - 0-Never
- 11. Your mentor does a necessary follow-up with an assigned task to you.
  - 4 Every time
  - 3 Usually
  - 2 Occasionally/Sometimes
  - 1 Rarely
  - 0-1 don't have a mentor
- 12. The teachers illustrate the concepts through examples and applications.
  - 4 Every time
  - 3 Usually
  - 2 Occasionally/Sometimes
  - 1-Rarely
  - 0-Never
- 13. The teachers identify your strengths and encourage you with providing right level of challenges.
  - 4 Fully
  - 3 Reasonably
  - 2 Partially
  - 1 Slightly
  - 0-Unable to
- 14. Teachers are able to identify your weaknesses and help you to overcome them.
  - 4 Every time
  - 3 Usually
  - 2 Occasionally/Sometimes
  - 1 Rarely
  - 0-Never

- 15. The institution makes effort to engage students in the monitoring, review and continuous quality improvement of the teaching learning process.
  - 4 Strongly agree
  - 3 Agree
  - 2 Neutral
  - 1 Disagree
  - 0-Strongly disagree
- 16. The institute/ teachers use student centric methods, such as experiential learning, participative learning and problem solving methodologies for enhancing learning experiences.
  - 4 To a great extent
  - 3 Moderate
  - 2 Some what
  - 1 Very little
  - 0-Not at all
- 17. Teachers encourage you to participate in extracurricular activities.
  - 4 Strongly agree
  - 3 Agree
  - 2 Neutral
  - 1 Disagree
  - 0 Strongly disagree
- 18. Efforts are made by the institute/ teachers to inculcate soft skills, life skills and employability skills to make you ready for the world of work.
  - 4 To a great extent
  - 3 Moderate
  - 2 Some what
  - 1 Very little
  - 0 Not at all
- 19. What percentage of teachers use ICT tools such as LCD projector, Multimedia, etc. while teaching.
  - 4 Above 90%
  - 3 70 89%
  - 2 50 69%
  - 1 30 49%
  - 9-Below 29%

第3

20. The overall quality of teaching-lea	rning process in your institute is very good.
4 –Strongly agree	
3 – Agree	
2 – Neutral	
1 – Disagree	
9 Strongly disagree	
9 50000,	
	u ti ti in consistence
21. Give three observation / sugges	stions to improve the overall teaching - learning experience
in your institution.	
a)	
testing to the state of the sta	
b)	
N. The surface of the Season Section	
c)	
Tologo (245) State in	

#### **Guidelines for Students**

NAAC (National Assessment and accreditation council) is conducting a Student Satisfaction Survey regarding Teaching – Learning and Evaluation, which will help to upgrade the quality in higher education. A student will have to respond to all the questions given in the following format with her/his sincere effort and thought. Her/his identity will not be revealed.

A) Please confirm this is the first and only time you answer this survey.  a) Yes  b) No  B) Age: 21  C) College Name: Uijaya institute	of pharmaceutical sciences fol women
D) Gender: a) Female (b) Male (c) Transgender	
E) What degree program are you pursuing now?  a) Bachelor's  b) Master's  c) MPhil  d) Doctorate  e) Other  )	
F) What subject area are you currently pursuing?  a) Arts	

- · All questions should be compulsorily attempted.
- Each question has five responses, choose the most appropriate one.
- The response to the qualitative question no. 21 is student's opportunity to give suggestions or improvements; she/he can also mention weaknesses of the institute here. (Kindly restrict your response to teaching learning process only)

### Student Satisfaction Survey on Teaching Learning Process

Following are questions for online student satisfaction survey regarding teaching learning process.

- 1. How much of the syllabus was covered in the class?
  - 4 85 to 100%
  - 3 70 to 84%
  - 2-55 to 69%
  - 1-30 to 54%
  - 0 -Below 30%
- 2. How well did the teachers prepare for the classes?
  - 4 -Thoroughly
  - 3 Satisfactorily
  - 2 Poorly
  - 1 Indifferently
  - 0 Won't teach at all
- 3. How well were the teachers able to communicate?
  - A Always effective
  - 3 Sometimes effective
  - 2 Just satisfactorily
  - 1- Generally ineffective
  - 0- Very poor communication
- 4. The teacher's approach to teaching can best be described as
  - 4-Excellent
  - 2 Very good
  - 2 Good
  - 1 Fair
  - 0-Poor

5.	Fairness of the internal evaluation process by the teachers.
	A – Always fair
	4 – Always fair 3 – Usually fair
	2 – Sometimes unfair
	1 – Usually unfair
	0– Unfair
6.	Was your performance in assignments discussed with you'
	4 – Every time
	3 - Usually
	2 Occasionally/Sometimes

- 7. The institute takes active interest in promoting internship, student exchange, field visit opportunities for students.
  - 4 Regularly

1 - Rarely 0- Never

- 3 Often
- Z Sometimes
  - 1 Rarely
- 0-Never
- 8. The teaching and mentoring process in your institution facilitates you in cognitive, social and emotional growth.
  - 4 Significantly

  - 3 Very well 2 Moderately
  - 1 Marginally
  - 0- Not at all
- 9. The institution provides multiple opportunities to learn and grow.
  - A Strongly agree
  - 3 Agree
  - 2 Neutral
  - 1 Disagree
  - 0- Strongly disagree

10. Teachers inform you about your expected com-	petencies course outcomes and programme
outcomes.	premiers, course outcomes and programme
4 Every time 3 – Usually	
2- Occasionally/Sometimes	
1 – Rarely	
0– Never	
11. Your mentor does a necessary follow-up with an	assigned task to you.
	and and dimminstration
4 - Every time 3 - Usually	
2 - Occasionally/Sometimes	
1 – Rarely	
0 - I don't have a mentor	
12. The teachers illustrate the concepts through exam	nles and applications
	pies and applications.
4 - Every time 3 - Usually	
2 – Occasionally/Sometimes	
1- Rarely	
0 – Never	
0 - Never	
13. The teachers identify your strengths and end challenges.	courage you with providing right level of
A - Fully	
2 Passanahly	

14. Teachers are able to identify your weaknesses and help you to overcome them.

4 – Every time

2 - Partially1 - Slightly0- Unable to

3 – Usually

2-Occasionally/Sometimes

1 - Rarely

0 - Never

15. The institution makes effort to engage students in the monitoring, review and continuous quality improvement of the teaching learning process.

- Strongly agree

- 3 Agree
- 2 Neutral
- 1 Disagree
- 0 Strongly disagree
- 16. The institute/ teachers use student centric methods, such as experiential learning, participative learning and problem solving methodologies for enhancing learning experiences.

4 - To a great extent

3 Moderate

2 - Some what

1 - Very little

0 - Not at all

17. Teachers encourage you to participate in extracurricular activities.

4 - Strongly agree

- 3 Agree
- 2 Neutral
- 1 Disagree
- 0 Strongly disagree
- 18. Efforts are made by the institute/ teachers to inculcate soft skills, life skills and employability skills to make you ready for the world of work.

4 - To a great extent

3 – Moderate 2 – Some what

1 - Very little

0 - Not at all

19. What percentage of teachers use ICT tools such as LCD projector, Multimedia, etc. while teaching.

4 - Above 90%

3-70-89%

2-50-69%

1 - 30 - 49%

0 - Below 29%

**#3** 

0 - Strongly disagree	
	emantic lighted in a
1. Give three observation / suggestions to impro	ve the overall teaching - learning experience
in your institution.	
III your morning	
a)	
a)	
	Operator - Co.
b)	
c)	
· Vining Company of A., Landag of P. (1995) in A. (1995)	
* Anthonysomerales in the enter white the electrical states and the electrical states are states are states and the electrical states are stat	
A Commission of the state of th	tone to a recommendation of the rest of the second to the
	Anna de Anna de La guerra de La describra de la guerra de la guerra de la dela guerra dela
* United Supervises to the state of the stat	Anne ha è nome celt seg appera por se entre est anne ha è nome celt seg appera por se entre est anne atomy e el e e secolo de l' se est anno e e e situit e e e e e l'e m moit - l'
A Committee of the comm	
	Annual to the property of the
	6 Johnston Consultration to state of the sta
A Committee of the state of the	6 deligional del Parsacio estados lo sunhos del gales agricos del modelo.
	gains and mention of the sector of the secto
	Separated Consumerations to such a significant specific and specific a

20. The overall quality of teaching-learning process in your institute is very good.

4—Strongly agree

3 – Agree

2 - Neutral

#### **Guidelines for Students**

NAAC (National Assessment and accreditation council) is conducting a Student Satisfaction Survey regarding Teaching – Learning and Evaluation, which will help to upgrade the quality in higher education. A student will have to respond to all the questions given in the following format with her/his sincere effort and thought. Her/his identity will not be revealed.

A) Please confirm this is the first and only time you answer this survey.  a) Yes  b) No  7 1:16 d place acception Sciences for
B) Age: 22 C) College Name: Visayo In title of phomaceutical Sciences for coonen
D) Gender: a) Female (b) Male (c) Transgender
E) What degree program are you pursuing now?  a) Bachelor's
F) What subject area are you currently pursuing?  a) Arts

- · All questions should be compulsorily attempted.
- Each question has five responses, choose the most appropriate one.
- The response to the qualitative question no. 21 is student's opportunity to give suggestions or improvements; she/he can also mention weaknesses of the institute here. (Kindly restrict your response to teaching learning process only)

# Student Satisfaction Survey on Teaching Learning Process

Following are questions for online student satisfaction survey regarding teaching learning process.

1.	How much	of the	syllabus	was	covered	in t	he	class?
----	----------	--------	----------	-----	---------	------	----	--------

4-85 to 100%

3 - 70 to 84%

2-55 to 69%

1-30 to 54%

0 -Below 30%

## 2. How well did the teachers prepare for the classes?

4-Thoroughly

3 - Satisfactorily

2 - Poorly

1 - Indifferently

0 - Won't teach at all

## 3. How well were the teachers able to communicate?

A-Always effective

3 - Sometimes effective

2 - Just satisfactorily

1- Generally ineffective

0- Very poor communication

# 4. The teacher's approach to teaching can best be described as

4- Excellent

3 - Very good

2 - Good

1 - Fair

0-Poor

- 5. Fairness of the internal evaluation process by the teachers.
  - 4 Always fair
    - 3 Usually fair
    - 2 Sometimes unfair
    - 1 Usually unfair
    - 0- Unfair
- 6. Was your performance in assignments discussed with you?
  - 4 Every time
  - 3 Usually
  - 2 Occasionally/Sometimes
  - 1 Rarely
  - 0-Never
- 7. The institute takes active interest in promoting internship, student exchange, field visit opportunities for students.
  - 4 Regularly
  - 3-Often
  - 2 Sometimes
  - 1 Rarely
  - 0- Never
- 8. The teaching and mentoring process in your institution facilitates you in cognitive, social and emotional growth.
  - 4 Significantly
  - 3 Very well
  - 2 Moderately
  - 1 Marginally
  - 0-Not at all
- 9. The institution provides multiple opportunities to learn and grow.
  - 4 Strongly agree
  - 3-Agree
  - 2 Neutral
  - 1 Disagree
  - 0- Strongly disagree

10. Teachers inform you about your expected com	petencies, course outcomes and programme
outcomes.	
4 - Every time	
3 – Usually	
2- Occasionally/Sometimes	
1 – Rarely	4
0– Never	
	*
11. Your mentor does a necessary follow-up with an	assigned task to you.
∜− Every time	
3 – Usually	
2 - Occasionally/Sometimes	
1 – Rarely	
0 I don't have a mentor	
7 400 1 100 100 100 100 100 100 100 100 1	
12. The teachers illustrate the concepts through exam	ples and applications.
4 – Every time	
3 – Usually	
2 – Occasionally/Sometimes	
1– Rarely	
0 – Never	
U TIOTEI	

- 4 Fully
- 3-Reasonably
- 2 Partially
- 1 Slightly
- 0- Unable to
- 14. Teachers are able to identify your weaknesses and help you to overcome them.
  - 4 Every time
  - 3 Usually
  - 2-Occasionally/Sometimes
  - 1 Rarely
  - 0 Never

- 15. The institution makes effort to engage students in the monitoring, review and continuous quality improvement of the teaching learning process.
  - A Strongly agree
  - 3 Agree
  - 2 Neutral
  - 1 Disagree
  - 0 Strongly disagree
- 16. The institute/ teachers use student centric methods, such as experiential learning, participative learning and problem solving methodologies for enhancing learning experiences.
  - 4 To a great extent
  - 3 Moderate
    - 2 Some what
    - 1 Very little
  - 0 Not at all
- 17. Teachers encourage you to participate in extracurricular activities.
  - 4 Strongly agree
  - 3-Agree
  - 2 Neutral
  - 1 Disagree
  - 0 Strongly disagree
- 18. Efforts are made by the institute/ teachers to inculcate soft skills, life skills and employability skills to make you ready for the world of work.
  - 4 To a great extent
  - 3 Moderate
  - 2 Some what
  - 1-Very little
  - 0 Not at all
- What percentage of teachers use ICT tools such as LCD projector, Multimedia, etc. while teaching.
  - 4 Above 90%
  - 3 70 89%
  - 2-50-69%
  - 1 30 49%
  - 0 Below 29%

20. The overall quality of teaching-learning process 4 –Strongly agree	
3 – Agree	
2 – Neutral	
1 – Disagree	
9 – Strongly disagree	
g - Strongly disagree	1
21. Give three observation / suggestions to impre	ove the overall teaching - learning experience
in your institution.	
in your monaton	
a)	
b)	
c)	

#### **Guidelines for Students**

NAAC (National Assessment and accreditation council) is conducting a Student Satisfaction Survey regarding Teaching – Learning and Evaluation, which will help to upgrade the quality in higher education. A student will have to respond to all the questions given in the following format with her/his sincere effort and thought. Her/his identity will not be revealed.

A) Please confirm this is the first and only time you answer this survey.  a) Yes  b) No
B) Age: 22 C) College Name: (hipya intitute of Pho maceutical science
D) Gender: a) Female (b) Male (c) Transgender
E) What degree program are you pursuing now?  a) Bachelor's  b) Master's  c) MPhil  d) Doctorate  e) Other (
F) What subject area are you currently pursuing?  a) Arts

- · All questions should be compulsorily attempted.
- Each question has five responses, choose the most appropriate one.
- The response to the qualitative question no. 21 is student's opportunity to give suggestions or improvements; she/he can also mention weaknesses of the institute here. (Kindly restrict your response to teaching learning process only)

## Student Satisfaction Survey on Teaching Learning Process

Following are questions for online student satisfaction survey regarding teaching learning process.

- 1. How much of the syllabus was covered in the class?
  - 4 85 to 100%
  - 3-70 to 84%
  - 2-55 to 69%
  - 1-30 to 54%
  - 0 -Below 30%
- 2. How well did the teachers prepare for the classes?
  - 4 Thoroughly
  - 3 Satisfactorily
  - 2 Poorly
  - 1 Indifferently
  - 0 Won't teach at all
- 3. How well were the teachers able to communicate?
  - 4 Always effective
  - 3 Sometimes effective
  - 2 Just satisfactorily
  - 1- Generally ineffective
  - 0- Very poor communication
- 4. The teacher's approach to teaching can best be described as
  - 4- Excellent
  - 3 Very good
  - 2-Good
    - 1 Fair
  - 0-Poor

- 5. Fairness of the internal evaluation process by the teachers.
  - 4 Always fair
  - 3-Usually fair
  - 2 Sometimes unfair
  - 1 Usually unfair
  - 0- Unfair
- 6. Was your performance in assignments discussed with you?
  - 4 Every time
  - 3 Usually
  - 2 Occasionally/Sometimes
  - 1 Rarely
  - 0-Never
- 7. The institute takes active interest in promoting internship, student exchange, field visit opportunities for students.
  - 4 Regularly
  - 3 Often
  - 2 Sometimes
  - 1 Rarely
  - 0-Never
- 8. The teaching and mentoring process in your institution facilitates you in cognitive, social and emotional growth.
  - 4 Significantly
  - 3- Very well
  - 2 Moderately
  - 1 Marginally
  - 0- Not at all
- 9. The institution provides multiple opportunities to learn and grow.
  - 4 Strongly agree
  - √ Agree
  - 2 Neutral
  - 1 Disagree
  - 0- Strongly disagree

- 10. Teachers inform you about your expected competencies, course outcomes and programme outcomes.
  - 4 Every time
  - 3 Usually
  - 2-Occasionally/Sometimes
    - 1 Rarely
    - 0-Never
- 11. Your mentor does a necessary follow-up with an assigned task to you.
  - 4 Every time
  - 3 Usually
  - 2 Occasionally/Sometimes
  - 1 Rarely
  - 0 I don't have a mentor
- 12. The teachers illustrate the concepts through examples and applications.
  - 4 Every time
  - 3 Usually
  - 2 Occasionally/Sometimes
  - 1-Rarely
  - 0 Never
- 13. The teachers identify your strengths and encourage you with providing right level of challenges.
  - 4 Fully
  - 3-Reasonably
  - 2 Partially
  - 1 Slightly
  - 0- Unable to
- 14. Teachers are able to identify your weaknesses and help you to overcome them.
  - 4 Every time
  - 3 Usually
  - 2 Occasionally/Sometimes
  - 1 Rarely
  - 0 Never

- 15. The institution makes effort to engage students in the monitoring, review and continuous quality improvement of the teaching learning process.
  - 4 Strongly agree
  - 3 Agree
  - 2-Neutral
  - 1 Disagree
  - 0 Strongly disagree
- 16. The institute/ teachers use student centric methods, such as experiential learning, participative learning and problem solving methodologies for enhancing learning experiences.
  - 4 To a great extent
  - 3 Moderate
  - 2-Some what
  - 1 Very little
  - 0 Not at all
- 17. Teachers encourage you to participate in extracurricular activities.
  - 4 Strongly agree
  - 3 Agree
  - 2 Neutral
    - 1 Disagree
    - 0 Strongly disagree
- 18. Efforts are made by the institute/ teachers to inculcate soft skills, life skills and employability skills to make you ready for the world of work.
  - 4 To a great extent
  - 3 Moderate
  - 2 Some what
  - 1 Very little
  - 0 Not at all
- What percentage of teachers use ICT tools such as LCD projector, Multimedia, etc. while teaching.
  - 4 Above 90%
  - 3 70 89%
  - 2-50-69%
    - 1 30 49%
    - 0 Below 29%

20. The overall quality of teaching-learning process in	your institute is very good.
4 –Strongly agree	
3 – Agree	
2-Neutral	
1 – Disagree	The second secon
0 - Strongly disagree	
	page of the state of the
21. Give three observation / suggestions to improv	e the overall teaching – learning experience
in your institution.	
a)	
	Allehant Hill
b)	
ACTION OF THE PROPERTY OF THE	
c)	
The state of the s	

# National Assessment and Accreditation Council (NAAC) Student Satisfaction Survey Key Indicator - 2.7.1

Under Criterion II of Teaching - Learning and Evaluation

#### **Guidelines for Students**

NAAC (National Assessment and accreditation council) is conducting a Student Satisfaction Survey regarding Teaching - Learning and Evaluation, which will help to upgrade the quality in higher education. A student will have to respond to all the questions given in the following format with her/his sincere effort and thought. Her/his identity will not be revealed.

A) Please confirm this is the first and only time you answer this survey.  a) Yes  b) No  C) College Name: Vijaya Problem of Tharmac entired	Sciencu for Women
D) Gender: a) Female (b) Male (c) Transgender	
E) What degree program are you pursuing now?  a) Bachelor's	
F) What subject area are you currently pursuing?  a) Arts	

- All questions should be compulsorily attempted.
- Each question has five responses, choose the most appropriate one.
- The response to the qualitative question no. 21 is student's opportunity to give suggestions or improvements; she/he can also mention weaknesses of the institute here. (Kindly restrict your response to teaching learning process only)

# Student Satisfaction Survey on Teaching Learning Process

Following are questions for online student satisfaction survey regarding teaching learning process.

- 1. How much of the syllabus was covered in the class?
  - 4 85 to 100%
    - 3 70 to 84%
    - 2-55 to 69%
    - 1-30 to 54%
    - 0 -Below 30%
- 2. How well did the teachers prepare for the classes?
  - 4 Thoroughly
  - 3 Satisfactorily
    - 2 Poorly
    - 1 Indifferently
  - 0 Won't teach at all
- 3. How well were the teachers able to communicate?
  - 4 Always effective
  - 3 Sometimes effective
    - 2 Just satisfactorily
    - 1- Generally ineffective
    - 0- Very poor communication
- 4. The teacher's approach to teaching can best be described as
  - 4- Excellent
  - -3 Very good
    - 2 Good
    - 1 Fair
    - 0-Poor

- 5. Fairness of the internal evaluation process by the teachers.
  - 4 Always fair
  - 3 Usually fair
  - 2 Sometimes unfair
    - 1 Usually unfair
    - 0- Unfair
- 6. Was your performance in assignments discussed with you?
  - 4 Every time
  - 3 Usually
  - 2 Occasionally/Sometimes
  - 1 Rarely
    - 0-Never
- 7. The institute takes active interest in promoting internship, student exchange, field visit opportunities for students.
  - 4 Regularly
  - 3 Often
  - 2 Sometimes
  - 1 Rarely
  - 0-Never
- 8. The teaching and mentoring process in your institution facilitates you in cognitive, social and emotional growth.
  - 4 Significantly
  - 3 Very well
  - 2 Moderately
  - 1 Marginally
    - 0- Not at all
- 9. The institution provides multiple opportunities to learn and grow.
  - 4 Strongly agree
  - 3 Agree
  - 2 Neutral
    - 1 Disagree
  - 0- Strongly disagree

10. Teachers inform you about your expected competencies,	, course outcomes and programme	9
outcomes.		
4 – Every time		
3 – Usually		
2- Occasionally/Sometimes		
1 - Rarely	4	
0-Never	).	

- 11. Your mentor does a necessary follow-up with an assigned task to you.
  - 4 Every time
  - 3 Usually
  - 2 Occasionally/Sometimes
  - 1 Rarely
    - 0 I don't have a mentor
- 12. The teachers illustrate the concepts through examples and applications.
  - 4 Every time
  - 3 Usually
  - 2 Occasionally/Sometimes
    - 1- Rarely
    - 0 Never
- 13. The teachers identify your strengths and encourage you with providing right level of challenges.
  - 4 Fully
  - 3 Reasonably
  - 2 Partially
  - 1 Slightly
    - 0- Unable to
- 14. Teachers are able to identify your weaknesses and help you to overcome them.
  - 4 Every time
  - 3 Usually
  - 2 Occasionally/Sometimes
  - 1 Rarely
  - 0-Never

- 15. The institution makes effort to engage students in the monitoring, review and continuous quality improvement of the teaching learning process.
  - 4 Strongly agree
  - 3 Agree
  - 2 Neutral
    - 1 Disagree
    - 0 Strongly disagree
- 16. The institute/ teachers use student centric methods, such as experiential learning, participative learning and problem solving methodologies for enhancing learning experiences.
  - 4 To a great extent
  - 3 Moderate
  - 2 Some what
    - 1 Very little
    - 0 Not at all
- 17. Teachers encourage you to participate in extracurricular activities.
  - 4 Strongly agree
  - 3-Agree
    - 2 Neutral
    - 1 Disagree
    - 0 Strongly disagree
- 18. Efforts are made by the institute/ teachers to inculcate soft skills, life skills and employability skills to make you ready for the world of work.
  - 4 To a great extent
  - 3 Moderate
  - 2 Some what
  - 1 Very little
    - 0 Not at all
- 19. What percentage of teachers use ICT tools such as LCD projector, Multimedia, etc. while teaching.
  - 4 Above 90%
  - 3 70 89%
  - 2 50 69%
  - 1-30-49%
    - 0 Below 29%

0. The overall quality of teaching-learning process 4 –Strongly agree	
3 – Agree	
Z-Neutral	
1 – Disagree	
0 – Strongly disagree	
0 - Strongly disagree	
	la l
21. Give three observation / suggestions to imp	rove the overall teaching – learning experience
in your institution.	
3 4 (0.01)	
a)	
The State of the S	
b)	
The text of the late till a supplete and all	
c)	
pure 2 - Committee of the Committee	

影

#### **Guidelines for Students**

NAAC (National Assessment and accreditation council) is conducting a Student Satisfaction Survey regarding Teaching – Learning and Evaluation, which will help to upgrade the quality in higher education. A student will have to respond to all the questions given in the following format with her/his sincere effort and thought. Her/his identity will not be revealed.

A) Please confirm this is the first and only time you answer this survey.  a) Yes
D) Gender: a) Female (b) Male (c) Transgender (d) for vicinity
E) What degree program are you pursuing now?  a) Bachelor's
F) What subject area are you currently pursuing?  a) Arts

- · All questions should be compulsorily attempted.
- Each question has five responses, choose the most appropriate one.
- The response to the qualitative question no. 21 is student's opportunity to give suggestions or improvements; she/he can also mention weaknesses of the institute here. (Kindly restrict your response to teaching learning process only)

## Student Satisfaction Survey on Teaching Learning Process

Following are questions for online student satisfaction survey regarding teaching learning process.

- 1. How much of the syllabus was covered in the class?
  - 4-85 to 100%
  - 3 70 to 84%
  - 2-55 to 69%
  - 1-30 to 54%
  - 0 -Below 30%
- 2. How well did the teachers prepare for the classes?
  - 4 Thoroughly
  - 3 Satisfactorily
  - 2 Poorly
  - 1 Indifferently
  - 0 Won't teach at all
- 3. How well were the teachers able to communicate?
  - 4 Always effective
- 3 Sometimes effective
  - 2 Just satisfactorily
  - 1- Generally ineffective
  - 0- Very poor communication
- 4. The teacher's approach to teaching can best be described as
  - 4- Excellent
  - 3 Very good
  - 2 Good
  - 1 Fair
  - 0-Poor

4 - Always fair 3 - Usually fair 2 - Sometimes unfair 1 - Usually unfair 0- Unfair 6. Was your performance in assignments discussed with you? 4 - Every time 3 - Usually 2 - Occasionally/Sometimes 1 - Rarely 0-Never 7. The institute takes active interest in promoting internship, student exchange, field visit opportunities for students. 4-Regularly 3 - Often 2 - Sometimes 1 - Rarely 0-Never 8. The teaching and mentoring process in your institution facilitates you in cognitive, social and emotional growth. 4 - Significantly 3-Very well 2 - Moderately 1 - Marginally 0-Not at all 9. The institution provides multiple opportunities to learn and grow. 4 - Strongly agree 3-Agree

5. Fairness of the internal evaluation process by the teachers.

2 – Neutral 1 – Disagree

0- Strongly disagree

outcomes.	
4 – Every time	
3 - Usually	
2- Occasionally/Son	netimes
1 - Rarely	
0- Never	
11. Your mentor does a necessary	follow-up with an assigned task to you.
4 Every time	
3 – Usually	
2 - Occasionally/Son	netimes
1 - Rarely	
0 – I don't have a me	entor
12. The teachers illustrate the con	cepts through examples and applications.
4 – Every time	
3 – Usually	
2 - Occasionally/Son	metimes
1- Rarely	
0 – Never	
	strengths and encourage you with providing right level of
challenges.	
4-Fully	
3 – Reasonably	
2 – Partially	
1 – Slightly	
0– Unable to	
14. Teachers are able to identify y	your weaknesses and help you to overcome them.
4 – Every time	
3 – Usually	The state of the s
2 – Occasionally/Son	netimes
1 – Rarely	
0 – Never	

10. Teachers inform you about your expected competencies, course outcomes and programme

- 15. The institution makes effort to engage students in the monitoring, review and continuous quality improvement of the teaching learning process.
  - 4 Strongly agree
  - 3-Agree
  - 2 Neutral
  - 1 Disagree
  - 0 Strongly disagree
- 16. The institute/ teachers use student centric methods, such as experiential learning, participative learning and problem solving methodologies for enhancing learning experiences.
  - 4 To a great extent
  - 3 Moderate
  - 2 Some what
  - 1 Very little
  - 0 Not at all
- 17. Teachers encourage you to participate in extracurricular activities.
  - 4 Strongly agree
  - 3 Agree
    - 2 Neutral
  - 1 Disagree
  - 0 Strongly disagree
- 18. Efforts are made by the institute/ teachers to inculcate soft skills, life skills and employability skills to make you ready for the world of work.
  - 4 To a great extent
  - 3 Moderate
  - 2 Some what
  - 1 Very little
  - 0 Not at all
- What percentage of teachers use ICT tools such as LCD projector, Multimedia, etc. while teaching.
  - 4 Above 90%
  - 3-70-89%
    - 2 50 69%
    - 1 30 49%
    - 0 Below 29%

部

- 20. The overall quality of teaching-learning process in your institute is very good.
  - 4 -Strongly agree
  - 3-Agree
    - 2 Neutral
    - 1 Disagree
    - 0 Strongly disagree
  - 21. Give three observation / suggestions to improve the overall teaching learning experience in your institution.

- Industriel vicil-campus duivie experienced faculty

#### **Guidelines for Students**

NAAC (National Assessment and accreditation council) is conducting a Student Satisfaction Survey regarding Teaching – Learning and Evaluation, which will help to upgrade the quality in higher education. A student will have to respond to all the questions given in the following format with her/his sincere effort and thought. Her/his identity will not be revealed.

A) Please confirm this is the first and only time you answer this survey.  a) Yes  b) No  B) Age: 21  C) College Name: Vijaya Institute of	Phanmaceutical Sciences
B) Age: 21 C) College Name: Vijaya Institute 4	for women
D) Gender: a) Female (b) Male (c) Transgender	
E) What degree program are you pursuing now?  a) Bachelor's  b) Master's  c) MPhil  d) Doctorate  e) Other (	
F) What subject area are you currently pursuing?  a) Arts	

- All questions should be compulsorily attempted.
- Each question has five responses, choose the most appropriate one.
- The response to the qualitative question no. 21 is student's opportunity to give suggestions or improvements; she/he can also mention weaknesses of the institute here. (Kindly restrict your response to teaching learning process only)

## Student Satisfaction Survey on Teaching Learning Process

Following are questions for online student satisfaction survey regarding teaching learning process.

1.	How much	of the syllabus	was	covered	in th	e class?
----	----------	-----------------	-----	---------	-------	----------

4-85 to 100%

3 - 70 to 84%

2-55 to 69%

1-30 to 54%

0 -Below 30%

## 2. How well did the teachers prepare for the classes?

4-Thoroughly

3 - Satisfactorily

2 - Poorly

1 - Indifferently

0 - Won't teach at all

## 3. How well were the teachers able to communicate?

A-Always effective

3 - Sometimes effective

2 - Just satisfactorily

1-Generally ineffective

0- Very poor communication

### 4. The teacher's approach to teaching can best be described as

4- Excellent

3-Very good

2 - Good

1 - Fair

0-Poor

- 5. Fairness of the internal evaluation process by the teachers.
  - 4 Always fair
    - 3 Usually fair
    - 2 Sometimes unfair
    - 1 Usually unfair
    - 0- Unfair
- 6. Was your performance in assignments discussed with you?
  - 4-Every time
    - 3 Usually
    - 2 Occasionally/Sometimes
    - 1 Rarely
    - 0-Never
- 7. The institute takes active interest in promoting internship, student exchange, field visit opportunities for students.
  - 4 Regularly
    - 3 Often
  - 2 Sometimes
  - 1 Rarely
  - 0-Never
- 8. The teaching and mentoring process in your institution facilitates you in cognitive, social and emotional growth.
  - 4 Significantly
  - 3-Very well
  - 2 Moderately
  - 1 Marginally
  - 0-Not at all
- 9. The institution provides multiple opportunities to learn and grow.
  - 4 Strongly agree
  - 3 Agree
  - 2 Neutral
  - 1 Disagree
  - 0- Strongly disagree

10. Teachers inform you about your expected con outcomes.	mpetencies, course outcomes and programme
4 - Every time	
3 – Usually	
2- Occasionally/Sometimes	
1 - Rarely	
0- Never	
11. Your mentor does a necessary follow-up with an	assigned task to you.
4 - Every time	
3 – Usually	

12. The teachers illustrate the concepts through examples and applications.

4 - Every time

1 - Rarely

3 – Usually

2 - Occasionally/Sometimes

2 - Occasionally/Sometimes

0 - I don't have a mentor

1-Rarely

0 - Never

13. The teachers identify your strengths and encourage you with providing right level of challenges.

4 - Fully

3-Reasonably

2 – Partially

1 - Slightly

0- Unable to

14. Teachers are able to identify your weaknesses and help you to overcome them.

4-Every time

3 – Usually

2 - Occasionally/Sometimes

1 - Rarely

0 - Never

- 15. The institution makes effort to engage students in the monitoring, review and continuous quality improvement of the teaching learning process.
  - 4 Strongly agree
  - 3 Agree
  - 2 Neutral
  - 1 Disagree
  - 0 Strongly disagree
- 16. The institute/ teachers use student centric methods, such as experiential learning, participative learning and problem solving methodologies for enhancing learning experiences.
  - 4 To a great extent
    - 3 Moderate
    - 2 Some what
    - 1 Very little
    - 0 Not at all
- 17. Teachers encourage you to participate in extracurricular activities.
  - 4 Strongly agree
  - 3 Agree
  - 2 Neutral
  - 1 Disagree
  - 0 Strongly disagree
- 18. Efforts are made by the institute/ teachers to inculcate soft skills, life skills and employability skills to make you ready for the world of work.
  - 4-To a great extent
  - 3 Moderate
  - 2 Some what
  - 1 Very little
  - 0 Not at all
- 19. What percentage of teachers use ICT tools such as LCD projector, Multimedia, etc. while teaching.
  - 4 Above 90%
  - 3-70-89%
  - 2 50 69%
  - 1 30 49%
  - 0 Below 29%

SEE.

- 20. The overall quality of teaching-learning process in your institute is very good.
  - 4 -Strongly agree
  - 3-Agree
  - 2 Neutral
  - 1 Disagree
  - 0 Strongly disagree
  - 21. Give three observation / suggestions to improve the overall teaching learning experience in your institution.
    - a) Industrial Visits
    - b)
    - c)

## Under Criterion II of Teaching - Learning and Evaluation

#### **Guidelines for Students**

NAAC (National Assessment and accreditation council) is conducting a Student Satisfaction Survey regarding Teaching – Learning and Evaluation, which will help to upgrade the quality in higher education. A student will have to respond to all the questions given in the following format with her/his sincere effort and thought. Her/his identity will not be revealed.

A) Please confirm this is the first and only time you answer this survey.  a) Yes  b) No	
B) Age: 20 C) College Name: Vijaya Institute of 1	pharmaceutical Sciences for women
D) Gender: a) Female 🗹 b) Male 🗆 c) Transgender	
E) What degree program are you pursuing now?  a) Bachelor's  b) Master's  c) MPhil  d) Doctorate  e) Other (	
F) What subject area are you currently pursuing?  a) Arts	∠

- · All questions should be compulsorily attempted.
- Each question has five responses, choose the most appropriate one.
- The response to the qualitative question no. 21 is student's opportunity to give suggestions or improvements; she/he can also mention weaknesses of the institute here. (Kindly restrict your response to teaching learning process only)

## Student Satisfaction Survey on Teaching Learning Process

- 1. How much of the syllabus was covered in the class?
  - 4-85 to 100%
    - 3 70 to 84%
    - 2-55 to 69%
    - 1-30 to 54%
    - 0-Below 30%
- 2. How well did the teachers prepare for the classes?
  - 4-Thoroughly
  - 3 Satisfactorily
  - 2 Poorly
  - 1 Indifferently
  - 0 Won't teach at all
- 3. How well were the teachers able to communicate?
  - 4 Always effective
  - 3 Sometimes effective
    - 2 Just satisfactorily
    - 1- Generally ineffective
    - 0- Very poor communication
- 4. The teacher's approach to teaching can best be described as
  - 4- Excellent
  - 3 Very good
    - 2 Good
    - 1 Fair
    - 0-Poor

- 5. Fairness of the internal evaluation process by the teachers. 4 Always fair
  - 3 Usually fair
    - 2 Sometimes unfair
    - 1 Usually unfair
    - 0- Unfair
- 6. Was your performance in assignments discussed with you?
  - 4 Every time
  - 3 Usually
    - 2 Occasionally/Sometimes
    - 1 Rarely
    - 0-Never
- 7. The institute takes active interest in promoting internship, student exchange, field visit opportunities for students.
  - 4 Regularly
  - 3 Often
  - 2 Sometimes
  - 1-Rarely
  - 0-Never
- 8. The teaching and mentoring process in your institution facilitates you in cognitive, social and emotional growth.
  - 4 Significantly
  - 3 Very well
    - 2 Moderately
    - 1 Marginally
    - 0-Not at all
- 9. The institution provides multiple opportunities to learn and grow.
  - 4 Strongly agree
  - 2-Agree
  - 2 Neutral
  - 1 Disagree
  - 0- Strongly disagree

10. Teachers inform you about your expected co	omnetencies course outcomes and programme
	in perenetes, teams to
outcomes.  4 – Every time	
3-Usually	
2- Occasionally/Sometimes	
1 – Rarely	
0– Never	
0- Nevel	
11. Your mentor does a necessary follow-up with	an assigned task to you.
4-Every time	
3 – Usually	
2 - Occasionally/Sometimes	
1 – Rarely	
0 – I don't have a mentor	
12. The teachers illustrate the concepts through ex	camples and applications.
4 – Every time	
3-Usually	
2 - Occasionally/Sometimes	
1- Rarely	
0 – Never	
is at a lastific your strangths and	encourage you with providing right level of
	checulage year p
challenges.	
4 – Fully	
Reasonably	
2 – Partially	

4 – Every time

1 – Slightly 0– Unable to

- 3-Usually
- 2 Occasionally/Sometimes
- 1 Rarely
- 0 Never

- 15. The institution makes effort to engage students in the monitoring, review and continuous quality improvement of the teaching learning process.
  - 4 Strongly agree
  - 3-Agree
  - 2 Neutral
  - 1 Disagree
  - 0 Strongly disagree
- 16. The institute/ teachers use student centric methods, such as experiential learning, participative learning and problem solving methodologies for enhancing learning experiences.
  - 4 To a great extent
  - 3-Moderate
    - 2 Some what
    - 1 Very little
  - 0 Not at all
- 17. Teachers encourage you to participate in extracurricular activities.
  - A-Strongly agree
  - 3 Agree
  - 2 Neutral
  - 1 Disagree
  - 0 Strongly disagree
- 18. Efforts are made by the institute/ teachers to inculcate soft skills, life skills and employability skills to make you ready for the world of work.
  - 4 To a great extent
  - 3 Moderate
  - 2 Some what
  - 1 Very little
  - 0 Not at all
- What percentage of teachers use ICT tools such as LCD projector, Multimedia, etc. while teaching.
  - 4 Above 90%
  - 3-70-89%
  - 2 50 69%
  - 1 30 49%
  - 0 Below 29%

23

- 20. The overall quality of teaching-learning process in your institute is very good.
  - 4 -Strongly agree
  - 3-Agree
  - 2 Neutral
  - 1 Disagree
  - 0 Strongly disagree
  - 21. Give three observation / suggestions to improve the overall teaching learning experience in your institution.

    - a) Industrial visit
      b) campus deive.
      c) Experienced faculty

#### **Guidelines for Students**

NAAC (National Assessment and accreditation council) is conducting a Student Satisfaction Survey regarding Teaching – Learning and Evaluation, which will help to upgrade the quality in higher education. A student will have to respond to all the questions given in the following format with her/his sincere effort and thought. Her/his identity will not be revealed.

A) Please confirm this is the first and only time you answer this survey.  a) Yes  b) No
B) Age: 21 C) College Name: Vijaya Institute of Pharmaceutical D) Gender: a) Female (b) Male c) Transgender (c) Sciences (3)
D) Gender: a) Female (b) Male c) Transgender (b) Male (c) Transgender
E) What degree program are you pursuing now?  a) Bachelor's  b) Master's  c) MPhil  d) Doctorate  e) Other (
F) What subject area are you currently pursuing?  a) Arts

- · All questions should be compulsorily attempted.
- Each question has five responses, choose the most appropriate one.
- The response to the qualitative question no. 21 is student's opportunity to give suggestions or improvements; she/he can also mention weaknesses of the institute here. (Kindly restrict your response to teaching learning process only)

### Student Satisfaction Survey on Teaching Learning Process

- 1. How much of the syllabus was covered in the class?
  - 4 85 to 100%
  - 3 70 to 84%
  - 2-55 to 69%
  - 1-30 to 54%
  - 0 -Below 30%
- 2. How well did the teachers prepare for the classes?
  - 4 -Thoroughly
  - 3—Satisfactorily
  - 2 Poorly
  - 1 Indifferently
  - 0 Won't teach at all
- 3. How well were the teachers able to communicate?
  - 4 Always effective
  - 3 Sometimes effective
  - 2 Just satisfactorily
  - 1- Generally ineffective
  - 0- Very poor communication
- 4. The teacher's approach to teaching can best be described as
  - 4- Excellent
  - 3 Very good
  - 2-Good
  - 1 Fair
  - 0-Poor

- 5. Fairness of the internal evaluation process by the teachers.
  4 Always fair
  2 Usually fair
  2 Sometimes unfair
  1 Usually unfair
  0 Unfair
  6. Was your performance in assignments discussed with you?
  4 Every time
- 6. Was your performance in assignments discussed with your very time
  3 Usually
  2 Occasionally/Sometimes
  1 Rarely
- The institute takes active interest in promoting internship, student exchange, field visit
  opportunities for students.
  - 4 Regularly
  - 3 Often

0-Never

- 2 Sometimes
- 1 Rarely
- 0- Never
- 8. The teaching and mentoring process in your institution facilitates you in cognitive, social and emotional growth.
  - 4 Significantly
  - 3 Very well
  - 2 Moderately
  - 1 Marginally
  - 0- Not at all
- 9. The institution provides multiple opportunities to learn and grow.
  - 4 Strongly agree
  - 3 Agree
  - 2 Neutral
  - 1 Disagree
  - 0- Strongly disagree

- 10. Teachers inform you about your expected competencies, course outcomes and programme outcomes.
  - ✓ Every time
  - 3 Usually
  - 2- Occasionally/Sometimes
  - 1 Rarely
  - 0-Never
- 11. Your mentor does a necessary follow-up with an assigned task to you.
  - 4 Every time
  - 3 Usually
  - 2 Occasionally/Sometimes
  - 1 Rarely
  - 0 I don't have a mentor
- 12. The teachers illustrate the concepts through examples and applications.
  - 4 Every time
  - 3-Usually
  - 2 Occasionally/Sometimes
  - 1- Rarely
  - 0 Never
- 13. The teachers identify your strengths and encourage you with providing right level of challenges.
  - 4 Fully
  - 3-Reasonably
  - 2 Partially
  - 1 Slightly
  - 0- Unable to
- 14. Teachers are able to identify your weaknesses and help you to overcome them.
  - 4 Every time
  - 3 Usually
  - 2-Occasionally/Sometimes
  - 1 Rarely
  - 0 Never

- 15. The institution makes effort to engage students in the monitoring, review and continuous quality improvement of the teaching learning process.
  - 4 Strongly agree
  - 3 Agree
  - 2 Neutral
  - 1 Disagree
  - 0 Strongly disagree
- 16. The institute/ teachers use student centric methods, such as experiential learning, participative learning and problem solving methodologies for enhancing learning experiences.
  - 4 To a great extent
  - 3 Moderate
    - 2 Some what
    - 1 Very little
    - 0 Not at all
- 17. Teachers encourage you to participate in extracurricular activities.
  - 4 Strongly agree
  - 3-Agree
  - 2 Neutral
  - 1 Disagree
  - 0 Strongly disagree
- 18. Efforts are made by the institute/ teachers to inculcate soft skills, life skills and employability skills to make you ready for the world of work.
  - 4 To a great extent
  - 3 Moderate
  - 2 Some what
  - 1 Very little
  - 0 Not at all
- What percentage of teachers use ICT tools such as LCD projector, Multimedia, etc. while teaching.
  - 4 Above 90%
  - 3-70-89%
  - 2 50 69%
  - 1 30 49%
  - 0 Below 29%

25

. The overall quality of teaching-learning process in your institute is very good.
4 –Strongly agree
√3 – Agree
2 – Neutral
1 – Disagree
0 – Strongly disagree

- 21. Give three observation / suggestions to improve the overall teaching learning experience in your institution.
  - a) Campus Drive
  - b)
  - c)

#### **Guidelines for Students**

NAAC (National Assessment and accreditation council) is conducting a Student Satisfaction Survey regarding Teaching – Learning and Evaluation, which will help to upgrade the quality in higher education. A student will have to respond to all the questions given in the following format with her/his sincere effort and thought. Her/his identity will not be revealed.

A) Please confirm this is the first and only time you answer this survey.	
a) Yes 🖾 b) No 🗆	1 . 1
a) Yes (b) No (c) B) Age: (c) College Name: (fiseya Institute of p)	homoceutical sciences 150
D) Gender: a) Female ( b) Male ( c) Transgender (	
E) What degree program are you pursuing now?	
a) Bachelor's	
d) Doctorate	
F) What subject area are you currently pursuing?	
a) Arts	2
d) Professional e) Other: (	WW 207 6

- · All questions should be compulsorily attempted.
- Each question has five responses, choose the most appropriate one.
- The response to the qualitative question no. 21 is student's opportunity to give suggestions or improvements; she/he can also mention weaknesses of the institute here. (Kindly restrict your response to teaching learning process only)

## Student Satisfaction Survey on Teaching Learning Process

- 1. How much of the syllabus was covered in the class?
  - 4 85 to 100%
  - 3 70 to 84%
  - 2-55 to 69%
    - 1-30 to 54%
    - 0 -Below 30%
- 2. How well did the teachers prepare for the classes?
  - 4 -Thoroughly
  - 3 Satisfactorily
    - 2 Poorly
    - 1 Indifferently
    - 0 Won't teach at all
- 3. How well were the teachers able to communicate?
  - 4 Always effective
  - 3 Sometimes effective
  - 2 Just satisfactorily
    - 1-Generally ineffective
    - 0- Very poor communication
- 4. The teacher's approach to teaching can best be described as
  - 4- Excellent
  - 3 Very good
  - 2-Good
    - 1 Fair
    - 0-Poor

5. Fairness of the internal evaluation process by the teachers. 4 - Always fair 3 - Usually fair 2 - Sometimes unfair 1 - Usually unfair 0- Unfair 6. Was your performance in assignments discussed with you? 4 - Every time 3 - Usually

2 - Occasionally/Sometimes

- 7. The institute takes active interest in promoting internship, student exchange, field visit opportunities for students.
  - 4 Regularly 3 - Often 2 - Sometimes 1 - Rarely

0- Never

1 - Rarely 0- Never

- 8. The teaching and mentoring process in your institution facilitates you in cognitive, social and emotional growth. 4 - Significantly

  - 3 Very well
  - 2 Moderately
    - 1 Marginally
    - 0- Not at all
- 9. The institution provides multiple opportunities to learn and grow.
  - 4 Strongly agree
  - 3 Agree
  - 2-Neutral
    - 1 Disagree
    - 0- Strongly disagree

- 10. Teachers inform you about your expected competencies, course outcomes and programme outcomes.

  4 Every time
  3 Usually
  2- Occasionally/Sometimes
  1 Rarely
  0- Never
- 11. Your mentor does a necessary follow-up with an assigned task to you.

  4 Every time
  3 Usually
  2 Occasionally/Sometimes
  1 Rarely
  0 I don't have a mentor
- 12. The teachers illustrate the concepts through examples and applications.
  - 4 Every time
    3 Usually
    2 Occasionally/Sometimes
    1- Rarely
- 13. The teachers identify your strengths and encourage you with providing right level of challenges.
  - 4 Fully

0-Never

- 3 Reasonably
- 2 Partially
- 1 Slightly
- 0-Unable to
- 14. Teachers are able to identify your weaknesses and help you to overcome them.
  - 4 Every time
  - 3 Usually
  - 2 Occasionally/Sometimes
  - 1 Rarely
  - 0 Never

- 15. The institution makes effort to engage students in the monitoring, review and continuous quality improvement of the teaching learning process.
  - 4 Strongly agree
  - 3 Agree
  - 2 Neutral
  - 1 Disagree
  - 0 Strongly disagree
- 16. The institute/ teachers use student centric methods, such as experiential learning, participative learning and problem solving methodologies for enhancing learning experiences.
  - 4 To a great extent
  - 3 Moderate
  - 2 Some what
  - 1 Very little
  - 0 Not at all
- 17. Teachers encourage you to participate in extracurricular activities.
  - 4 Strongly agree
  - 3 Agree
  - 2 Neutral
  - 1 Disagree
  - 9-Strongly disagree
- 18. Efforts are made by the institute/ teachers to inculcate soft skills, life skills and employability skills to make you ready for the world of work.
  - 4 To a great extent
  - 3 Moderate
  - 2 Some what
  - 1 Very little
  - 0-Not at all
- What percentage of teachers use ICT tools such as LCD projector, Multimedia, etc. while teaching.
  - 4 Above 90%
  - 3 70 89%
  - 2 50 69%
  - 1 30 49%
  - 0 Below 29%

**X**S

20. The overall quality of teaching-learning process in	your institute is very good.
4 –Strongly agree	
3 – Agree	
2-Neutral	
1 – Disagree	
0 - Strongly disagree	
	1
21. Give three observation / suggestions to improve	e the overall teaching – learning experience
in your institution.	
, you	
a)	
4)	
b)	
c)	

#### **Guidelines for Students**

NAAC (National Assessment and accreditation council) is conducting a Student Satisfaction Survey regarding Teaching – Learning and Evaluation, which will help to upgrade the quality in higher education. A student will have to respond to all the questions given in the following format with her/his sincere effort and thought. Her/his identity will not be revealed.

A) Please confirm this is the first and only time you answer this survey.  a) Yes  b) No	
B) Age: C) College Name: Visaya Institute of Pharmaceutica	d science for
D) Gender: a) Female b) Male c) Transgender	Mangh
E) What degree program are you pursuing now?  a) Bachelor's b) Master's c) MPhil  d) Doctorate e) Other (	
F) What subject area are you currently pursuing?  a) Arts	

- All questions should be compulsorily attempted.
- Each question has five responses, choose the most appropriate one.
- The response to the qualitative question no. 21 is student's opportunity to give suggestions or improvements; she/he can also mention weaknesses of the institute here. (Kindly restrict your response to teaching learning process only)

## Student Satisfaction Survey on Teaching Learning Process

Following are questions for online student satisfaction survey regarding teaching learning process.

1. How much of the syllabus was covered in the
--

4-85 to 100%

3 - 70 to 84%

2-55 to 69%

1-30 to 54%

0 -Below 30%

### 2. How well did the teachers prepare for the classes?

4-Thoroughly

3 - Satisfactorily

2 - Poorly

1 - Indifferently

0 - Won't teach at all

## 3. How well were the teachers able to communicate?

√- Always effective

3 - Sometimes effective

2 - Just satisfactorily

1-Generally ineffective

0- Very poor communication

### 4. The teacher's approach to teaching can best be described as

4-Excellent

Very good

2 - Good

1 - Fair

0-Poor

- 5. Fairness of the internal evaluation process by the teachers.
  - 4 Always fair
    - 3 Usually fair
    - 2 Sometimes unfair
    - 1 Usually unfair
  - 0- Unfair
- 6. Was your performance in assignments discussed with you?
  - 4-Every time
    - 3 Usually
  - 2 Occasionally/Sometimes
  - 1 Rarely
  - 0- Never
- 7. The institute takes active interest in promoting internship, student exchange, field visit opportunities for students.
  - ✓- Regularly
    - 3 Often
    - 2 Sometimes
    - 1 Rarely
  - 0-Never
- 8. The teaching and mentoring process in your institution facilitates you in cognitive, social and emotional growth.
  - 4 Significantly
    - 3 Very well
    - 2 Moderately
    - 1 Marginally
    - 0- Not at all
- 9. The institution provides multiple opportunities to learn and grow.
  - 4 Strongly agree
    - 3 Agree
    - 2 Neutral
    - 1 Disagree
    - 0-Strongly disagree

	competencies, course outcomes and programme
outcomes.	
4 – Every time	
3 – Usually	
2- Occasionally/Sometimes	
1 – Rarely	
0– Never	
11. Your mentor does a necessary follow-up with	th an assigned task to you
4 – Every time	in an assigned task to you.
3 – Usually	
2 - Occasionally/Sometimes	
1 – Rarely	
0 – I don't have a mentor	
12. The teachers illustrate the concepts through	examples and applications.
A – Every time	and the second s
3 – Usually	
2 - Occasionally/Sometimes	
1- Rarely	
0 – Never	
12 The teachers identify your strengths are	l encourage you with providing right level of
challenges,	elicotrage you with providing right level of
√4 – Fully	
3 – Reasonably	
2 – Partially	dimensia
1 – Slightly	of the dissipation and the second are
0- Unable to	
14. Teachers are able to identify your weakness	es and help you to overcome them.
√ – Every time	
3 – Usually	
2 - Occasionally/Sometimes	
1 Rarely	
0 – Never	

15. The institution makes effort to engage students in the monitoring, review and continuous quality improvement of the teaching learning process.

4 - Strongly agree

- 3 Agree
- 2 Neutral
- 1 Disagree
- 0 Strongly disagree
- 16. The institute/ teachers use student centric methods, such as experiential learning, participative learning and problem solving methodologies for enhancing learning experiences.

✓- To a great extent

- 3 Moderate
- 2 Some what
- 1 Very little
- 0 Not at all
- 17. Teachers encourage you to participate in extracurricular activities.

√4 – Strongly agree

- 3 Agree
- 2 Neutral
- 1 Disagree
- 0 Strongly disagree
- 18. Efforts are made by the institute/ teachers to inculcate soft skills, life skills and employability skills to make you ready for the world of work.

✓- To a great extent

- 3 Moderate
- 2 Some what
- 1 Very little
- 0 Not at all
- 19. What percentage of teachers use ICT tools such as LCD projector, Multimedia, etc. while teaching.

√4 - Above 90%

- 3 70 89%
- 2 50 69%
- 1 30 49%
- 0 Below 29%

- 20. The overall quality of teaching-learning process in your institute is very good.
  - 4 -Strongly agree
  - 3-Agree
    - 2 Neutral
    - 1 Disagree
    - 0 Strongly disagree
  - 21. Give three observation / suggestions to improve the overall teaching learning experience in your institution.
    - a) we want Industrial visit.
    - b)
    - c)

#### **Guidelines for Students**

NAAC (National Assessment and accreditation council) is conducting a Student Satisfaction Survey regarding Teaching – Learning and Evaluation, which will help to upgrade the quality in higher education. A student will have to respond to all the questions given in the following format with her/his sincere effort and thought. Her/his identity will not be revealed.

A) Please confirm this is the first and only time you answer this survey.  a) Yes   b) No	
B) Age: 21 C) College Name: vijoya institute of pharmaccutical	0.0
D) Gender: a) Female b) Male c) Transgender	uri
E) What degree program are you pursuing now?  a) Bachelor's  b) Master's  c) MPhil  d) Doctorate  e) Other (	
F) What subject area are you currently pursuing?  a) Arts	

- All questions should be compulsorily attempted.
- Each question has five responses, choose the most appropriate one.
- The response to the qualitative question no. 21 is student's opportunity to give suggestions or improvements; she/he can also mention weaknesses of the institute here. (Kindly restrict your response to teaching learning process only)

## Student Satisfaction Survey on Teaching Learning Process

- 1. How much of the syllabus was covered in the class?
  - 4 85 to 100%
  - 3=70 to 84%
    - 2-55 to 69%
  - 1-30 to 54%
  - 0 -Below 30%
- 2. How well did the teachers prepare for the classes?
  - 4 Thoroughly
  - 3-Satisfactorily
  - 2 Poorly
  - 1 Indifferently
  - 0 Won't teach at all
- 3. How well were the teachers able to communicate?
  - 4 Always effective
  - 3-Sometimes effective
    - 2 Just satisfactorily
    - 1-Generally ineffective
    - 0- Very poor communication
- 4. The teacher's approach to teaching can best be described as
  - 4- Excellent
  - 3-Very good
  - 2 Good
  - 1 Fair
  - 0-Poor

- 5. Fairness of the internal evaluation process by the teachers.
  - 4 Always fair
  - 3 Usually fair
  - 2 Sometimes unfair
  - 1 Usually unfair
  - 0- Unfair
- 6. Was your performance in assignments discussed with you?
  - A Every time
    - 3 Usually
  - 2 Occasionally/Sometimes
  - 1 Rarely
  - 0-Never
- 7. The institute takes active interest in promoting internship, student exchange, field visit opportunities for students.
  - 4-Regularly
    - 3 Often
  - 2 Sometimes
  - 1 Rarely
  - 0-Never
- 8. The teaching and mentoring process in your institution facilitates you in cognitive, social and emotional growth.
  - 4 Significantly
  - 3 Very well
  - 2-Moderately
  - 1 Marginally
  - 0- Not at all
- 9. The institution provides multiple opportunities to learn and grow.
  - 4 Strongly agree
  - 3-Agree
  - 2 Neutral
  - 1 Disagree
  - 0- Strongly disagree

- 10. Teachers inform you about your expected competencies, course outcomes and programme outcomes.

  4 Every time
  3 Usually
  2- Occasionally/Sometimes
  1 Rarely
- 11. Your mentor does a necessary follow-up with an assigned task to you.

  4 Every time
  - 2 Usually 2 - Occasionally/Sometimes
    - 1 Rarely 0 – I don't have a mentor
- 12. The teachers illustrate the concepts through examples and applications.
  - 4-Every time
    - 3 Usually

0-Never

- 2 Occasionally/Sometimes
- 1-Rarely
- 0-Never
- 13. The teachers identify your strengths and encourage you with providing right level of challenges.
  - 4 Fully
  - 3-Reasonably
  - 2 Partially
  - 1 Slightly
  - 0- Unable to
- 14. Teachers are able to identify your weaknesses and help you to overcome them.
  - 4 Every time
  - 3 Usually
  - ·2 Occasionally/Sometimes
  - 1 Rarely
  - 0 Never

- 15. The institution makes effort to engage students in the monitoring, review and continuous quality improvement of the teaching learning process.
  - 4 Strongly agree
  - 3-Agree
  - 2 Neutral
  - 1 Disagree
  - 0 Strongly disagree
- 16. The institute/ teachers use student centric methods, such as experiential learning, participative learning and problem solving methodologies for enhancing learning experiences.
  - 4 To a great extent
  - 3 Moderate
  - 2 Some what
  - 1 Very little
  - 0 Not at all
- 17. Teachers encourage you to participate in extracurricular activities.
  - 4 Strongly agree
  - 3-Agree
    - 2 Neutral
    - 1 Disagree
  - 0 Strongly disagree
- 18. Efforts are made by the institute/ teachers to inculcate soft skills, life skills and employability skills to make you ready for the world of work.
  - 4 To a great extent
  - 3 Moderate
  - 2 Some what
  - 1 Very little
  - 0 Not at all
- 19. What percentage of teachers use ICT tools such as LCD projector, Multimedia, etc. while teaching.
  - 4 Above 90%
  - 3 70 89%
  - 2 50 69%
  - 1 30 49%
  - 0 Below 29%

20. The overall quality of teaching-learning pr	ocess in your institute is very good.
4 –Strongly agree	
3—Agree	
2 – Neutral	
1 – Disagree	
0 - Strongly disagree	
	A CONTRACTOR OF THE PROPERTY O
	u. Line loorning experience
21. Give three observation / suggestions to	improve the overall teaching - learning experience
in your institution.	The state of the s
· ·	
a)	
b)	
c)	

**\$** 

#### **Guidelines for Students**

NAAC (National Assessment and accreditation council) is conducting a Student Satisfaction Survey regarding Teaching – Learning and Evaluation, which will help to upgrade the quality in higher education. A student will have to respond to all the questions given in the following format with her/his sincere effort and thought. Her/his identity will not be revealed.

	firm this is Yes '(	the first and only b) N		answer this s	urvey.
B) Age: 21	C)	College Name: '	VIPW		
D) Gender:	a) Female	b) Male		c) Transgeno	der 🗆
a) Bac		are you pursuing  b) Master's  e) Other		c) M	Phil 🗆
a) Arts		you currently pur b) Commerc e) O	ce (	⊃ c) Sc	ience 🗹

- · All questions should be compulsorily attempted.
- Each question has five responses, choose the most appropriate one.
- The response to the qualitative question no. 21 is student's opportunity to give suggestions or improvements; she/he can also mention weaknesses of the institute here. (Kindly restrict your response to teaching learning process only)

## Student Satisfaction Survey on Teaching Learning Process

- 1. How much of the syllabus was covered in the class?
  - 4 85 to 100%
  - 3-70 to 84%
  - 2-55 to 69%
  - 1-30 to 54%
  - 0 -Below 30%
- 2. How well did the teachers prepare for the classes?
  - 4-Thoroughly
    - 3 Satisfactorily
    - 2 Poorly
    - 1 Indifferently
    - 0 Won't teach at all
- 3. How well were the teachers able to communicate?
  - . 4 Always effective
- 3 Sometimes effective
  - 2 Just satisfactorily
  - 1- Generally ineffective
  - 0- Very poor communication
- 4. The teacher's approach to teaching can best be described as
  - 4- Excellent
  - 3-Very good
  - 2 Good
  - 1 Fair
  - 0-Poor

5.	Fairness of the internal evaluation process by the teachers		
	4 – Always fair		
	3 – Usually fair		
	2 – Sometimes unfair		
	1 – Usually unfair		
	0– Unfair		
6.	Was your performance in assignments discussed with you		
	A-Every time		
	3 – Usually		
	2 – Occasionally/Sometimes		
	1 – Rarely		
	0- Never		

7. The institute takes active interest in promoting internship, student exchange, field visit opportunities for students.

4-Regularly

3 - Often

2 - Sometimes

1 - Rarely

0-Never

8. The teaching and mentoring process in your institution facilitates you in cognitive, social and emotional growth.

4-Significantly

3 – Very well

2 - Moderately

1 – Marginally

0- Not at all

9. The institution provides multiple opportunities to learn and grow.

A - Strongly agree

3 - Agree

2 - Neutral

1 - Disagree

0- Strongly disagree

10. Teachers inform you about your expected competencies outcomes.	s, course outcomes and programme
A - Every time	
3 – Usually	
2- Occasionally/Sometimes	
1 – Rarely	
0- Never	
0- Nevel	
1-23-9 (1-20-4)	
11. Your mentor does a necessary follow-up with an assigned	task to you.
4 – Every time	
3 Usually .	
2 – Occasionally/Sometimes	
1 – Rarely	
0 – I don't have a mentor	
12. The teachers illustrate the concepts through examples and	applications.
4 – Every time	
3 – Usually	
2 – Occasionally/Sometimes	
1– Rarely	
0 – Never	
0 10.0	
13. The teachers identify your strengths and encourage	you with providing right level of
challenges.	
4 – Fully	
3 – Reasonably	de la made Maria
2 – Partially	
1 - Slightly	the technical and the second
0- Unable to	
	F
14. Teachers are able to identify your weaknesses and help y	ou to overcome them.
4 – Every time	
3 – Usually	
2 - Occasionally/Sometimes	
1 – Rarely	
0 – Never	

Page4

- 15. The institution makes effort to engage students in the monitoring, review and continuous quality improvement of the teaching learning process.
  - 4 Strongly agree
  - 3-Agree
    - 2 Neutral
    - 1 Disagree
    - 0 Strongly disagree
- 16. The institute/ teachers use student centric methods, such as experiential learning, participative learning and problem solving methodologies for enhancing learning experiences.
  - 4-To a great extent
    - 3 Moderate
    - 2 Some what
    - 1 Very little
    - 0 Not at all
- 17. Teachers encourage you to participate in extracurricular activities.
  - 4 Strongly agree
  - 3-Agree
    - 2 Neutral
    - 1 Disagree
    - 0 Strongly disagree
- 18. Efforts are made by the institute/ teachers to inculcate soft skills, life skills and employability skills to make you ready for the world of work.
  - 4 To a great extent
  - 3-Moderate
  - 2 Some what
  - 1 Very little
  - 0 Not at all
- 19. What percentage of teachers use ICT tools such as LCD projector, Multimedia, etc. while teaching.
  - A-Above 90%
  - 3 70 89%
  - 2 50 69%
  - 1 30 49%
  - 0 Below 29%

XIS.

- 20. The overall quality of teaching-learning process in your institute is very good.
  - 4 Strongly agree

  - 2 Neutral
  - 1 Disagree
  - 0 Strongly disagree
  - 21. Give three observation / suggestions to improve the overall teaching learning experience in your institution.

    - a) Industrial Visit
      b) Digital teaching process frequently.
      c) Campus daves.

## National Assessment and Accreditation Council (NAAC) Student Satisfaction Survey Key Indicator - 2.7.1

### Under Criterion II of Teaching - Learning and Evaluation

### **Guidelines for Students**

NAAC (National Assessment and accreditation council) is conducting a Student Satisfaction Survey regarding Teaching – Learning and Evaluation, which will help to upgrade the quality in higher education. A student will have to respond to all the questions given in the following format with her/his sincere effort and thought. Her/his identity will not be revealed.

A) Please confirm this i     a) Yes	,		answer	this survey.	
B) Age: 2 \	C) College Name:	V14	pw		
D) Gender: a) Femal	e 🗹 b) Male		c) Tran	sgender	
	b) Master's		,	c) MPhil	
F) What subject area are		uing?	,		
	b) Commerce e) Oth		<b>)</b>	c) Science	A

- All questions should be compulsorily attempted.
- Each question has five responses, choose the most appropriate one.
- The response to the qualitative question no. 21 is student's opportunity to give suggestions or improvements; she/he can also mention weaknesses of the institute here. (Kindly restrict your response to teaching learning process only)

### Student Satisfaction Survey on Teaching Learning Process

- 1. How much of the syllabus was covered in the class?
  - 4-85 to 100%
    - 3 70 to 84%
    - 2-55 to 69%
    - 1-30 to 54%
    - 0 -Below 30%
- 2. How well did the teachers prepare for the classes?
  - 4-Thoroughly
    - 3 Satisfactorily
    - 2 Poorly
    - 1 Indifferently
    - 0 Won't teach at all
- 3. How well were the teachers able to communicate?
  - 4 Always effective
    - 3 Sometimes effective
    - 2 Just satisfactorily
    - 1- Generally ineffective
    - 0- Very poor communication
- 4. The teacher's approach to teaching can best be described as
  - 4 Excellent
  - 3 Very good
  - 2 Good
  - 1 Fair
  - 0-Poor

- 5. Fairness of the internal evaluation process by the teachers.

  4 Always fair
  3 Usually fair
  2 Sometimes unfair
  1 Usually unfair
  0 Unfair
- 6. Was your performance in assignments discussed with you?

  4 Every time

3-Usually

2 - Occasionally/Sometimes

1 - Rarely

0- Never

7. The institute takes active interest in promoting internship, student exchange, field visit opportunities for students.

4 - Regularly

3 - Often

2 - Sometimes

1 - Rarely

0-Never

8. The teaching and mentoring process in your institution facilitates you in cognitive, social and emotional growth.

4 - Significantly

3- Very well

2 - Moderately

1 – Marginally

0-Not at all

9. The institution provides multiple opportunities to learn and grow.

4-Strongly agree

3 - Agree

2 - Neutral

1 - Disagree

0- Strongly disagree

10. Teachers inform you a	bout your expected	competencies, course of	utcomes and programme
outcomes.			
4 - Every time	e		
3 - Usually			
2- Occasional	ly/Sometimes		
1 - Rarely			1
0- Never			
11. Your mentor does a nec	essary follow-up wit	h an assigned task to you.	
4 - Every time			
3-Usually			
2 - Occasional	ly/Sometimes		
1 – Rarely			
0 – I don't hav	e a mentor		
12. The teachers illustrate the		examples and applications	5.
4 – Every time	e		
3 – Usually			
	Illy/Sometimes		
1- Rarely			
0 – Never			
13. The teachers identify	your strengths and	l encourage you with	providing right level of
challenges.			
4-Fully			
3 - Reasonabl	y		Water Committee
2 - Partially			
1 – Slightly			The last state of the second
0- Unable to			
			. 23

- 4 Every time 3 Usually
- 2 Occasionally/Sometimes
- 1 Rarely
- 0 Never

- 15. The institution makes effort to engage students in the monitoring, review and continuous quality improvement of the teaching learning process.
  - 4 Strongly agree
  - 3 Agree
  - 2 Neutral
  - 1 Disagree
  - 0 Strongly disagree
- 16. The institute/ teachers use student centric methods, such as experiential learning, participative learning and problem solving methodologies for enhancing learning experiences.
  - 4 To a great extent
  - 3 Moderate
  - 2 Some what
  - 1 Very little
  - 0 Not at all
- 17. Teachers encourage you to participate in extracurricular activities.
  - 4 Strongly agree
    - 3 Agree
    - 2 Neutral
    - 1 Disagree
    - 0 Strongly disagree
- 18. Efforts are made by the institute/ teachers to inculcate soft skills, life skills and employability skills to make you ready for the world of work.
  - 4 To a great extent
  - 3 Moderate
    - 2 Some what
    - 1 Very little
    - 0 Not at all
- 19. What percentage of teachers use ICT tools such as LCD projector, Multimedia, etc. while teaching.
  - 4 Above 90%
  - 3-70-89%
  - 2 50 69%
  - 1 30 49%
  - 0 Below 29%

- 20. The overall quality of teaching-learning process in your institute is very good.
  - 4 -Strongly agree
  - 2-Agree
    - 2 Neutral
    - 1 Disagree
    - 0 Strongly disagree
  - 21. Give three observation / suggestions to improve the overall teaching learning experience in your institution.
    - a) Industrial Visits
    - b) Intell Experienced faculty.
    - c) Campus drives.

## National Assessment and Accreditation Council (NAAC) Student Satisfaction Survey Key Indicator - 2.7.1

### Under Criterion II of Teaching - Learning and Evaluation

### **Guidelines for Students**

NAAC (National Assessment and accreditation council) is conducting a Student Satisfaction Survey regarding Teaching – Learning and Evaluation, which will help to upgrade the quality in higher education. A student will have to respond to all the questions given in the following format with her/his sincere effort and thought. Her/his identity will not be revealed.

A) Please conf a)	irm this is Yes	,	nd only tin b) No	me you	answe	r this survey.	
B) Age: 21	C)	College N	lame: V(	PW			
D) Gender:	a) Female	<b>⊘</b> b) Ma	ale		c) Tra	nsgender	
The state of the s	e program nelor's torate		aster's		)	c) MPhil	
	ct area are		ntly pursu ommerce e) Othe	C	<b>-</b> )	c) Science	Ø

- All questions should be compulsorily attempted.
- Each question has five responses, choose the most appropriate one.
- The response to the qualitative question no. 21 is student's opportunity to give suggestions or improvements; she/he can also mention weaknesses of the institute here. (Kindly restrict your response to teaching learning process only)

## Student Satisfaction Survey on Teaching Learning Process

Following are questions for online student satisfaction survey regarding teaching learning process.

1						
1.	How much	of the	syllabus	was covered	in the c	lass?

4-85 to 100%

3 - 70 to 84%

2-55 to 69%

1-30 to 54%

0 -Below 30%

### 2. How well did the teachers prepare for the classes?

4-Thoroughly

3 - Satisfactorily

2 - Poorly

1 - Indifferently

0 - Won't teach at all

### 3. How well were the teachers able to communicate?

A - Always effective

3 - Sometimes effective

2 - Just satisfactorily

1- Generally ineffective

0- Very poor communication

### 4. The teacher's approach to teaching can best be described as

4-Excellent

3-Very good

2 - Good

1 - Fair

0-Poor

- 5. Fairness of the internal evaluation process by the teachers. 4 – Always fair ·3 - Usually fair 2 - Sometimes unfair 1 - Usually unfair 0- Unfair
- 6. Was your performance in assignments discussed with you? 4 - Every time 3 - Usually 2 - Occasionally/Sometimes 1 - Rarely 0-Never
- 7. The institute takes active interest in promoting internship, student exchange, field visit opportunities for students. A-Regularly 3 - Often
  - 2 Sometimes 1 - Rarely 0-Never
- 8. The teaching and mentoring process in your institution facilitates you in cognitive, social and emotional growth. A - Significantly
  - 3 Very well 2 - Moderately

  - 1 Marginally
  - 0-Not at all
- 9. The institution provides multiple opportunities to learn and grow.
  - A-Strongly agree
  - 3 Agree
  - 2 Neutral
  - 1 Disagree
  - 0- Strongly disagree

- 10. Teachers inform you about your expected competencies, course outcomes and programme outcomes. 4 - Every time 3 - Usually 2- Occasionally/Sometimes
- 11. Your mentor does a necessary follow-up with an assigned task to you. 4 - Every time
  - 3 Usually
  - 2 Occasionally/Sometimes
  - 1 Rarely 0 - I don't have a mentor
- 12. The teachers-illustrate the concepts through examples and applications.
  - 4 Every time
  - 3 Usually

1 - Rarely 0-Never

- 2 Occasionally/Sometimes
- 1-Rarely
- 0 Never
- 13. The teachers identify your strengths and encourage you with providing right level of challenges.
  - A-Fully
    - 3 Reasonably
    - 2 Partially
    - 1 Slightly
    - 0- Unable to
- 14. Teachers are able to identify your weaknesses and help you to overcome them.
  - 4 Every time
  - 2 Usually
  - 2 Occasionally/Sometimes
  - 1 Rarely
  - 0-Never

- 15. The institution makes effort to engage students in the monitoring, review and continuous quality improvement of the teaching learning process.
  - 4 Strongly agree
  - 3-Agree
  - 2 Neutral
  - 1 Disagree
  - 0 Strongly disagree
- 16. The institute/ teachers use student centric methods, such as experiential learning, participative learning and problem solving methodologies for enhancing learning experiences.
  - 4 To a great extent
  - 3-Moderate
  - 2 Some what
  - 1 Very little
  - 0 Not at all
- 17. Teachers encourage you to participate in extracurricular activities.
  - 4 Strongly agree
  - 3 Agree
  - 2 Neutral
  - 1 Disagree
  - 0 Strongly disagree
- 18. Efforts are made by the institute/ teachers to inculcate soft skills, life skills and employability skills to make you ready for the world of work.
  - 4- To a great extent
  - 3 Moderate
  - 2 Some what
  - 1 Very little
  - 0 Not at all
- What percentage of teachers use ICT tools such as LCD projector, Multimedia, etc. while teaching.
  - 4 Above 90%
  - 3-70-89%
  - 2 50 69%
  - 1 30 49%
  - 0 Below 29%

- 20. The overall quality of teaching-learning process in your institute is very good.

  4 Strongly agree
  3 Agree
  2 Neutral
  1 Disagree
  0 Strongly disagree
  - 21. Give three observation / suggestions to improve the overall teaching learning experience in your institution.
    - a) Industrial visit:
    - b)
    - c)

### **Guidelines for Students**

NAAC (National Assessment and accreditation council) is conducting a Student Satisfaction Survey regarding Teaching – Learning and Evaluation, which will help to upgrade the quality in higher education. A student will have to respond to all the questions given in the following format with her/his sincere effort and thought. Her/his identity will not be revealed.

A) Please confirm this is the first and only time you answer this survey.  a) Yes  b) No  C) College Name: vijaya institute of pharmaceut	fical sciences
B) Age: 21 C) College Name: Vijaya (NSTIFLITE O)	for women
D) Gender: a) Female ( b) Male	
E) What degree program are you pursuing now?  a) Bachelor's  b) Master's  c) MPhil  d) Doctorate  e) Other (	
F) What subject area are you currently pursuing?  a) Arts	

- All questions should be compulsorily attempted.
- Each question has five responses, choose the most appropriate one.
- The response to the qualitative question no. 21 is student's opportunity to give suggestions or improvements; she/he can also mention weaknesses of the institute here. (Kindly restrict your response to teaching learning process only)

## Student Satisfaction Survey on Teaching Learning Process

- 1. How much of the syllabus was covered in the class?
  - 4 85 to 100%
  - 3-70 to 84%
  - 2-55 to 69%
  - 1-30 to 54%
  - 0 -Below 30%
- 2. How well did the teachers prepare for the classes?
  - 4-Thoroughly
  - 3 Satisfactorily
  - 2 Poorly
  - 1 Indifferently
  - 0 Won't teach at all
- 3. How well were the teachers able to communicate?
  - 4 Always effective
    - 3 Sometimes effective
  - 2 Just satisfactorily
  - 1- Generally ineffective
  - 0- Very poor communication
- 4. The teacher's approach to teaching can best be described as
  - 4- Excellent
  - 3 Very good
  - 2 Good
  - 1 Fair
  - 0-Poor

- 5. Fairness of the internal evaluation process by the teachers.

  4 Always fair

  3 Usually fair

  2 Sometimes unfair

  1 Usually unfair

  0 Unfair
- 6. Was your performance in assignments discussed with you?

  4 Every time

  3 Usually

  2 Occasionally/Sometimes

  1 Rarely

  0- Never
- The institute takes active interest in promoting internship, student exchange, field visit opportunities for students.
   4 Regularly
   3 Often
  - 2 Sometimes 1 – Rarely 0– Never
- The teaching and mentoring process in your institution facilitates you in cognitive, social and emotional growth.
  - 4 Significantly
  - 3 Very well
  - 2 Moderately
  - 1 Marginally
  - 0-Not at all
- 9. The institution provides multiple opportunities to learn and grow.
  - ✓ Strongly agree
  - 3 Agree
  - 2 Neutral
  - 1 Disagree
  - 0- Strongly disagree

- 10. Teachers inform you about your expected competencies, course outcomes and programme outcomes.
  - 4 Every time
  - 3-Usually
  - 2- Occasionally/Sometimes
  - 1 Rarely
  - 0- Never
- 11. Your mentor does a necessary follow-up with an assigned task to you.
  - 4 Every time
  - 3 Usually
  - 2 Occasionally/Sometimes
  - 1 Rarely
  - 0 I don't have a mentor
- 12. The teachers illustrate the concepts through examples and applications.
  - 4 Every time
  - 3 Usually
  - 2 Occasionally/Sometimes
  - 1-Rarely
  - 0 Never
- 13. The teachers identify your strengths and encourage you with providing right level of challenges.
  - 4-Fully
  - 3 Reasonably
  - 2 Partially
  - 1 Slightly
  - 0- Unable to
- 14. Teachers are able to identify your weaknesses and help you to overcome them.
  - 4 Every time
  - 3 Usually
  - 2 Occasionally/Sometimes
  - 1 Rarely
  - 0 Never

- 15. The institution makes effort to engage students in the monitoring, review and continuous quality improvement of the teaching learning process.
  - 4 Strongly agree
  - 3-Agree
  - 2 Neutral
  - 1 Disagree
  - 0 Strongly disagree
- 16. The institute/ teachers use student centric methods, such as experiential learning, participative learning and problem solving methodologies for enhancing learning experiences.
  - 4 To a great extent
  - 3 Moderate
  - 2 Some what
  - 1 Very little
  - 0 Not at all
- 17. Teachers encourage you to participate in extracurricular activities.
  - 4 Strongly agree
  - 3-Agree
  - 2 Neutral
  - 1 Disagree
  - 0 Strongly disagree
- 18. Efforts are made by the institute/ teachers to inculcate soft skills, life skills and employability skills to make you ready for the world of work.
  - 4 To a great extent
  - 3 Moderate
  - 2 Some what
  - 1 Very little
  - 0 Not at all
- What percentage of teachers use ICT tools such as LCD projector, Multimedia, etc. while teaching.
  - 4 Above 90%
  - 3-70-89%
    - 2 50 69%
    - 1 30 49%
  - 0 Below 29%

在三

20. The overall quality of teaching-learning process in your institute is very good.

A-Strongly agree

- 3 Agree
- 2 Neutral
- 1 Disagree
- 0 Strongly disagree
- 21. Give three observation / suggestions to improve the overall teaching learning experience in your institution.

a) Industrial Visit
b) Egyperienced faculty.
c) Digital classes.

#### Guidelines for Students

NAAC (National Assessment and accreditation council) is conducting a Student Satisfaction Survey regarding Teaching – Learning and Evaluation, which will help to upgrade the quality in higher education. A student will have to respond to all the questions given in the following format with her/his sincere effort and thought. Her/his identity will not be revealed.

A) Please confirm this is the first and only time you answer this survey.  a) Yes   b) No	
B) Age: C) College Name: Vijaya Institute of	Pharmaceutical Sciences for women
D) Gender: a) Female (b) Male (c) Transgender	
E) What degree program are you pursuing now?  a) Bachelor's  b) Master's  c) MPhil  d) Doctorate  e) Other (	
F) What subject area are you currently pursuing?  a) Arts	

- · All questions should be compulsorily attempted.
- Each question has five responses, choose the most appropriate one.
- The response to the qualitative question no. 21 is student's opportunity to give suggestions or improvements; she/he can also mention weaknesses of the institute here. (Kindly restrict your response to teaching learning process only)

### Student Satisfaction Survey on Teaching Learning Process

- 1. How much of the syllabus was covered in the class?
  - 4 85 to 100%
  - 3-70 to 84%
  - 2-55 to 69%
  - 1-30 to 54%
  - 0 -Below 30%
- 2. How well did the teachers prepare for the classes?
  - 4 -Thoroughly
  - 3- Satisfactorily
  - 2 Poorly
  - 1 Indifferently
  - 0 Won't teach at all
- 3. How well were the teachers able to communicate?
  - 4 Always effective
  - √3 Sometimes effective
    - 2 Just satisfactorily
    - 1- Generally ineffective
    - 0- Very poor communication
- 4. The teacher's approach to teaching can best be described as
  - 4 Excellent
    - 3 Very good
    - 2 Good
  - 1 Fair
  - 0-Poor

- 5. Fairness of the internal evaluation process by the teachers.
  4 Always fair
  2 Usually fair
  2 Sometimes unfair
  1 Usually unfair
  0 Unfair
  6. Was your performance in assignments discussed with you?
  4 Every time
- 6. Was your performance in assignments discussed with your

  4 Every time

  3 Usually

  2 Occasionally/Sometimes

  1 Rarely

  0- Never
- The institute takes active interest in promoting internship, student exchange, field visit opportunities for students.
   4 Regularly
   3 Often
  - 2 Sometimes 1 – Rarely
  - 0- Never
- 8. The teaching and mentoring process in your institution facilitates you in cognitive, social and emotional growth.
  - 4 Significantly
  - 3-Very well
  - 2 Moderately
  - 1 Marginally
  - 0- Not at all
- 9. The institution provides multiple opportunities to learn and grow.
  - N-Strongly agree
    - 3 Agree
    - 2 Neutral
    - 1 Disagree
    - 0- Strongly disagree

10. Teachers inform you about your expected competencies	es, course outcomes and program	ime
outcomes.		
4 – Every time		
3-Usually		
2- Occasionally/Sometimes		
1 Rarely		1.
0- Never		

- 11. Your mentor does a necessary follow-up with an assigned task to you.

   Every time
  - 3 Usually
  - 2 Occasionally/Sometimes
  - 1 Rarely
  - 0 I don't have a mentor
- 12. The teachers illustrate the concepts through examples and applications.
  - 4- Every time
  - 3 Usually
  - 2 Occasionally/Sometimes
  - 1- Rarely
  - 0 Never
- 13. The teachers identify your strengths and encourage you with providing right level of challenges.
  - 4 Fully
  - 3- Reasonably
    - 2 Partially
    - 1 Slightly
    - 0- Unable to
- 14. Teachers are able to identify your weaknesses and help you to overcome them.
  - 4 Every time
  - 3-Usually
    - 2 Occasionally/Sometimes
    - 1 Rarely
    - 0 Never

- 15. The institution makes effort to engage students in the monitoring, review and continuous quality improvement of the teaching learning process.
  - 4 Strongly agree
  - 3-Agree
  - 2 Neutral
  - 1 Disagree
  - 0 Strongly disagree
- 16. The institute/ teachers use student centric methods, such as experiential learning, participative learning and problem solving methodologies for enhancing learning experiences.
  - 4 To a great extent
  - 43 Moderate
  - 2 Some what
  - 1 Very little
  - 0 Not at all
- 17. Teachers encourage you to participate in extracurricular activities.
  - 4 Strongly agree
  - 3-Agree
  - 2 Neutral
  - 1 Disagree
  - 0 Strongly disagree
- 18. Efforts are made by the institute/ teachers to inculcate soft skills, life skills and employability skills to make you ready for the world of work.
  - 4 To a great extent
  - 3-Moderate
  - 2 Some what
  - 1 Very little
  - 0 Not at all
- What percentage of teachers use ICT tools such as LCD projector, Multimedia, etc. while teaching.
  - 4 Above 90%
  - 3-70-89%
  - 2 50 69%
  - 1 30 49%
  - 0 Below 29%

KIS

- 20. The overall quality of teaching-learning process in your institute is very good.
  - 4-Strongly agree
  - 3 Agree
  - 2 Neutral
  - 1 Disagree
  - 0 Strongly disagree
  - 21. Give three observation / suggestions to improve the overall teaching learning experience in your institution.
    - a) Want Industrial Tour
      b) Digital learning
      c) Experienced faculty.

#### **Guidelines for Students**

NAAC (National Assessment and accreditation council) is conducting a Student Satisfaction Survey regarding Teaching – Learning and Evaluation, which will help to upgrade the quality in higher education. A student will have to respond to all the questions given in the following format with her/his sincere effort and thought. Her/his identity will not be revealed.

B) Age: C) College Name: Vijaya Institute of Max moureutical Scien  D) Gender: a) Female   b) Male   c) Transgender   for women.
D) Gender: -a) Female   b) Male   c) Transgender -   for comen.
E) What degree program are you pursuing now?  a) Bachelor's
F) What subject area are you currently pursuing?  a) Arts

- · All questions should be compulsorily attempted.
- Each question has five responses, choose the most appropriate one.
- The response to the qualitative question no. 21 is student's opportunity to give suggestions or improvements; she/he can also mention weaknesses of the institute here. (Kindly restrict your response to teaching learning process only)

## Student Satisfaction Survey on Teaching Learning Process

Following are questions for online student satisfaction survey regarding teaching learning process.

1.	How much	of the	syllabus	was	covered	in	the	class?
----	----------	--------	----------	-----	---------	----	-----	--------

A-85 to 100%

3 - 70 to 84%

2-55 to 69%

1-30 to 54%

0 -Below 30%

### 2. How well did the teachers prepare for the classes?

4-Thoroughly

3 - Satisfactorily

2 - Poorly

1 - Indifferently

0 - Won't teach at all

### 3. How well were the teachers able to communicate?

A-Always effective

3 - Sometimes effective

2 - Just satisfactorily

1-Generally ineffective

0- Very poor communication

### 4. The teacher's approach to teaching can best be described as

4- Excellent

3 - Very good

2 - Good

1 - Fair

0-Poor

	4 – Always fair
	3 – Usually fair
	2 – Sometimes unfair
	1 – Usually unfair
	0- Unfair
6.	Was your performance in assignments discussed with you?
	4 – Every time
	3 – Usually
	2 – Occasionally/Sometimes
	1 - Rarely
	0– Never
7.	The institute takes active interest in promoting internship, student exchange, field visit
	opportunities for students.
	4 – Regularly
	3 – Often
	2 – Sometimes
	1 – Rarely
	0– Never
8.	The teaching and mentoring process in your institution facilitates you in cognitive, social and
٠.	emotional growth.
	4 – Significantly
	3 – Very well
	2 – Moderately
	1 – Marginally
	0- Not at all
9.	The institution provides multiple opportunities to learn and grow.
	4 – Strongly agree
	3 – Agree
	2 – Neutral
	1 – Disagree
	0- Strongly disagree

5. Fairness of the internal evaluation process by the teachers.

10. Teachers inform you about your expected competencies, course outcomes.	outcomes and programme
A-Every time	
3 – Usually	
2- Occasionally/Sometimes	
1 – Rarely	
0 Never	
0– Never	

- 11. Your mentor does a necessary follow-up with an assigned task to you.

  A-Every time
  - 3 Usually
  - 2 Occasionally/Sometimes
  - 1 Rarely
  - 0 I don't have a mentor
- 12. The teachers illustrate the concepts through examples and applications.
  - 4 Every time
    - 3 Usually
    - 2 Occasionally/Sometimes
    - 1- Rarely
    - 0 Never
- 13. The teachers identify your strengths and encourage you with providing right level of challenges.
  - 4-Fully
    - 3 Reasonably
    - 2 Partially
    - 1 Slightly
    - 0- Unable to
- 14. Teachers are able to identify your weaknesses and help you to overcome them.
  - 4 Every time
    - 3 Usually
    - 2 Occasionally/Sometimes
    - 1 Rarely
    - 0 Never

- 15. The institution makes effort to engage students in the monitoring, review and continuous quality improvement of the teaching learning process.
  - 4 Strongly agree
  - 3 Agree
  - 2 Neutral
  - 1 Disagree
  - 0 Strongly disagree
- 16. The institute/ teachers use student centric methods, such as experiential learning, participative learning and problem solving methodologies for enhancing learning experiences.
  - 4 To a great extent
  - 3 Moderate
  - 2 Some what
  - 1 Very little
  - 0 Not at all
- 17. Teachers encourage you to participate in extracurricular activities.
  - √4 Strongly agree
    - 3 Agree
    - 2 Neutral
    - 1 Disagree
    - 0 Strongly disagree
- 18. Efforts are made by the institute/ teachers to inculcate soft skills, life skills and employability skills to make you ready for the world of work.
  - A To a great extent
    - 3 Moderate
    - 2 Some what
    - 1 Very little
    - 0 Not at all
- What percentage of teachers use ICT tools such as LCD projector, Multimedia, etc. while teaching.
  - 4 Above 90%
    - 3 70 89%
    - 2 50 69%
    - 1 30 49%
    - 0 Below 29%

2013

20. The overall quality of teaching-learning process in your institute is very good.

-Strongly agree
3 - Agree
2 - Neutral
1 - Disagree
0 - Strongly disagree

- 21. Give three observation / suggestions to improve the overall teaching learning experience in your institution.
  - a) We want Inductional tous.

b)

c)

#### **Guidelines for Students**

NAAC (National Assessment and accreditation council) is conducting a Student Satisfaction Survey regarding Teaching – Learning and Evaluation, which will help to upgrade the quality in higher education. A student will have to respond to all the questions given in the following format with her/his sincere effort and thought. Her/his identity will not be revealed.

A) Please confirm this is the first and only time you answer this survey.  a) Yes  b) No
B) Age: 20 C) College Name: Vijaya institute of Phasimaceutical Sciences for Wome
D) Gender: a) Female (b) Male c) Transgender
E) What degree program are you pursuing now?  a) Bachelor's  b) Master's  c) MPhil  d) Doctorate  e) Other (
F) What subject area are you currently pursuing?  a) Arts

- All questions should be compulsorily attempted.
- Each question has five responses, choose the most appropriate one.
- The response to the qualitative question no. 21 is student's opportunity to give suggestions or improvements; she/he can also mention weaknesses of the institute here. (Kindly restrict your response to teaching learning process only)

## Student Satisfaction Survey on Teaching Learning Process

- 1. How much of the syllabus was covered in the class?
  - -4-85 to 100%
    - 3 70 to 84%
    - 2-55 to 69%
    - 1-30 to 54%
    - 0-Below 30%
- 2. How well did the teachers prepare for the classes?
  - 4-Thoroughly
  - 3 Satisfactorily
  - 2 Poorly
  - 1 Indifferently
  - 0 Won't teach at all
- 3. How well were the teachers able to communicate?
  - 4 Always effective
    - 3 Sometimes effective
    - 2 Just satisfactorily
    - 1-Generally ineffective
    - 0- Very poor communication
- 4. The teacher's approach to teaching can best be described as
  - 4- Excellent
  - 3 Very good
  - 2-Good
  - 1 Fair
  - 0-Poor

- 5. Fairness of the internal evaluation process by the teachers.

  4 Always fair
  3 Usually fair
  2 Sometimes unfair
  1 Usually unfair
  0 Unfair
- 6. Was your performance in assignments discussed with you?

  4 Every time

  3 Usually

  2 Occasionally/Sometimes

  1 Rarely

  0- Never
- The institute takes active interest in promoting internship, student exchange, field visit opportunities for students.
   4 Regularly
   3 Often
  - 2 Sometimes 1 – Rarely
  - 0– Never
- The teaching and mentoring process in your institution facilitates you in cognitive, social and emotional growth.
   4 - Significantly
  - 2 Wery well
    2 Moderately
    1 Marginally
    - 1 Marginally
    - 0-Not at all
- 9. The institution provides multiple opportunities to learn and grow.
  - A Strongly agree
    - 3 Agree
    - 2 Neutral
    - 1 Disagree
    - 0-Strongly disagree

- 10. Teachers inform you about your expected competencies, course outcomes and programme outcomes.

  4 Every time
  3 Usually
  2- Occasionally/Sometimes
  1 Rarely
  0- Never
- 11. Your mentor does a necessary follow-up with an assigned task to you.

  4 Every time
  3 Usually
  2 Occasionally/Sometimes
  - 1 Rarely 0 - I don't have a mentor
- 12. The teachers illustrate the concepts through examples and applications.
  4 Every time
  3 Usually
  - 2 Occasionally/Sometimes 1– Rarely 0 – Never
- 13. The teachers identify your strengths and encourage you with providing right level of challenges.
  - 4 Fully
    - 3 Reasonably
    - 2 Partially
    - 1 Slightly
    - 0- Unable to
- 14. Teachers are able to identify your weaknesses and help you to overcome them.
  - 4 Every time
  - 3 Usually
  - 2 Occasionally/Sometimes
  - 1 Rarely
  - 0 Never

- 15. The institution makes effort to engage students in the monitoring, review and continuous quality improvement of the teaching learning process.
  - A Strongly agree
  - 3 Agree
  - 2 Neutral
  - 1 Disagree
  - 0 Strongly disagree
- 16. The institute/ teachers use student centric methods, such as experiential learning, participative learning and problem solving methodologies for enhancing learning experiences.
  - ✓- To a great extent
  - 3 Moderate
  - 2 Some what
  - 1 Very little
  - 0 Not at all
- 17. Teachers encourage you to participate in extracurricular activities.
  - 4 Strongly agree
  - 3 Agree
    - 2 Neutral
    - 1 Disagree
  - 0 Strongly disagree
- 18. Efforts are made by the institute/ teachers to inculcate soft skills, life skills and employability skills to make you ready for the world of work.
  - ✓ To a great extent
  - 3 Moderate
  - 2 Some what
  - 1 Very little
  - 0 Not at all
- 19. What percentage of teachers use ICT tools such as LCD projector, Multimedia, etc. while teaching.
  - 4 Above 90%
  - 3-70-89%
  - 2 50 69%
  - 1 30 49%
  - 0 Below 29%

- 20. The overall quality of teaching-learning process in your institute is very good.
  - 4 -Strongly agree
    - 3 Agree
    - 2 Neutral
    - 1 Disagree
    - 0 Strongly disagree
  - 21. Give three observation / suggestions to improve the overall teaching learning experience in your institution.
    - a) Experienced faculty
    - b) Industrial Visit
    - c) Job oppostunities

## National Assessment and Accreditation Council (NAAC) Student Satisfaction Survey Key Indicator - 2.7.1

### Under Criterion II of Teaching - Learning and Evaluation

#### **Guidelines for Students**

NAAC (National Assessment and accreditation council) is conducting a Student Satisfaction Survey regarding Teaching – Learning and Evaluation, which will help to upgrade the quality in higher education. A student will have to respond to all the questions given in the following format with her/his sincere effort and thought. Her/his identity will not be revealed.

A) Please confirm this is the first and only time you answer this survey.  a) Yes  b) No	1
a) Yes  b) No  B) Age: 20  C) College Name: Vijaya institute of flormaceutical Sciences for Wo  D) Gender: a) Female  b) Male  c) Transgender	men
D) Gender: a) Female (b) Male (c) Transgender	
E) What degree program are you pursuing now?  a) Bachelor's	
F) What subject area are you currently pursuing?  a) Arts	

- All questions should be compulsorily attempted.
- Each question has five responses, choose the most appropriate one.
- The response to the qualitative question no. 21 is student's opportunity to give suggestions or improvements; she/he can also mention weaknesses of the institute here. (Kindly restrict your response to teaching learning process only)

### Student Satisfaction Survey on Teaching Learning Process

- 1. How much of the syllabus was covered in the class?
  - 4 85 to 100%
  - 3 70 to 84%
  - 2-55 to 69%
  - 1-30 to 54%
  - 0 -Below 30%
- 2. How well did the teachers prepare for the classes?
  - 4 -Thoroughly
    - 3 Satisfactorily
    - 2 Poorly
    - 1 Indifferently
    - 0 Won't teach at all
- 3. How well were the teachers able to communicate?
- ✓ 4 Always effective
  - 3 Sometimes effective
  - 2 Just satisfactorily
  - 1- Generally ineffective
  - 0- Very poor communication
- 4. The teacher's approach to teaching can best be described as
  - 4- Excellent
    - 3 Very good
    - 2-Good
    - 1 Fair
    - 0-Poor

- 5. Fairness of the internal evaluation process by the teachers. 4 - Always fair 3 - Usually fair 2 - Sometimes unfair 1 - Usually unfair 0- Unfair 6. Was your performance in assignments discussed with you? 4 - Every time 3 - Usually 2 - Occasionally/Sometimes 1 - Rarely 0-Never 7. The institute takes active interest in promoting internship, student exchange, field visit opportunities for students. 4 - Regularly √3 – Often 2 - Sometimes 1 - Rarely 0-Never
- The teaching and mentoring process in your institution facilitates you in cognitive, social and emotional growth.
   4 Significantly
  - 3 Very well
  - 2 Moderately
  - 1 Marginally
  - 0-Not at all
- 9. The institution provides multiple opportunities to learn and grow.
  - √4 Strongly agree
    - 3 Agree
    - 2 Neutral
    - 1 Disagree
    - 0- Strongly disagree

- 10. Teachers inform you about your expected competencies, course outcomes and programme outcomes.

  4 Every time
  3 Usually
  2- Occasionally/Sometimes
  1 Rarely
  0- Never
- 11. Your mentor does a necessary follow-up with an assigned task to you.
   4 Every time
   3 Usually
  - 2 Occasionally/Sometimes
  - 1 Rarely 0 I don't have a mentor
- 12. The teachers illustrate the concepts through examples and applications.
  - 4 Every time
    - 3 Usually 2 – Occasionally/Sometimes
    - 1-Rarely
    - 0 Never
- 13. The teachers identify your strengths and encourage you with providing right level of challenges.
  - 4 Fully
    - 3 Reasonably
    - 2 Partially
    - 1 Slightly
    - 0- Unable to
- 14. Teachers are able to identify your weaknesses and help you to overcome them.
  - 4 Every time
    - 3 Usually
    - 2 Occasionally/Sometimes
    - 1 Rarely
    - 0 Never

- 15. The institution makes effort to engage students in the monitoring, review and continuous quality improvement of the teaching learning process.
  - 4 Strongly agree
    - 3 Agree
    - 2 Neutral
    - 1 Disagree
    - 0 Strongly disagree
- 16. The institute/ teachers use student centric methods, such as experiential learning, participative learning and problem solving methodologies for enhancing learning experiences.
  - 4 To a great extent
    - 3 Moderate
    - 2 Some what
    - 1 Very little
    - 0 Not at all
- 17. Teachers encourage you to participate in extracurricular activities.
  - 4 Strongly agree
    - 3 Agree
    - 2 Neutral
    - 1 Disagree
    - 0 Strongly disagree
- 18. Efforts are made by the institute/ teachers to inculcate soft skills, life skills and employability skills to make you ready for the world of work.
  - 4 To a great extent
    - 3 Moderate
    - 2 Some what
    - 1 Very little
    - 0 Not at all
- 19. What percentage of teachers use ICT tools such as LCD projector, Multimedia, etc. while teaching.
  - 4 Above 90%
  - $\sqrt{3} 70 89\%$ 
    - 2 50 69%
    - 1 30 49%
    - 0 Below 29%

**X3** 

- 20. The overall quality of teaching-learning process in your institute is very good.
  - 4 -Strongly agree
  - 3 Agree
  - 2 Neutral
  - 1 Disagree
  - 0 Strongly disagree
  - 21. Give three observation / suggestions to improve the overall teaching learning experience in your institution.
    - a) Job oppurtunities b) Industrial visit

## National Assessment and Accreditation Council (NAAC) Student Satisfaction Survey Key Indicator - 2.7.1 Under Criterion II of Teaching – Learning and Evaluation

#### **Guidelines for Students**

NAAC (National Assessment and accreditation council) is conducting a Student Satisfaction Survey regarding Teaching – Learning and Evaluation, which will help to upgrade the quality in higher education. A student will have to respond to all the questions given in the following format with her/his sincere effort and thought. Her/his identity will not be revealed.

A) Please confirm this is the first and only time you answer this survey.  a) Yes  b) No	
B) Age: 21 C) College Name: Vijaya Enstitute of 9 D) Gender: a) Female (b) Male (c) Transgender	Pharmaceutical science
D) Gender: a) Female (b) Male (c) Transgender	o for women
E) What degree program are you pursuing now?  a) Bachelor's	
F) What subject area are you currently pursuing?  a) Arts	<b>5</b>

- All questions should be compulsorily attempted.
- Each question has five responses, choose the most appropriate one.
- The response to the qualitative question no. 21 is student's opportunity to give suggestions or improvements; she/he can also mention weaknesses of the institute here. (Kindly restrict your response to teaching learning process only)

## Student Satisfaction Survey on Teaching Learning Process

- 1. How much of the syllabus was covered in the class?
  - 4-85 to 100%
  - 3 70 to 84%
  - 2-55 to 69%
  - 1-30 to 54%
  - 0-Below 30%
- 2. How well did the teachers prepare for the classes?
  - 4 Thoroughly
  - 3 Satisfactorily
    - 2 Poorly
    - 1 Indifferently
    - 0 Won't teach at all
- 3. How well were the teachers able to communicate?
  - 4 Always effective
    - 3 Sometimes effective
    - 2 Just satisfactorily
    - 1- Generally ineffective
    - 0- Very poor communication
- 4. The teacher's approach to teaching can best be described as
  - 4- Excellent
  - 3-Very good
  - 2-Good
  - 1 Fair
  - 0-Poor

5.	Fairness of the internal evaluation process by the teachers.
	A Always fair
	3 – Usually fair
	2 – Sometimes unfair
	1 – Usually unfair
	0- Unfair
6.	Was your performance in assignments discussed with you?
	4 – Every time
	3 – Usually
	2 - Occasionally/Sometimes
	1 – Rarely
	0- Never
	fold visit
7.	
	opportunities for students.
	4 – Regularly
	3-Often
	2 – Sometimes
	1 – Rarely
	0– Never
8.	The teaching and mentoring process in your institution facilitates you in cognitive, social and
	emotional growth.
	4 – Significantly
	3-Very well
	2 – Moderately
	1 – Marginally
	0– Not at all
9	. The institution provides multiple opportunities to learn and grow.
	4 – Strongly agree
	3 – Agree
	2 – Neutral
	1 – Disagree
	0- Strongly disagree

outcom	S.	
	A – Every time	
	3 – Usually	
	2- Occasionally/Sometimes	
	1 - Rarely	
	0- Never	
	entor does a necessary follow-up with an assigned task to you.	
	A – Every time	
	3 – Usually	
	2 – Occasionally/Sometimes	
	1 – Rarely	
	0 – I don't have a mentor	
12. The tead	thers illustrate the concepts through examples and applications.	
	A – Every time	
	3 – Usually	
	2 – Occasionally/Sometimes	
	1- Rarely	
	0 – Never	
13. The tea	chers identify your strengths and encourage you with providing right level of	
	4-Fully	
	3 – Reasonably	
	2 – Partially	
	1 – Slightly	
	0- Unable to	
14 Teache	rs are able to identify your weaknesses and help you to overcome them.	
	4 – Every time	
6	3 – Usually	
	2 – Occasionally/Sometimes	
	1 - Rarely	

0 - Never

10. Teachers inform you about your expected competencies, course outcomes and programme

- 15. The institution makes effort to engage students in the monitoring, review and continuous quality improvement of the teaching learning process.
  - 4-Strongly agree
  - 3 Agree
  - 2 Neutral
  - 1 Disagree
  - 0 Strongly disagree
- 16. The institute/ teachers use student centric methods, such as experiential learning, participative learning and problem solving methodologies for enhancing learning experiences.
  - 4 To a great extent
  - 3 Moderate
  - 2 Some what
  - 1 Very little
  - 0 Not at all
- 17. Teachers encourage you to participate in extracurricular activities.
  - 4 Strongly agree
    - 3 Agree
    - 2 Neutral
    - 1 Disagree
    - 0 Strongly disagree
- 18. Efforts are made by the institute/ teachers to inculcate soft skills, life skills and employability skills to make you ready for the world of work.
  - 4 To a great extent
    - 3 Moderate
    - 2 Some what
    - 1 Very little
    - 0 Not at all
- What percentage of teachers use ICT tools such as LCD projector, Multimedia, etc. while teaching.
  - 4 Above 90%
  - 3-70-89%
  - 2 50 69%
  - 1 30 49%
  - 0 Below 29%

20. The overall quality of teaching-learning process in your institute is very good.

4-Strongly agree

- 3 Agree
- 2 Neutral
- 1 Disagree
- 0 Strongly disagree
- 21. Give three observation / suggestions to improve the overall teaching learning experience in your institution.

a) Industrial visit.

c)

# National Assessment and Accreditation Council (NAAC) Student Satisfaction Survey Key Indicator - 2.7.1 Under Criterion II of Teaching – Learning and Evaluation

#### **Guidelines for Students**

NAAC (National Assessment and accreditation council) is conducting a Student Satisfaction Survey regarding Teaching – Learning and Evaluation, which will help to upgrade the quality in higher education. A student will have to respond to all the questions given in the following format with her/his sincere effort and thought. Her/his identity will not be revealed.

A) Please confirm this is the first and only time you answer this survey  a) Yes  b) No	
B) Age: 20 C) College Name: Vijaya Institute	of pharmoceutical science
D) Gender: a) Female  b) Male  c) Transgender	
E) What degree program are you pursuing now?  a) Bachelor's  b) Master's  c) MPhil  d) Doctorate  e) Other (	
F) What subject area are you currently pursuing?  a) Arts	

- All questions should be compulsorily attempted.
- Each question has five responses, choose the most appropriate one.
- The response to the qualitative question no. 21 is student's opportunity to give suggestions or improvements; she/he can also mention weaknesses of the institute here. (Kindly restrict your response to teaching learning process only)

### Student Satisfaction Survey on Teaching Learning Process

- 1. How much of the syllabus was covered in the class?
  - 4 85 to 100%
  - 3-70 to 84%
    - 2-55 to 69%
    - 1-30 to 54%
    - 0 -Below 30%
- 2. How well did the teachers prepare for the classes?
  - 4-Thoroughly
  - 3 Satisfactorily
  - 2 Poorly
  - 1 Indifferently
  - 0 Won't teach at all
- 3. How well were the teachers able to communicate?
  - 4 Always effective
  - 3 Sometimes effective
  - 2 Just satisfactorily
  - 1- Generally ineffective
  - 0- Very poor communication
- 4. The teacher's approach to teaching can best be described as
  - 4- Excellent
  - 3-Very good
  - 2 Good
  - 1 Fair
  - 0-Poor

- 5. Fairness of the internal evaluation process by the teachers. 4 - Always fair 3 Usually fair 2 - Sometimes unfair 1 - Usually unfair 0-Unfair
- 6. Was your performance in assignments discussed with you? 4 - Every time 3 - Usually 2-Occasionally/Sometimes 1 - Rarely
- 7. The institute takes active interest in promoting internship, student exchange, field visit opportunities for students. 4 - Regularly 3-Often
  - 2 Sometimes 1 - Rarely 0-Never

0-Never

- 8. The teaching and mentoring process in your institution facilitates you in cognitive, social and emotional growth. 4 - Significantly
  - 3 Very well 2 - Moderately 1 - Marginally

  - 0-Not at all
- 9. The institution provides multiple opportunities to learn and grow.
  - 4 Strongly agree
  - 3-Agree
  - 2 Neutral
  - 1 Disagree
  - 0-Strongly disagree

<ol> <li>Teachers inform you about your expected competencies, course outcomes.</li> </ol>	es and programme
4 – Every time	
3 Usually	
2- Occasionally/Sometimes	
1 – Rarely	1
0 Never	

- 11. Your mentor does a necessary follow-up with an assigned task to you.
  - 4 Every time
  - 3 Usually
  - 2-Occasionally/Sometimes
  - 1 Rarely
  - 0 I don't have a mentor
- 12. The teachers illustrate the concepts through examples and applications.
  - A-Every time
  - 3 Usually
  - 2 Occasionally/Sometimes
  - 1- Rarely
  - 0 Never
- 13. The teachers identify your strengths and encourage you with providing right level of challenges.
  - 4 Fully
  - 3 Reasonably
  - 2-Partially
  - 1 Slightly
  - 0- Unable to
- 14. Teachers are able to identify your weaknesses and help you to overcome them.
  - 4 Every time
  - 3 Usually
  - 2 Occasionally/Sometimes
  - 1-Rarely
  - 0 Never

- 15. The institution makes effort to engage students in the monitoring, review and continuous quality improvement of the teaching learning process.
  - 4 Strongly agree
  - 3 Agree
  - 2 Neutral
  - 1 Disagree
  - 0 Strongly disagree
- 16. The institute/ teachers use student centric methods, such as experiential learning, participative learning and problem solving methodologies for enhancing learning experiences.
  - 4 To a great extent
  - 3 Moderate
  - 2 Some what
  - 1 Very little
  - 0 Not at all
- 17. Teachers encourage you to participate in extracurricular activities.
  - 4 Strongly agree
  - 3 Agree
  - 2 Neutral
  - 1 Disagree
  - 0 Strongly disagree
- 18. Efforts are made by the institute/ teachers to inculcate soft skills, life skills and employability skills to make you ready for the world of work.
  - 4-To a great extent
    - 3 Moderate
    - 2 Some what
  - 1 Very little
  - 0 Not at all
- What percentage of teachers use ICT tools such as LCD projector, Multimedia, etc. while teaching.
  - 4 Above 90%
  - 3 70 89%
  - 2 50 69%
  - 1 30 49%
  - 0 Below 29%

- 20. The overall quality of teaching-learning process in your institute is very good.

  4 -Strongly agree

  3 Agree
  - 2 Neutral
  - 1 Disagree
  - 0 Strongly disagree
  - 21. Give three observation / suggestions to improve the overall teaching learning experience in your institution.
    - a) Industrial Visit.
    - b)
    - c)

## National Assessment and Accreditation Council (NAAC) Student Satisfaction Survey Key Indicator - 2.7.1

## Under Criterion II of Teaching - Learning and Evaluation

#### **Guidelines for Students**

NAAC (National Assessment and accreditation council) is conducting a Student Satisfaction Survey regarding Teaching – Learning and Evaluation, which will help to upgrade the quality in higher education. A student will have to respond to all the questions given in the following format with her/his sincere effort and thought. Her/his identity will not be revealed.

nen

- All questions should be compulsorily attempted.
- Each question has five responses, choose the most appropriate one.
- The response to the qualitative question no. 21 is student's opportunity to give suggestions or improvements; she/he can also mention weaknesses of the institute here. (Kindly restrict your response to teaching learning process only)

## Student Satisfaction Survey on Teaching Learning Process

Following are questions for online student satisfaction survey regarding teaching learning process.

1. How much of the syllabus w	was covered in the class?
-------------------------------	---------------------------

4 - 85 to 100%

3-70 to 84%

2-55 to 69%

1-30 to 54%

0-Below 30%

## 2. How well did the teachers prepare for the classes?

4-Thoroughly

3 - Satisfactorily

2 - Poorly

1 - Indifferently

0 - Won't teach at all

## 3. How well were the teachers able to communicate?

A-Always effective

3 - Sometimes effective

2 - Just satisfactorily

1- Generally ineffective

0- Very poor communication

## 4. The teacher's approach to teaching can best be described as

4- Excellent

3-Very good

2 - Good

1 - Fair

0- Poor

- 5. Fairness of the internal evaluation process by the teachers.

  4 Always fair
  3 Usually fair
  2 Sometimes unfair
  1 Usually unfair
  0 Unfair
- 6. Was your performance in assignments discussed with you?

  .4 Every time
  .3 Usually
  2 Occasionally/Sometimes
  1 Rarely
  0- Never
- The institute takes active interest in promoting internship, student exchange, field visit opportunities for students.
   4 Regularly
   3 Often
  - 2 Sometimes 1 – Rarely 0– Never
- 8. The teaching and mentoring process in your institution facilitates you in cognitive, social and emotional growth.

4 - Significantly

3 - Very well

2/- Moderately

1 - Marginally

0-Not at all

9. The institution provides multiple opportunities to learn and grow.

4 - Strongly agree

3/- Agree

2 - Neutral

1 - Disagree

0-Strongly disagree

- 10. Teachers inform you about your expected competencies, course outcomes and programme outcomes.

  4 Every time
  3 Usually
  2- Occasionally/Sometimes
  1 Rarely
- 11. Your mentor does a necessary follow-up with an assigned task to you.

  4—Every time

  3—Usually
  - 2 Occasionally/Sometimes
    1 Rarely
  - 0 I don't have a mentor
- 12. The teachers illustrate the concepts through examples and applications.
  - 4 Every time
  - 3 Usually

0-Never

- 2 Occasionally/Sometimes
- 1-Rarely
- 0 Never
- 13. The teachers identify your strengths and encourage you with providing right level of challenges.
  - 4 Fully
  - 3 Reasonably
  - 2-Partially
  - 1 Slightly
  - 0- Unable to
- 14. Teachers are able to identify your weaknesses and help you to overcome them.
  - 4 Every time
  - 3 Usually
  - 2-Occasionally/Sometimes
  - 1 Rarely
  - 0 Never

- 15. The institution makes effort to engage students in the monitoring, review and continuous quality improvement of the teaching learning process.
  - 4 Strongly agree
  - 3 Agree
  - 2 Neutral
  - 1 Disagree
  - 0 Strongly disagree
- 16. The institute/ teachers use student centric methods, such as experiential learning, participative learning and problem solving methodologies for enhancing learning experiences.
  - 4 To a great extent
  - 3- Moderate
    - 2 Some what
    - 1 Very little
  - 0 Not at all
- 17. Teachers encourage you to participate in extracurricular activities.
  - 4 Strongly agree
  - 3-Agree
  - 2 Neutral
  - 1 Disagree
  - 0 Strongly disagree
- 18. Efforts are made by the institute/ teachers to inculcate soft skills, life skills and employability skills to make you ready for the world of work.
  - 4 To a great extent
  - 3 Moderate
  - 2 Some what
  - 1 Very little
  - 0 Not at all
- What percentage of teachers use ICT tools such as LCD projector, Multimedia, etc. while teaching.
  - 4 Above 90%
  - 3-70-89%
  - 2-50-69%
  - 1 30 49%
  - 0 Below 29%

经等

- 20. The overall quality of teaching-learning process in your institute is very good.
  - 4 -Strongly agree
  - 3 Agree
  - 2 Neutral
    - 1 Disagree
    - 0 Strongly disagree
  - 21. Give three observation / suggestions to improve the overall teaching learning experience in your institution.
    - a) Industrial visit.
      b) Industrial visit.

c)

# National Assessment and Accreditation Council (NAAC) Student Satisfaction Survey Key Indicator - 2.7.1 Under Criterion II of Teaching – Learning and Evaluation

#### **Guidelines for Students**

NAAC (National Assessment and accreditation council) is conducting a Student Satisfaction Survey regarding Teaching – Learning and Evaluation, which will help to upgrade the quality in higher education. A student will have to respond to all the questions given in the following format with her/his sincere effort and thought. Her/his identity will not be revealed.

A) Please confirm this is the first and only time you answer this survey.  a) Yes  b) No	0
a) Yes b) No D  B) Age: 20 C) College Name: Vibyo INSTITUTE OF PHARAM CENTICO Sciences 18 work	nev
D) Gender: a) Female (b) Male (c) Transgender	
E) What degree program are you pursuing now?  a) Bachelor's	
F) What subject area are you currently pursuing?  a) Arts	

- All questions should be compulsorily attempted.
- Each question has five responses, choose the most appropriate one.
- The response to the qualitative question no. 21 is student's opportunity to give suggestions or improvements; she/he can also mention weaknesses of the institute here. (Kindly restrict your response to teaching learning process only)

## Student Satisfaction Survey on Teaching Learning Process

- 1. How much of the syllabus was covered in the class?
  - 4-85 to 100%
  - 3 70 to 84%
  - 2-55 to 69%
  - 1-30 to 54%
  - 0 -Below 30%
- 2. How well did the teachers prepare for the classes?
  - 4-Thoroughly
  - 3 Satisfactorily
  - 2 Poorly
  - 1 Indifferently
  - 0 Won't teach at all
- 3. How well were the teachers able to communicate?
  - 4-Always effective
  - 3 Sometimes effective
  - 2 Just satisfactorily
  - 1- Generally ineffective
  - 0- Very poor communication
- 4. The teacher's approach to teaching can best be described as
  - 4- Excellent
  - 3 Very good
  - 2 Good
  - 1 Fair
  - 0-Poor

- 5. Fairness of the internal evaluation process by the teachers. 4 – Always fair 3 - Usually fair 2 - Sometimes unfair 1 - Usually unfair 0- Unfair 6. Was your performance in assignments discussed with you? 4-Every time 3 - Usually 2 - Occasionally/Sometimes
- 1 Rarely 0- Never
- 7. The institute takes active interest in promoting internship, student exchange, field visit opportunities for students. 4 - Regularly 3 - Often
  - 2 Sometimes 1 - Rarely
  - 0-Never
- 8. The teaching and mentoring process in your institution facilitates you in cognitive, social and emotional growth.
  - 4—Significantly
  - 3 Very well
  - 2 Moderately
  - 1 Marginally
  - 0-Not at all
- 9. The institution provides multiple opportunities to learn and grow.
  - 4-Strongly agree
  - 3 Agree
  - 2 Neutral
  - 1 Disagree
  - 0- Strongly disagree

10. Teachers inform you about your expecte outcomes.	ed competencies	s, course outco	omes and pro	ogramme
4 – Every time				
3—Usually				
2- Occasionally/Sometimes				·
1 – Rarely				1.
0– Never			-	
11. Your mentor does a necessary follow-up v  4 - Every time  3 - Usually  2 - Occasionally/Sometimes  1 - Rarely  0 - I don't have a mentor	vith an assigned t	task to you.		
12. The teachers illustrate the concepts throug	h examples and a	applications.		
4 – Every time				
3 – Usually				
2 - Occasionally/Sometimes				1

13. The teachers identify your strengths and encourage you with providing right level of challenges.

4-Fully

1- Rarely 0 - Never

3 - Reasonably

2 - Partially

1 - Slightly

0- Unable to

14. Teachers are able to identify your weaknesses and help you to overcome them.

4 – Every time

3-Usually

2 - Occasionally/Sometimes

1 - Rarely

0 - Never

影

- 15. The institution makes effort to engage students in the monitoring, review and continuous quality improvement of the teaching learning process.
  - 4 Strongly agree
  - 3 Agree
  - 2 Neutral
  - 1 Disagree
  - 0 Strongly disagree
- 16. The institute/ teachers use student centric methods, such as experiential learning, participative learning and problem solving methodologies for enhancing learning experiences.
  - 4 To a great extent
  - 3 Moderate
  - 2 Some what
  - 1 Very little
  - 0 Not at all
- 17. Teachers encourage you to participate in extracurricular activities.
  - 4-Strongly agree
  - 3 Agree
  - 2 Neutral
  - 1 Disagree
  - 0 Strongly disagree
- 18. Efforts are made by the institute/ teachers to inculcate soft skills, life skills and employability skills to make you ready for the world of work.
  - 4 To a great extent
  - 3 Moderate
  - 2 Some what
  - 1 Very little
  - 0 Not at all
- What percentage of teachers use ICT tools such as LCD projector, Multimedia, etc. while teaching.
  - 4 Above 90%
  - 3-70-89%
  - 2 50 69%
  - 1 30 49%
  - 0 Below 29%

20. The overall quality of teaching-learning process in your institute is very good.

4-Strongly agree

- 3 Agree
- 2 Neutral
- 1 Disagree
- 0 Strongly disagree
- 21. Give three observation / suggestions to improve the overall teaching learning experience in your institution.
  - Entermeship training
    Industrial-visit a)
  - b)
  - c)

# National Assessment and Accreditation Council (NAAC) Student Satisfaction Survey Key Indicator - 2.7.1 Under Criterion II of Teaching – Learning and Evaluation

#### **Guidelines for Students**

NAAC (National Assessment and accreditation council) is conducting a Student Satisfaction Survey regarding Teaching – Learning and Evaluation, which will help to upgrade the quality in higher education. A student will have to respond to all the questions given in the following format with her/his sincere effort and thought. Her/his identity will not be revealed.

A) Please confirm this is the first and only time you answer this survey.  a) Yes  b) No	
B) Age: 22 C) College Name: vijaya institute OF	Pharmaceuticals to women
D) Gender: a) Female (b) Male (c) Transgender	
E) What degree program are you pursuing now?  a) Bachelor's  b) Master's  c) MPhil  d) Doctorate  e) Other (	
F) What subject area are you currently pursuing?  a) Arts	

- · All questions should be compulsorily attempted.
- Each question has five responses, choose the most appropriate one.
- The response to the qualitative question no. 21 is student's opportunity to give suggestions or improvements; she/he can also mention weaknesses of the institute here. (Kindly restrict your response to teaching learning process only)

## Student Satisfaction Survey on Teaching Learning Process

- 1. How much of the syllabus was covered in the class?
  - 4 85 to 100%
  - 3-70 to 84%
  - 2-55 to 69%
  - 1-30 to 54%
  - 0 -Below 30%
- 2. How well did the teachers prepare for the classes?
  - 4 -Thoroughly
  - 3-Satisfactorily
  - 2 Poorly
  - 1 Indifferently
  - 0 Won't teach at all
- 3. How well were the teachers able to communicate?
  - 4 Always effective
  - 3 Sometimes effective
  - -2 Just satisfactorily
  - 1- Generally ineffective
  - 0- Very poor communication
- 4. The teacher's approach to teaching can best be described as
  - 4 Excellent
  - 3 Very good
  - 2 Good
  - 1 Fair
  - 0-Poor

- 5. Fairness of the internal evaluation process by the teachers.
  4 Always fair
  3 Usually fair
  2 Sometimes unfair
  1 Usually unfair
  0 Unfair
  6. Was your performance in assignments discussed with you?
- 6. Was your performance in assignments discussed with you?

  4 Every time

  3 Usually

  2 Occasionally/Sometimes

  1 Rarely
- The institute takes active interest in promoting internship, student exchange, field visit
  opportunities for students.
   4 Regularly
  - 3 Often
    2 Sometimes
  - Rarely
    0-Never

0-Never

- 8. The teaching and mentoring process in your institution facilitates you in cognitive, social and emotional growth.
  - 4 Significantly
  - 3 Very well
  - 2-Moderately
  - 1 Marginally
  - 0-Not at all
- 9. The institution provides multiple opportunities to learn and grow.
  - 4 Strongly agree
  - 3 Agree
  - 2-Neutral
  - 1 Disagree
  - 0- Strongly disagree

- 10. Teachers inform you about your expected competencies, course outcomes and programme outcomes.
  - 4 Every time
  - 3 Usually
  - 2-Occasionally/Sometimes
  - 1 Rarely
  - 0-Never
- 11. Your mentor does a necessary follow-up with an assigned task to you.
  - 4 Every time
  - 3-Usually
  - 2 Occasionally/Sometimes
  - 1 Rarely
  - 0 I don't have a mentor
- 12. The teachers illustrate the concepts through examples and applications.
  - 4 Every time
  - 3 Usually
  - 2 Occasionally/Sometimes
  - 1- Rarely
  - 0 Never
- 13. The teachers identify your strengths and encourage you with providing right level of challenges.
  - 4 Fully
  - 3 Reasonably
  - 2—Partially
  - 1 Slightly
  - 0- Unable to
- 14. Teachers are able to identify your weaknesses and help you to overcome them.
  - 4 Every time
  - 3 Usually
  - 2 Occasionally/Sometimes
  - 1 Rarely
  - 0-Never

- 15. The institution makes effort to engage students in the monitoring, review and continuous quality improvement of the teaching learning process.
  - 4 Strongly agree
  - 3-Agree
  - 2 Neutral
  - 1 Disagree
  - 0 Strongly disagree
- 16. The institute/ teachers use student centric methods, such as experiential learning, participative learning and problem solving methodologies for enhancing learning experiences.
  - 4 To a great extent
  - 3 Moderate
  - 2 Some what
  - 1 Very little
  - 0 Not at all
- 17. Teachers encourage you to participate in extracurricular activities.
  - 4 Strongly agree
  - 3 Agree
  - 2 Neutral
  - 1 Disagree
  - 0 Strongly disagree
- 18. Efforts are made by the institute/ teachers to inculcate soft skills, life skills and employability skills to make you ready for the world of work.
  - 4 To a great extent
  - 3 Moderate
  - 2 Some what
  - 1 Very little
  - 0 Not at all
- What percentage of teachers use ICT tools such as LCD projector, Multimedia, etc. while teaching.
  - 4 Above 90%
  - 3-70-89%
  - 2 50 69%
  - 1 30 49%
  - 0 Below 29%

- 20. The overall quality of teaching-learning process in your institute is very good.
  - 4 –Strongly agree
  - 3-Agree
    - 2 Neutral
    - 1 Disagree
    - 0 Strongly disagree
  - 21. Give three observation / suggestions to improve the overall teaching learning experience in your institution.
    - a) Some topics needs digital teaching.
    - b)
    - c)

#### **Guidelines for Students**

NAAC (National Assessment and accreditation council) is conducting a Student Satisfaction Survey regarding Teaching – Learning and Evaluation, which will help to upgrade the quality in higher education. A student will have to respond to all the questions given in the following format with her/his sincere effort and thought. Her/his identity will not be revealed.

A) Please confirm this is the first and only time you answer this survey  a) Yes  b) No	
B) Age: 22 C) College Name: Vijaya Institute of	pharmoceotical Sciences
D) Gender: a) Female b) Male c) Transgender	D
E) What degree program are you pursuing now?  a) Bachelor's  b) Master's  c) MPhil  d) Doctorate  e) Other (	I WINDOWS WEEK TO THE STATE OF
F) What subject area are you currently pursuing?  a) Arts	⊌

- · All questions should be compulsorily attempted.
- Each question has five responses, choose the most appropriate one.
- The response to the qualitative question no. 21 is student's opportunity to give suggestions or improvements; she/he can also mention weaknesses of the institute here. (Kindly restrict your response to teaching learning process only)

# Student Satisfaction Survey on Teaching Learning Process

Following are questions for online student satisfaction survey regarding teaching learning process.

1. How much of the syllabus was covered in the class?

A-85 to 100%

3 - 70 to 84%

2-55 to 69%

1-30 to 54%

0-Below 30%

2. How well did the teachers prepare for the classes?

4 - Thoroughly

3/ Satisfactorily

2 - Poorly

1 – Indifferently

0 - Won't teach at all

3. How well were the teachers able to communicate?

4 - Always effective

3 - Sometimes effective

2 - Just satisfactorily

1- Generally ineffective

0- Very poor communication

4. The teacher's approach to teaching can best be described as

4- Excellent

√- Very good

2 - Good

1 - Fair

0-Poor

- 5. Fairness of the internal evaluation process by the teachers.
  4 Always fair
  2 Usually fair
  2 Sometimes unfair
  1 Usually unfair
  0 Unfair
  6. Was your performance in assignments discussed with you?
- 6. Was your performance in assignments discussed with you?

  4 Every time

  3 Usually

  2 Occasionally/Sometimes

  1 Rarely

  0 Never
- The institute takes active interest in promoting internship, student exchange, field visit opportunities for students.
   4 Regularly
   3 Often
  - ✓ Sometimes1 Rarely0 Never
- The teaching and mentoring process in your institution facilitates you in cognitive, social and emotional growth.
   4 - Significantly
  - 3 Very well 2 – Moderately 1 – Marginally
  - 0-Not at all
- 9. The institution provides multiple opportunities to learn and grow.
  - 4 Strongly agree
  - 3 Agree
  - 2/- Neutral
  - 1 Disagree
  - 0- Strongly disagree

10. Teachers in outcomes.	form you about your expected competencies, course outcomes and programme	
	- Every time - Usually	
2-	Occasionally/Sometimes	
	- Rarely	
0-	Never	

- 11. Your mentor does a necessary follow-up with an assigned task to you.
  - 4 Every time
  - 3 Usually
  - 2-Occasionally/Sometimes
    - 1 Rarely
  - 0 I don't have a mentor
- 12. The teachers illustrate the concepts through examples and applications.
  - 4 Every time
  - 3-Usually
  - 2 Occasionally/Sometimes
  - 1-Rarely
  - 0 Never
- 13. The teachers identify your strengths and encourage you with providing right level of challenges.
  - 4 Fully
  - 2- Reasonably
  - 2 Partially
  - 1 Slightly
  - 0- Unable to
- 14. Teachers are able to identify your weaknesses and help you to overcome them.
  - 4 Every time
  - 3 Usually
  - 2 Occasionally/Sometimes
  - 1 Rarely
  - 0 Never

- 15. The institution makes effort to engage students in the monitoring, review and continuous quality improvement of the teaching learning process.
  - 4 Strongly agree
  - 3 Agree
  - 2/Neutral
  - 1 Disagree
  - 0 Strongly disagree
- 16. The institute/ teachers use student centric methods, such as experiential learning, participative learning and problem solving methodologies for enhancing learning experiences.
  - 4 To a great extent
  - 3- Moderate
  - 2 Some what
  - 1 Very little
  - 0 Not at all
- 17. Teachers encourage you to participate in extracurricular activities.
  - 4 Strongly agree
  - 3-Agree
  - 2 Neutral
  - 1 Disagree
  - 0 Strongly disagree
- 18. Efforts are made by the institute/ teachers to inculcate soft skills, life skills and employability skills to make you ready for the world of work.
  - 4 To a great extent
  - 3- Moderate
  - 2 Some what
  - 1 Very little
  - 0 Not at all
- 19. What percentage of teachers use ICT tools such as LCD projector, Multimedia, etc. while teaching.
  - 4 Above 90%
  - 3 70 89%
  - 2-50-69%
  - 1-30-49%
  - 0 Below 29%

**MS** 

in your institution.	
,	
a)	
b) i	
c)	
	• 10.36 W/ • 11
	#F
	· · · · · · · · · · · · · · · · · · ·

20. The overall quality of teaching-learning process in your institute is very good.

4 -Strongly agree

0 - Strongly disagree

% – Agree 2 – Neutral 1 – Disagree

#### **Guidelines for Students**

NAAC (National Assessment and accreditation council) is conducting a Student Satisfaction Survey regarding Teaching – Learning and Evaluation, which will help to upgrade the quality in higher education. A student will have to respond to all the questions given in the following format with her/his sincere effort and thought. Her/his identity will not be revealed.

A) Please confirm this is the first and only time you answer this survey.  a) Yes  b) No  B) Age: 21  C) College Name: Vijaya Institute of Pharmace utical sciences for women
D) Gender: a) Female ( b) Male ( c) Transgender
E) What degree program are you pursuing now?  a) Bachelor's  b) Master's  c) MPhil  d) Doctorate  e) Other (
F) What subject area are you currently pursuing?  a) Arts

- All questions should be compulsorily attempted.
- Each question has five responses, choose the most appropriate one.
- The response to the qualitative question no. 21 is student's opportunity to give suggestions or improvements; she/he can also mention weaknesses of the institute here. (Kindly restrict your response to teaching learning process only)

## Student Satisfaction Survey on Teaching Learning Process

Following are questions for online student satisfaction survey regarding teaching learning process.

- 1. How much of the syllabus was covered in the class?
  - 4 85 to 100%
  - 3 70 to 84%
  - 2-55 to 69%
  - 1-30 to 54%
  - 0 -Below 30%
- 2. How well did the teachers prepare for the classes?
  - 4 -Thoroughly
  - 3-Satisfactorily
  - 2 Poorly
  - 1 Indifferently
  - 0 Won't teach at all
- 3. How well were the teachers able to communicate?
  - 4 Always effective
  - 3 Sometimes effective
  - 2 Just satisfactorily
  - 1- Generally ineffective
  - 0- Very poor communication
- 4. The teacher's approach to teaching can best be described as
  - 4- Excellent
  - 3 Very good
  - 2 Good
  - 1 Fair
  - 0-Poor

- 5. Fairness of the internal evaluation process by the teachers.

  4 Always fair

  3 Usually fair

  2 Sometimes unfair

  1 Usually unfair

  0 Unfair
- 6. Was your performance in assignments discussed with you?

  4 Every time
  3 Usually
  2 Occasionally/Sometimes
  1 Rarely
- The institute takes active interest in promoting internship, student exchange, field visit opportunities for students.
   4 Regularly
   3 Often
  - 2 Sometimes 1 – Rarely
  - 1 Rarely 0– Never

0-Never

- 8. The teaching and mentoring process in your institution facilitates you in cognitive, social and emotional growth.
  - 4 Significantly
  - 3 Very well
  - 2-Moderately
  - 1 Marginally
  - 0- Not at all
- 9. The institution provides multiple opportunities to learn and grow.
  - 4 -- Strongly agree
  - → Agree
  - 2 Neutral
  - 1 Disagree
  - 0-Strongly disagree

10 Table is fam.		a autaamaa an	l programma
10. Teachers inform you about your expected	competencies, cours	e outcomes and	programme
outcomes.			
4 – Every time			
3 – Usually			
2- Occasionally/Sometimes			
1 - Rarely			£
0– Never		1	

- 11. Your mentor does a necessary follow-up with an assigned task to you.

  4 Every time
  - 3 Usually
  - 2 Occasionally/Sometimes
  - 1 Rarely
  - 0 I don't have a mentor
- 12. The teachers illustrate the concepts through examples and applications.
  - 4 Every time
  - 3 Usually
  - 2 Occasionally/Sometimes
  - 1-Rarely
  - 0 Never
- 13. The teachers identify your strengths and encourage you with providing right level of challenges.
  - 4 Fully
  - 3 Reasonably
  - 2 Partially
  - 1 Slightly
  - 0- Unable to
- 14. Teachers are able to identify your weaknesses and help you to overcome them.
  - 4 Every time
  - 3 Usually
  - 2-Occasionally/Sometimes
  - 1 Rarely
  - 0 Never

- 15. The institution makes effort to engage students in the monitoring, review and continuous quality improvement of the teaching learning process.
  - 4 Strongly agree
  - 3-Agree
  - 2 Neutral
  - 1 Disagree
  - 0 Strongly disagree
- 16. The institute/ teachers use student centric methods, such as experiential learning, participative learning and problem solving methodologies for enhancing learning experiences.
  - 4 To a great extent
  - 3-Moderate
  - 2 Some what
  - 1 Very little
  - 0 Not at all
- 17. Teachers encourage you to participate in extracurricular activities.
  - 4 Strongly agree
  - N Agree
  - 2 Neutral
  - 1 Disagree
  - 0 Strongly disagree
- 18. Efforts are made by the institute/ teachers to inculcate soft skills, life skills and employability skills to make you ready for the world of work.
  - ₩ To a great extent
  - 3 Moderate
  - 2 Some what
  - 1 Very little
  - 0 Not at all
- 19. What percentage of teachers use ICT tools such as LCD projector, Multimedia, etc. while teaching.
  - 4 Above 90%
  - 8-70-89%
  - 2 50 69%
  - 1 30 49%
  - 0 Below 29%

93

- 20. The overall quality of teaching-learning process in your institute is very good.
  - 4 -Strongly agree
  - 3 Agree
  - 2 Neutral
  - 1 Disagree
  - 0 Strongly disagree
  - 21. Give three observation / suggestions to improve the overall teaching learning experience in your institution.
    - a) Digital Teaching
    - b)
    - c)

#### **Guidelines for Students**

NAAC (National Assessment and accreditation council) is conducting a Student Satisfaction Survey regarding Teaching – Learning and Evaluation, which will help to upgrade the quality in higher education. A student will have to respond to all the questions given in the following format with her/his sincere effort and thought. Her/his identity will not be revealed.

A) Please confirm this is the first and only time you answer this survey.  a) Yes  b) No	
B) Age: 21 C) College Name: Vijaya Institute of pharmaceutical Sciences for	ov
D) Gender: a) Female ( b) Male ( c) Transgender	
E) What degree program are you pursuing now?  a) Bachelor's  b) Master's  c) MPhil  d) Doctorate  e) Other (	
F) What subject area are you currently pursuing?  a) Arts	•

- All questions should be compulsorily attempted.
- Each question has five responses, choose the most appropriate one.
- The response to the qualitative question no. 21 is student's opportunity to give suggestions or improvements; she/he can also mention weaknesses of the institute here. (Kindly restrict your response to teaching learning process only)

# Student Satisfaction Survey on Teaching Learning Process

Following are questions for online student satisfaction survey regarding teaching learning process.

1.	How	much	of the	syllabus	was	covered	in	the	class?
----	-----	------	--------	----------	-----	---------	----	-----	--------

4-85 to 100%

3 - 70 to 84%

2-55 to 69%

1-30 to 54%

0 -Below 30%

## 2. How well did the teachers prepare for the classes?

4-Thoroughly

3—Satisfactorily

2 - Poorly

1 - Indifferently

0 - Won't teach at all

### 3. How well were the teachers able to communicate?

4 - Always effective

3 - Sometimes effective

2 - Just satisfactorily

1- Generally ineffective

0- Very poor communication

### 4. The teacher's approach to teaching can best be described as

4- Excellent

3 - Very good

2-Good

1 - Fair

0-Poor

- 5. Fairness of the internal evaluation process by the teachers.
  4 Always fair
  2 Usually fair
  2 Sometimes unfair
  1 Usually unfair
  0 Unfair
  6. Was your performance in assignments discussed with you?
  4 Every time
  3 Usually
  2 Occasionally/Sometimes
- 7. The institute takes active interest in promoting internship, student exchange, field visit opportunities for students.
  - 4 Regularly

1 – Rarely 0– Never

- 3-Often
- 2 Sometimes
- 1 Rarely
- 0-Never
- The teaching and mentoring process in your institution facilitates you in cognitive, social and emotional growth.
  - 4 Significantly
  - 3 Very well
  - 2-Moderately
  - 1 Marginally
  - 0-Not at all
- 9. The institution provides multiple opportunities to learn and grow.
  - 4 Strongly agree
  - 3 Agree
  - 2 Neutral
  - 1 Disagree
  - 0-Strongly disagree

- 10. Teachers inform you about your expected competencies, course outcomes and programme outcomes.
  - 4 Every time
  - 3 Usually
  - 2- Occasionally/Sometimes
  - 1 Rarely
  - 0-Never
- 11. Your mentor does a necessary follow-up with an assigned task to you.
  - 4 Every time
  - 3 Usually
  - 2-Occasionally/Sometimes
    - 1 Rarely
  - 0 I don't have a mentor
- 12. The teachers illustrate the concepts through examples and applications.
  - 4 Every time
  - 3 Usually
  - 2 Occasionally/Sometimes
  - 1- Rarely
  - 0 Never
- 13. The teachers identify your strengths and encourage you with providing right level of challenges.
  - 4 Fully
  - 3 Reasonably
  - 2 Partially
  - 1-Slightly
  - 0- Unable to
- 14. Teachers are able to identify your weaknesses and help you to overcome them.
  - 4 Every time
  - 3 Usually
  - 2-Occasionally/Sometimes
    - 1 Rarely
    - 0 Never

- 15. The institution makes effort to engage students in the monitoring, review and continuous quality improvement of the teaching learning process.
  - 4 Strongly agree
  - 3 Agree
  - 2 Neutral
  - 1 Disagree
  - 0 Strongly disagree
- 16. The institute/ teachers use student centric methods, such as experiential learning, participative learning and problem solving methodologies for enhancing learning experiences.
  - 4 To a great extent
  - -3 Moderate
    - 2 Some what
    - 1 Very little
  - 0 Not at all
- 17. Teachers encourage you to participate in extracurricular activities.
  - 4 Strongly agree
  - 3 Agree
  - 2 Neutral
  - 1 Disagree
  - 0 Strongly disagree
- 18. Efforts are made by the institute/ teachers to inculcate soft skills, life skills and employability skills to make you ready for the world of work.
  - 4 To a great extent
  - 3 Moderate
  - 2 Some what
  - 1 Very little
  - 0 Not at all
- What percentage of teachers use ICT tools such as LCD projector, Multimedia, etc. while teaching.
  - 4 Above 90%
  - 3 70 89%
  - 2-50-69%
  - 1 30 49%
  - 0 Below 29%

第

20. The overall quality of teaching-learning proc	eess in your institute is very good.
4 Strongly agree	
3 – Agree	
2 – Neutral	
1 – Disagree	
0 – Strongly disagree	
o buongly areas	the second secon
21. Give three observation / suggestions to in	mprove the overall teaching - learning experience
in your institution.	
a)	
b)	
c)	

部

#### **Guidelines for Students**

NAAC (National Assessment and accreditation council) is conducting a Student Satisfaction Survey regarding Teaching – Learning and Evaluation, which will help to upgrade the quality in higher education. A student will have to respond to all the questions given in the following format with her/his sincere effort and thought. Her/his identity will not be revealed.

A) Please confirm this is the first and only time you answer this survey.  a) Yes  b) No  C) College Name: Vijaya Institute of	pharmaceutical sciences
D) Gender: a) Female ( b) Male ( c) Transgender	
E) What degree program are you pursuing now?  a) Bachelor's  b) Master's  c) MPhil  d) Doctorate  e) Other (	
F) What subject area are you currently pursuing?  a) Arts	

- All questions should be compulsorily attempted.
- Each question has five responses, choose the most appropriate one.
- The response to the qualitative question no. 21 is student's opportunity to give suggestions or improvements; she/he can also mention weaknesses of the institute here. (Kindly restrict your response to teaching learning process only)

# Student Satisfaction Survey on Teaching Learning Process

Following are questions for online student satisfaction survey regarding teaching learning process.

- 1. How much of the syllabus was covered in the class?
  - 4 85 to 100%
  - 3-70 to 84%
    - 2-55 to 69%
  - 1-30 to 54%
  - 0-Below 30%
- 2. How well did the teachers prepare for the classes?
  - 4 -Thoroughly
    - 3 Satisfactorily
    - 2 Poorly
    - 1 Indifferently
    - 0 Won't teach at all
- 3. How well were the teachers able to communicate?
  - 4-Always effective
  - 3 Sometimes effective
  - 2 Just satisfactorily
  - 1- Generally ineffective
  - 0- Very poor communication
- 4. The teacher's approach to teaching can best be described as
  - 4- Excellent
  - 3 Very good
    - 2 Good
    - 1 Fair
  - 0-Poor

- 5. Fairness of the internal evaluation process by the teachers.
  4 Always fair
  3 Usually fair
  2 Sometimes unfair
  1 Usually unfair
  0 Unfair
  6. Was your performance in assignments discussed with you?
  4 Every time
  3 Usually
  2 Occasionally/Sometimes
  1 Rarely
- The institute takes active interest in promoting internship, student exchange, field visit
  opportunities for students.
   4 Regularly
  - 3 Often

0-Never

- Z Sometimes
- 1 Rarely
- 0-Never
- 8. The teaching and mentoring process in your institution facilitates you in cognitive, social and emotional growth.
  - 4 Significantly
  - 3 Very well
    - 2 Moderately
    - 1 Marginally
    - 0-Not at all
- 9. The institution provides multiple opportunities to learn and grow.
  - A-Strongly agree
  - 3 Agree
  - 2 Neutral
  - 1 Disagree
  - 0- Strongly disagree

10. Teachers inform you about your expected competencies, course outcomes and programme
outcomes.
4 – Every time
3 – Usually
2- Occasionally/Sometimes
1 – Rarely
0- Never
11. Your mentor does a necessary follow-up with an assigned task to you.
A – Every time
3 – Usually
2 – Occasionally/Sometimes
1 – Rarely
0 – I don't have a mentor
12. The teachers illustrate the concepts through examples and applications.
A – Every time
3 – Usually
2 – Occasionally/Sometimes
1– Rarely
0 – Never
13. The teachers identify your strengths and encourage you with providing right level of challenges.
4 – Fully
3 – Reasonably
2 – Partially
1 – Slightly
0 Unable to
14. Teachers are able to identify your weaknesses and help you to overcome them.

4 – Every time 3 – Usually

 $\int_{0}^{1} - Rarely$ 0 - Never

2 – Occasionally/Sometimes

15. The institution makes effort to engage students in the monitoring, review and continuous quality improvement of the teaching learning process.

4 - Strongly agree

- 3 Agree
- 2 Neutral
- 1 Disagree
- 0 Strongly disagree
- 16. The institute/ teachers use student centric methods, such as experiential learning, participative learning and problem solving methodologies for enhancing learning experiences.

4 - To a great extent

- 3 Moderate
- 2 Some what
- 1 Very little
- 0 Not at all
- 17. Teachers encourage you to participate in extracurricular activities.

4 - Strongly agree

- 3 Agree
- 2 Neutral
- 1 Disagree
- 0 Strongly disagree
- 18. Efforts are made by the institute/ teachers to inculcate soft skills, life skills and employability skills to make you ready for the world of work.

A – To a great extent 3 – Moderate

- 2 Some what
- 1 Very little
- 0 Not at all
- 19. What percentage of teachers use ICT tools such as LCD projector, Multimedia, etc. while teaching.

4 - Above 90%

- 3 70 89% 2 50 69%
- 1 30 49%
- 0 Below 29%

4 –Strongly agree	
3 – Agree	
2 – Neutral	
1 – Disagree	
0 - Strongly disagree	
	averall teaching - learning experience
21. Give three observation / suggestions to improve the	overall teaching – learning experience
in your institution.	
a)	
b)	
c)	

### Onder Criterion if of reaching Learning and Evaluation

#### **Guidelines for Students**

NAAC (National Assessment and accreditation council) is conducting a Student Satisfaction Survey regarding Teaching – Learning and Evaluation, which will help to upgrade the quality in higher education. A student will have to respond to all the questions given in the following format with her/his sincere effort and thought. Her/his identity will not be revealed.

a) Yes	s the first and only time yo  b) No		the state of the s
		institute of phain	naceutical sciences for women
D) Gender: a) Femal	e 🖾 b) Male 🗆	c) Transgender	
	are you pursuing now?	dis.	n dust in W 0
<ul><li>a) Bachelor's</li><li>d) Doctorate</li></ul>	☑ b) Master's ☐ e) Other (	c) MPhil	or tree last wall. I
F) What subject area are	b) Commerce	c) Science	
d) Professional	e) Other: (	)	

- · All questions should be compulsorily attempted.
- Each question has five responses, choose the most appropriate one.
- The response to the qualitative question no. 21 is student's opportunity to give suggestions or improvements; she/he can also mention weaknesses of the institute here. (Kindly restrict your response to teaching learning process only)

## Student Satisfaction Survey on Teaching Learning Process

Following are questions for online student satisfaction survey regarding teaching learning process.

- 1. How much of the syllabus was covered in the class?
  - 4 85 to 100%
  - 3 70 to 84%
  - $\sqrt{2-55}$  to 69%
    - 1-30 to 54%
    - 0 -Below 30%
- 2. How well did the teachers prepare for the classes?
  - 4 Thoroughly
  - 3 Satisfactorily
  - 2 Poorly
  - 1 Indifferently
  - 0 Won't teach at all
- 3. How well were the teachers able to communicate?
  - 4 Always effective
  - 3 Sometimes effective
  - 2-Just satisfactorily
    - 1-Generally ineffective
    - 0- Very poor communication
- 4. The teacher's approach to teaching can best be described as
  - 4- Excellent
  - 3 Very good
  - 2-Good
    - 1 Fair
  - 0-Poor

- 5. Fairness of the internal evaluation process by the teachers.
  4 Always fair
  2 Sometimes unfair
  1 Usually unfair
  0 Unfair
  6. Was your performance in assignments discussed with you?
  4 Every time
  3 Usually
  2 Occasionally/Sometimes
  1 Rarely
  0 Never
- The institute takes active interest in promoting internship, student exchange, field visit opportunities for students.
   4 Regularly
   3 Often

2 - Sometimes 1 - Rarely

0- Never

8. The teaching and mentoring process in your institution facilitates you in cognitive, social and emotional growth.

4 - Significantly

3 - Very well

2 - Moderately

✓ – Marginally

0-Not at all

9. The institution provides multiple opportunities to learn and grow.

4 - Strongly agree

3 - Agree

2-Neutral

1 – Disagree

0- Strongly disagree

- 10. Teachers inform you about your expected competencies, course outcomes and programme outcomes.
  - 4 Every time
  - 3 Usually
  - Z-Occasionally/Sometimes
  - · 1 Rarely
    - 0-Never
- 11. Your mentor does a necessary follow-up with an assigned task to you.
  - 4 Every time
  - 3-Usually
    - 2 Occasionally/Sometimes
    - 1 Rarely
    - 0 I don't have a mentor
- 12. The teachers illustrate the concepts through examples and applications.
  - 4 Every time
  - 3 Usually
    - 2 Occasionally/Sometimes
    - 1- Rarely
    - 0 Never
- 13. The teachers identify your strengths and encourage you with providing right level of challenges.
  - 4 Fully
  - 3 Reasonably
  - 2 Partially
    - 1 Slightly
    - 0- Unable to
- 14. Teachers are able to identify your weaknesses and help you to overcome them.
  - 4 Every time
  - 3 Usually
  - 2 Occasionally/Sometimes
  - 1 Rarely
  - 0-Never

- 15. The institution makes effort to engage students in the monitoring, review and continuous quality improvement of the teaching learning process.
  - 4 Strongly agree
  - 3 Agree
  - 2 Neutral
    - 1 Disagree
    - 0 Strongly disagree
- 16. The institute/ teachers use student centric methods, such as experiential learning, participative learning and problem solving methodologies for enhancing learning experiences.
  - 4 To a great extent
  - 3 Moderate
  - 2 Some what
    - 1 Very little
    - 0 Not at all
- 17. Teachers encourage you to participate in extracurricular activities.
  - 4 Strongly agree
  - 3 Agree
  - 2 Neutral
  - 1 Disagree
  - 0 Strongly disagree
- 18. Efforts are made by the institute/ teachers to inculcate soft skills, life skills and employability skills to make you ready for the world of work.
  - 4 To a great extent
  - 3 Moderate
  - 2 Some what
  - 1-Very little
  - 0 Not at all
- What percentage of teachers use ICT tools such as LCD projector, Multimedia, etc. while teaching.
  - 4 Above 90%
  - 3 70 89%
  - 2 50 69%
  - 1-30-49%
  - 0 Below 29%

- 20. The overall quality of teaching-learning process in your institute is very good.
  - 4 -Strongly agree
  - 3-Agree
    - 2 Neutral
    - 1 Disagree
    - 0 Strongly disagree
  - 21. Give three observation / suggestions to improve the overall teaching learning experience in your institution.

a) By Using Projectors, SCT tools Jangrove the Goehing.

- b) 4
- c)

#### **Guidelines for Students**

NAAC (National Assessment and accreditation council) is conducting a Student Satisfaction Survey regarding Teaching – Learning and Evaluation, which will help to upgrade the quality in higher education. A student will have to respond to all the questions given in the following format with her/his sincere effort and thought. Her/his identity will not be revealed.

A) Please confirm this is the first and only time you answer this survey.  a) Yes   b) No	
B) Age: 82 C) College Name: Vijaya Institute	of pharmaceutical
D) Gender: a) Female  b) Male  c) Transgender	- Sciences tor women
E) What degree program are you pursuing now?  a) Bachelor's	and
F) What subject area are you currently pursuing?  a) Arts	

- All questions should be compulsorily attempted.
- Each question has five responses, choose the most appropriate one.
- The response to the qualitative question no. 21 is student's opportunity to give suggestions or improvements; she/he can also mention weaknesses of the institute here. (Kindly restrict your response to teaching learning process only)

# Student Satisfaction Survey on Teaching Learning Process

Following are questions for online student satisfaction survey regarding teaching learning process.

Vilore Leveller

1.	How	much	of the	syllabus	was	covered	in	the	class?
----	-----	------	--------	----------	-----	---------	----	-----	--------

4 - 85 to 100%

3 - 70 to 84%

2-55 to 69%

1-30 to 54%

0-Below 30%

# 2. How well did the teachers prepare for the classes?

4 -Thoroughly

3- Satisfactorily

2 - Poorly

1 - Indifferently

0 - Won't teach at all

### 3. How well were the teachers able to communicate?

4 - Always effective

3 - Sometimes effective

2-Just satisfactorily

1- Generally ineffective

0- Very poor communication

## 4. The teacher's approach to teaching can best be described as

4- Excellent

3 - Very good

2-Good

1 - Fair

0-Poor

5. Fairness of the internal evaluation process by the teachers. 4 - Always fair 3 - Usually fair 2-Sometimes unfair 1 - Usually unfair 0- Unfair 6. Was your performance in assignments discussed with you? 4 - Every time 3 - Usually 2 - Occasionally/Sometimes 1 - Rarely 2-Never 7. The institute takes active interest in promoting internship, student exchange, field visit opportunities for students. 4 - Regularly 3 - Often 2 - Sometimes 1 - Rarely 0-Never 8. The teaching and mentoring process in your institution facilitates you in cognitive, social and emotional growth. 4 - Significantly 3 - Very well 2- Moderately 1 - Marginally 0-Not at all 9. The institution provides multiple opportunities to learn and grow. 4 - Strongly agree 3 - Agree

> 2 - Neutral 1 - Disagree

0-Strongly disagree

0. Teachers inform you about your expected competencies, course outcomes and programme
outcomes.
4 – Every time
3 – Usually
2- Occasionally/Sometimes
A-Rarely
0- Never
11. Your mentor does a necessary follow-up with an assigned task to you.
4 – Every time
3 – Usually
2 – Occasionally/Sometimes
√— Rarely
0 – I don't have a mentor
12. The teachers illustrate the concepts through examples and applications.
4 – Every time
3 – Usually
2-Occasionally/Sometimes
1- Rarely
0 – Never
The latest the second and the second
13. The teachers identify your strengths and encourage you with providing right level of
challenges.
4 – Fully
3 – Reasonably
2 – Partially
2 - Slightly
0- Unable to
14. Teachers are able to identify your weaknesses and help you to overcome them.
4 – Every time
3 – Usually
2 – Occasionally/Sometimes

Rarely Never

- 15. The institution makes effort to engage students in the monitoring, review and continuous quality improvement of the teaching learning process.
  - 4 Strongly agree
  - 3 Agree
  - 2 Neutral
  - 1-Disagree
    - 0 Strongly disagree
- 16. The institute/ teachers use student centric methods, such as experiential learning, participative learning and problem solving methodologies for enhancing learning experiences.
  - 4 To a great extent
  - 3 Moderate
  - 2 Some what
  - Y-Very little
  - 0 Not at all
- 17. Teachers encourage you to participate in extracurricular activities.
  - 4 Strongly agree
  - 3 Agree
  - 2 Neutral
  - V-Disagree
  - 0 Strongly disagree
- 18. Efforts are made by the institute/ teachers to inculcate soft skills, life skills and employability skills to make you ready for the world of work.
  - 4 To a great extent
  - 2- Moderate
  - 2 Some what
  - 1 Very little
  - 0 Not at all
- What percentage of teachers use ICT tools such as LCD projector, Multimedia, etc. while teaching.
  - 4 Above 90%
  - 3 70 89%
  - 2 50 69%
  - 1 30 49%
  - 9 Below 29%

25

	arrove the overall teaching - learning experience
21. Give three observation / suggestions to in	nprove the overall teaching – learning experience
in your institution.	
a)	
	File broke to
b)	
c)	
	And The Control of t
	# 1 To 1 T
	A Committee of the Comm

20. The overall quality of teaching-learning process in your institute is very good.

4 -Strongly agree

3 – Agree 2 – Neutral

#### **Guidelines for Students**

NAAC (National Assessment and accreditation council) is conducting a Student Satisfaction Survey regarding Teaching – Learning and Evaluation, which will help to upgrade the quality in higher education. A student will have to respond to all the questions given in the following format with her/his sincere effort and thought. Her/his identity will not be revealed.

A) Please confi		the first and onl  b) N		answer this survey	/.		
B) Age: 21	C)	College Name:	vijaya	institute of	pheemae	centico	al sciences
D) Gender:	a) Female	<b>b</b> ) Male		c) Transgender		For	Women.
a) Bach	elor's	are you pursuin  b) Master's  e) Other		c) MPhil			
a) Arts	and the same of the same of	b) Commerce e) C		c) Science			

- All questions should be compulsorily attempted.
- Each question has five responses, choose the most appropriate one.
- The response to the qualitative question no. 21 is student's opportunity to give suggestions or improvements; she/he can also mention weaknesses of the institute here. (Kindly restrict your response to teaching learning process only)

# Student Satisfaction Survey on Teaching Learning Process

Following are questions for online student satisfaction survey regarding teaching learning process.

1.	How	much	of the	syllabus	was	covered	in	the	class?
----	-----	------	--------	----------	-----	---------	----	-----	--------

4 - 85 to 100%

3 - 70 to 84%

2-55 to 69%

1-30 to 54%

0 -Below 30%

## 2. How well did the teachers prepare for the classes?

4 - Thoroughly

3 - Satisfactorily

2 - Poorly

1 - Indifferently

0 - Won't teach at all

### 3. How well were the teachers able to communicate?

4 - Always effective

3-Sometimes effective

2 - Just satisfactorily

1- Generally ineffective

0- Very poor communication

## 4. The teacher's approach to teaching can best be described as

4- Excellent

3-Very good

2 - Good

1 - Fair

0-Poor

- 5. Fairness of the internal evaluation process by the teachers.
  4 Always fair
  2 Usually fair
  2 Sometimes unfair
  1 Usually unfair
  0 Unfair
  6. Was your performance in assignments discussed with you?
- 6. Was your performance in assignments discussed with you

  Every time

  3 Usually

  2 Occasionally/Sometimes

  1 Rarely

  0– Never
- The institute takes active interest in promoting internship, student exchange, field visit opportunities for students.
   4 Regularly
   3 Often

2 - Sometimes 1 - Rarely 0- Never

8. The teaching and mentoring process in your institution facilitates you in cognitive, social and emotional growth.

4 – Significantly

3 - Very well

2-Moderately

1 - Marginally

0-Not at all

9. The institution provides multiple opportunities to learn and grow.

4 – Strongly agree

3-Agree

2 - Neutral

1 - Disagree

0- Strongly disagree

10. Teachers inform you about your expected competencies, course outcomes and programme outcomes.

4 - Every time

- 3 Usually
- 2- Occasionally/Sometimes
- 1 Rarely
- 0-Never
- 11. Your mentor does a necessary follow-up with an assigned task to you.

4 - Every time

3 - Usually

2 - Occasionally/Sometimes

1 - Rarely

0 - I don't have a mentor

12. The teachers illustrate the concepts through examples and applications.

4 - Every time

3-Usually

2 - Occasionally/Sometimes

1-Rarely

0 - Never

13. The teachers identify your strengths and encourage you with providing right level of challenges.

4 - Fully

- 3-Reasonably

2 - Partially

1 - Slightly

0- Unable to

14. Teachers are able to identify your weaknesses and help you to overcome them.

4 - Every time

3 - Usually

2-Occasionally/Sometimes

1 - Rarely

0 - Never

- 15. The institution makes effort to engage students in the monitoring, review and continuous quality improvement of the teaching learning process.
  - 4 Strongly agree
  - 3-Agree
  - 2 Neutral
  - 1 Disagree
  - 0 Strongly disagree
- 16. The institute/ teachers use student centric methods, such as experiential learning, participative learning and problem solving methodologies for enhancing learning experiences.
  - 4 To a great extent
  - 3 Moderate
    - 2 Some what
    - 1 Very little
    - 0 Not at all
- 17. Teachers encourage you to participate in extracurricular activities.
  - 4 Strongly agree
  - 3 Agree
  - 2 Neutral
  - 1 Disagree
  - 0 Strongly disagree
- 18. Efforts are made by the institute/ teachers to inculcate soft skills, life skills and employability skills to make you ready for the world of work.
  - 4 To a great extent
  - 3 Moderate
  - 2 Some what
  - 1 Very little
  - 0 Not at all
- What percentage of teachers use ICT tools such as LCD projector, Multimedia, etc. while teaching.
  - 4 Above 90%
  - 3-70-89%
  - 2 50 69%
  - 1 30 49%
  - 0 Below 29%

93

- 20. The overall quality of teaching-learning process in your institute is very good.
  - 4 -Strongly agree
  - 3-Agree
  - 2 Neutral
  - 1 Disagree
  - 0 Strongly disagree
  - 21. Give three observation / suggestions to improve the overall teaching learning experience in your institution.
    - a) Digital teaching.
    - b)
    - c)

### Guidelines for Students

NAAC (National Assessment and accreditation council) is conducting a Student Satisfaction Survey regarding Teaching – Learning and Evaluation, which will help to upgrade the quality in higher education. A student will have to respond to all the questions given in the following format with her/his sincere effort and thought. Her/his identity will not be revealed.

A) Please confirm this is t a) Yes C B) Age:	b) No College Name:	ime you ans v ijaya	Institute	ef ph	aumacerofica/ scrences for comen
D) Gender: a) Female	b) Male	□ c)	Transgender		
E) What degree program a) Bachelor's d) Doctorate	are you pursuing n  b) Master's  e) Other (	now?	c) MPhil	0	
F) What subject area are y a) Arts  d) Professional	b) Commerce e) Oth		c) Science		

- All questions should be compulsorily attempted.
- Each question has five responses, choose the most appropriate one.
- The response to the qualitative question no. 21 is student's opportunity to give suggestions or improvements; she/he can also mention weaknesses of the institute here. (Kindly restrict your response to teaching learning process only)

### Student Satisfaction Survey on Teaching Learning Process

Following are questions for online student satisfaction survey regarding teaching learning process.

- 1. How much of the syllabus was covered in the class?
  - 4-85 to 100%
    - 3 70 to 84%
    - 2-55 to 69%
    - 1-30 to 54%
    - 0 -Below 30%
- 2. How well did the teachers prepare for the classes?
  - 4-Thoroughly
    - 3 Satisfactorily
    - 2 Poorly
    - 1 Indifferently
    - 0 Won't teach at all
- 3. How well were the teachers able to communicate?
  - 4 Always effective
  - 3-Sometimes effective
    - 2 Just satisfactorily
    - 1- Generally ineffective
    - 0- Very poor communication
- 4. The teacher's approach to teaching can best be described as
  - 4- Excellent
  - 3 Very good
  - 2 Good
  - 1 Fair
  - 0-Poor

- 5. Fairness of the internal evaluation process by the teachers.
  4 Always fair
  2 Sometimes unfair
  1 Usually unfair
  0 Unfair
  6. Was your performance in assignments discussed with you?
- 6. Was your performance in assignments discussed with you

  4 Every time

  3 Usually

  2 Occasionally/Sometimes

  1 Rarely

  0 Never
- The institute takes active interest in promoting internship, student exchange, field visit opportunities for students.
   4 Regularly
   3 Often
  - 2 Sometimes 1 – Barely 8 – Never
- The teaching and mentoring process in your institution facilitates you in cognitive, social and emotional growth.
   4 - Significantly
  - Very well 2 – Moderately
    - 1 Marginally
    - 0-Not at all
- 9. The institution provides multiple opportunities to learn and grow.
  - 4 Strongly agree
  - 3 Agree
  - 2-Neutral
    - 1 Disagree
    - 0- Strongly disagree

10. Teachers inform you about your expected co	mpetencies, course outcomes and programme
outcomes.	
4 – Every time	
3-Usually	
2- Occasionally/Sometimes	
1 – Rarely	The state of the s
0- Never	
11 V	
11. Your mentor does a necessary follow-up with a	assigned task to you.
4 – Every time	
3-Usually	
2 – Occasionally/Sometimes	
1 – Rarely	
0 – I don't have a mentor	
12. The teachers illustrate the concepts through exa	mples and applications.
4 - Every time	

 The teachers identify your strengths and encourage you with providing right level of challenges.

4 - Fully

3-Reasonably

2 - Partially

3-Usually

1- Rarely 0 - Never

2 - Occasionally/Sometimes

1 - Slightly

0- Unable to

14. Teachers are able to identify your weaknesses and help you to overcome them.

4 - Every time

3 – Usually

2-Occasionally/Sometimes

1 - Rarely

0 - Never

- 15. The institution makes effort to engage students in the monitoring, review and continuous quality improvement of the teaching learning process.
  - 4 Strongly agree
  - 3-Agree
    - 2 Neutral
    - 1 Disagree
    - 0 Strongly disagree
- 16. The institute/ teachers use student centric methods, such as experiential learning, participative learning and problem solving methodologies for enhancing learning experiences.
  - 4 To a great extent
  - 3 Moderate
    - 2 Some what
    - 1 Very little
    - 0 Not at all
- 17. Teachers encourage you to participate in extracurricular activities.
  - 4-Strongly agree
    - 3 Agree
    - 2 Neutral
    - 1 Disagree
    - 0 Strongly disagree
- 18. Efforts are made by the institute/ teachers to inculcate soft skills, life skills and employability skills to make you ready for the world of work.
  - 4 To a great extent
  - 3-Moderate
    - 2 Some what
    - 1 Very little
  - 0 Not at all
- What percentage of teachers use ICT tools such as LCD projector, Multimedia, etc. while teaching.
  - 4 Above 90%
  - 3-70-89%
  - 2 50 69%
  - 1 30 49%
  - 0 Below 29%

25

- 20. The overall quality of teaching-learning process in your institute is very good.
  - 4 -Strongly agree
  - 3-Agree
    - 2 Neutral
    - 1 Disagree
    - 0 Strongly disagree
  - 21. Give three observation / suggestions to improve the overall teaching learning experience in your institution.
    - a) Eupenience of faculty
    - b) communication skills
    - c) Job oppositionities (campes doive)

#### **Guidelines for Students**

NAAC (National Assessment and accreditation council) is conducting a Student Satisfaction Survey regarding Teaching – Learning and Evaluation, which will help to upgrade the quality in higher education. A student will have to respond to all the questions given in the following format with her/his sincere effort and thought. Her/his identity will not be revealed.

A) Please confirm this is the first and only time you answer this survey.  a) Yes  b) No	
B) Age: 21 C) College Name: Mayornetitute of Phormacustical scient	CH
D) Gender: a) Female b) Male c) Transgender	
E) What degree program are you pursuing now?  a) Bachelor's	
F) What subject area are you currently pursuing?  a) Arts	

- All questions should be compulsorily attempted.
- Each question has five responses, choose the most appropriate one.
- The response to the qualitative question no. 21 is student's opportunity to give suggestions or improvements; she/he can also mention weaknesses of the institute here. (Kindly restrict your response to teaching learning process only)

# Student Satisfaction Survey on Teaching Learning Process

Following are questions for online student satisfaction survey regarding teaching learning process.

- 1. How much of the syllabus was covered in the class?
  - A-85 to 100%
  - 3 70 to 84%
  - 2-55 to 69%
  - 1-30 to 54%
  - 0 -Below 30%
- 2. How well did the teachers prepare for the classes?
  - 4 Thoroughly
  - 3 Satisfactorily
  - 2 Poorly
  - 1 Indifferently
  - 0 Won't teach at all
- 3. How well were the teachers able to communicate?
  - 4 Always effective
  - 3 Sometimes effective
  - 2 Just satisfactorily
  - 1-Generally ineffective
  - 0- Very poor communication
- 4. The teacher's approach to teaching can best be described as
  - 4-Excellent
  - 3 Very good
    - 2 Good
    - 1 Fair
    - 0-Poor

- 5. Fairness of the internal evaluation process by the teachers.

  4 Always fair

  3 Usually fair

  2 Sometimes unfair

  1 Usually unfair
- 6. Was your performance in assignments discussed with you?
  - 4 Every time

0- Unfair

- 3 Usually
- 2 Occasionally/Sometimes
- 1 Rarely
- 0- Never
- 7. The institute takes active interest in promoting internship, student exchange, field visit opportunities for students.
  - 4 Regularly
  - 3 Often
  - 2 Sometimes
  - 1 Rarely
  - 0-Never
- 8. The teaching and mentoring process in your institution facilitates you in cognitive, social and emotional growth.
  - 4 Significantly
  - 3 Very well
  - 2 Moderately
  - 1 Marginally
  - 0-Not at all
- 9. The institution provides multiple opportunities to learn and grow.
  - 4 Strongly agree
  - 3 Agree
  - 2 Neutral
  - 1 Disagree
  - 0- Strongly disagree

10. Teachers inform you about your expected outcomes.	competencies, c	course outcomes	and programme
4 – Every time 3 – Usually			
2- Occasionally/Sometimes			
1 - Rarely			
0- Never			

- 11. Your mentor does a necessary follow-up with an assigned task to you.
  - 4 Every time
  - 3 Usually
  - 2-Occasionally/Sometimes
  - 1 Rarely
  - 0 I don't have a mentor
- 12. The teachers illustrate the concepts through examples and applications.
  - 4 Every time
  - 3 Usually
  - 2 Occasionally/Sometimes
  - 1- Rarely
  - 0 Never
- 13. The teachers identify your strengths and encourage you with providing right level of challenges.
  - 4 Fully
  - 3 Reasonably
  - 2 Partially
  - 1 Slightly
  - 0- Unable to
- 14. Teachers are able to identify your weaknesses and help you to overcome them.
  - 4 Every time
  - 3 Usually
  - 2 Occasionally/Sometimes
  - 1 Rarely
  - 0 Never

- 15. The institution makes effort to engage students in the monitoring, review and continuous quality improvement of the teaching learning process.
  - 4 Strongly agree
  - 3 Agree
  - 2 Neutral
  - 1 Disagree
  - 0 Strongly disagree
- 16. The institute/ teachers use student centric methods, such as experiential learning, participative learning and problem solving methodologies for enhancing learning experiences.
  - 4 To a great extent
  - 3 Moderate
  - 2 Some what
  - 1 Very little
  - 0 Not at all
- 17. Teachers encourage you to participate in extracurricular activities.
  - 4 Strongly agree
  - 3-Agree
  - 2 Neutral
  - 1 Disagree
  - 0 Strongly disagree
- 18. Efforts are made by the institute/ teachers to inculcate soft skills, life skills and employability skills to make you ready for the world of work.
  - 4 To a great extent
  - 3 Moderate
  - 2 Some what
  - 1 Very little
  - 0 Not at all
- 19. What percentage of teachers use ICT tools such as LCD projector, Multimedia, etc. while teaching.
  - 4 Above 90%
  - 3 70 89%
  - 2 50 69%
  - 1 30 49%
  - 0 Below 29%

23

- 20. The overall quality of teaching-learning process in your institute is very good.
  - 4 -Strongly agree
  - 3 Agree
  - 2 Neutral
  - 1 Disagree
  - 0 Strongly disagree
  - 21. Give three observation / suggestions to improve the overall teaching learning experience in your institution.
    - a) Learning out-fields is crucial. Students should be taken out for industrial visits & internships)
    - c)

#### **Guidelines for Students**

NAAC (National Assessment and accreditation council) is conducting a Student Satisfaction Survey regarding Teaching – Learning and Evaluation, which will help to upgrade the quality in higher education. A student will have to respond to all the questions given in the following format with her/his sincere effort and thought. Her/his identity will not be revealed.

A) Please confirm this is the first and only time y a) Yes  b) No  C B) Age: 20  C) College Name: VIJAY		PHARMACEUTICAL SCIENCES FOR WOMEN
D) Gender: a) Female (b) Male	c) Transgender	
E) What degree program are you pursuing now?  a) Bachelor's  b) Master's  d) Doctorate  e) Other (	c) MPhil	
F) What subject area are you currently pursuing?  a) Arts	c) Science	<b>d</b>

- · All questions should be compulsorily attempted.
- Each question has five responses, choose the most appropriate one.
- The response to the qualitative question no. 21 is student's opportunity to give suggestions or improvements; she/he can also mention weaknesses of the institute here. (Kindly restrict your response to teaching learning process only)

## Student Satisfaction Survey on Teaching Learning Process

Following are questions for online student satisfaction survey regarding teaching learning process.

- 1. How much of the syllabus was covered in the class?
  - 4-85 to 100%
    - 3 70 to 84%
    - 2-55 to 69%
    - 1-30 to 54%
    - 0 -Below 30%
- 2. How well did the teachers prepare for the classes?
  - √4 -Thoroughly
    - 3 Satisfactorily
    - 2 Poorly
    - 1 Indifferently
    - 0 Won't teach at all
- 3. How well were the teachers able to communicate?
  - √4 Always effective
    - 3 Sometimes effective
    - 2 Just satisfactorily
    - 1- Generally ineffective
    - 0- Very poor communication
- 4. The teacher's approach to teaching can best be described as
  - 4- Excellent
  - √3 Very good
    - 2 Good
    - 1 Fair
    - 0-Poor

- 5. Fairness of the internal evaluation process by the teachers.
  4 Always fair
  3 Usually fair
  2 Sometimes unfair
  1 Usually unfair
  0 Unfair
  6. Was your performance in assignments discussed with you?
  4 Every time
  3 Usually
- 6. Was your performance in assignments discussed with you

  4 Every time

  3 Usually

  2 Occasionally/Sometimes

  1 Rarely

  0- Never
- The institute takes active interest in promoting internship, student exchange, field visit opportunities for students.
   4 Regularly
   3 Often

✓2 – Sometimes 1 – Rarely

0- Never

8. The teaching and mentoring process in your institution facilitates you in cognitive, social and emotional growth.

4 - Significantly

√3 – Very well

2 - Moderately

1 - Marginally

0-Not at all

9. The institution provides multiple opportunities to learn and grow.

4 – Strongly agree

3-Agree

2 - Neutral

1 – Disagree

0-Strongly disagree

10. Teachers inform you about your expected competencies, course outcomes and progoutcomes.	gramme
4 − Every time  √3 − Usually	
2- Occasionally/Sometimes	
1 - Rarely	4
0- Never	

- Your mentor does a necessary follow-up with an assigned task to you.
   Every time
  - √3 Usually 2 – Occasionally/Sometimes 1 – Rarely
    - 0 I don't have a mentor
- 12. The teachers illustrate the concepts through examples and applications. 4 Every time
  - 3 Usually
    2 Occasionally/Sometimes
    1- Rarely
- 13. The teachers identify your strengths and encourage you with providing right level of challenges.
  4-Fully
  - 3 Reasonably 2 – Partially

0 - Never

- 1 Slightly
- 0- Unable to
- 14. Teachers are able to identify your weaknesses and help you to overcome them.
  - 4 Every time
  - 3 Usually
  - ✓2 Occasionally/Sometimes
    - 1 Rarely
    - 0 Never

- 15. The institution makes effort to engage students in the monitoring, review and continuous quality improvement of the teaching learning process.
  - 4 Strongly agree
  - 3-Agree
  - 2 Neutral
  - 1 Disagree
  - 0 Strongly disagree
- 16. The institute/ teachers use student centric methods, such as experiential learning, participative learning and problem solving methodologies for enhancing learning experiences.
  - 4 To a great extent
  - √3 Moderate
    - 2 Some what
    - 1 Very little
    - 0 Not at all
- 17. Teachers encourage you to participate in extracurricular activities.
  - 4 Strongly agree
    - √3 − Agree
      - 2 Neutral
      - 1 Disagree
      - 0 Strongly disagree
- 18. Efforts are made by the institute/ teachers to inculcate soft skills, life skills and employability skills to make you ready for the world of work.
  - 4 To a great extent
  - √3 Moderate
    - 2 Some what
    - 1 Very little
    - 0 Not at all
- 19. What percentage of teachers use ICT tools such as LCD projector, Multimedia, etc. while teaching.
  - 4 Above 90%
  - 3 70 89%
  - 2 50 69%
  - $\sqrt{1-30-49\%}$ 
    - 0 Below 29%

**SES** 

- 20. The overall quality of teaching-learning process in your institute is very good.
  - 4 -Strongly agree
  - $\sqrt{3}$  Agree
    - 2 Neutral
    - 1 Disagree
    - 0 Strongly disagree
  - 21. Give three observation / suggestions to improve the overall teaching learning experience in your institution.
    - a) I feel learning should extend to out-field (industrial vivit & training, internships)

      b) E-teaching should be improved (including ICT took and projectors along with openeral teaching using board)

### **Guidelines for Students**

NAAC (National Assessment and accreditation council) is conducting a Student Satisfaction Survey regarding Teaching – Learning and Evaluation, which will help to upgrade the quality in higher education. A student will have to respond to all the questions given in the following format with her/his sincere effort and thought. Her/his identity will not be revealed.

	is the first and only time y	you answ	er this survey.		
a) Yes					
B) Age: 20	C) College Name: V ija	aya	Institute	cest	Pharmaceutical for Women
D) Gender: a) Fema	le 🗹 b) Male 🗆	c) Tr	ansgender		A STATE OF THE STA
E) What degree program	n are you pursuing now?				
a) Bachelor's			c) MPhil		
d) Doctorate	e) Other (	)			
	e you currently pursuing?	?		,	
a) Arts	b) Commerce		c) Science	$\bigcirc$	
d) Professional	e) Other: (		)		Mark Call

- All questions should be compulsorily attempted.
- Each question has five responses, choose the most appropriate one.
- The response to the qualitative question no. 21 is student's opportunity to give suggestions or improvements; she/he can also mention weaknesses of the institute here. (Kindly restrict your response to teaching learning process only)

### Student Satisfaction Survey on Teaching Learning Process

Following are questions for online student satisfaction survey regarding teaching learning process.

- 1. How much of the syllabus was covered in the class?
  - 4 85 to 100%
  - 3 70 to 84%
  - 2-55 to 69%
  - 1-30 to 54%
  - 0 -Below 30%
- 2. How well did the teachers prepare for the classes?
  - 4-Thoroughly
  - 3 Satisfactorily
  - 2 Poorly
  - 1 Indifferently
  - 0 Won't teach at all
- 3. How well were the teachers able to communicate?
  - 4 Always effective
  - 3 Sometimes effective
  - 2 Just satisfactorily
  - 1- Generally ineffective
  - 0- Very poor communication
- 4. The teacher's approach to teaching can best be described as
  - 4- Excellent
  - 3 Very good
  - 2 Good
  - 1 Fair
  - 0-Poor

- 5. Fairness of the internal evaluation process by the teachers.

  A Always fair

  3 Usually fair

  2 Sometimes unfair

  1 Usually unfair

  0- Unfair
- 6. Was your performance in assignments discussed with you?
   4 Every time
   3 Usually
   2 Occasionally/Sometimes
  - 1 Rarely 0– Never
- 7. The institute takes active interest in promoting internship, student exchange, field visit opportunities for students.
  - 4 Regularly
  - 3 Often
  - 2 Sometimes
  - 1 Rarely
  - 0-Never
- 8. The teaching and mentoring process in your institution facilitates you in cognitive, social and emotional growth.
  - 4 Significantly
  - 3-Very well
  - 2 Moderately
  - 1 Marginally
  - 0-Not at all
- 9. The institution provides multiple opportunities to learn and grow.
  - 4 Strongly agree
  - 3-Agree
  - 2 Neutral
  - 1 Disagree
  - 0-Strongly disagree

- 10. Teachers inform you about your expected competencies, course outcomes and programme outcomes.

  4 Every time
  3 Usually
  2- Occasionally/Sometimes
  1 Rarely
  0- Never
- 11. Your mentor does a necessary follow-up with an assigned task to you.

  4 Every time

  3 Usually

  2 Occasionally/Sometimes

  1 Rarely
- 12. The teachers illustrate the concepts through examples and applications.

  4 Every time
  - 3 Usually 2 – Occasionally/Sometimes

0 - I don't have a mentor

- 1- Rarely 0 - Never
- 13. The teachers identify your strengths and encourage you with providing right level of challenges.
  - 4-Fully
    - 3 Reasonably
    - 2 Partially
    - 1 Slightly
    - 0- Unable to
- 14. Teachers are able to identify your weaknesses and help you to overcome them.
  - 4 Every time
  - 3 Usually
  - 2 Occasionally/Sometimes
  - 1 Rarely
  - 0 Never

- 15. The institution makes effort to engage students in the monitoring, review and continuous quality improvement of the teaching learning process.
  - 4 Strongly agree
  - 3-Agree
    - 2 Neutral
    - 1 Disagree
    - 0 Strongly disagree
- 16. The institute/ teachers use student centric methods, such as experiential learning, participative learning and problem solving methodologies for enhancing learning experiences.
  - 4 To a great extent
  - -3 Moderate
  - 2 Some what
  - 1 Very little
  - 0 Not at all
- 17. Teachers encourage you to participate in extracurricular activities.
  - 4-Strongly agree
    - 3 Agree
    - 2 Neutral
    - 1 Disagree
    - 0 Strongly disagree
- 18. Efforts are made by the institute/ teachers to inculcate soft skills, life skills and employability skills to make you ready for the world of work.
  - 4 To a great extent
  - 3 Moderate
    - 2 Some what
    - 1 Very little
    - 0 Not at all
- 19. What percentage of teachers use ICT tools such as LCD projector, Multimedia, etc. while teaching.
  - . 4 Above 90%
    - 3 70 89%
  - 2-50-69%
    - 1 30 49%
  - 0 Below 29%

25

- 20. The overall quality of teaching-learning process in your institute is very good.
  - 4 -Strongly agree
  - 3-Agree
  - 2 Neutral
  - 1 Disagree
  - 0 Strongly disagree
  - 21. Give three observation / suggestions to improve the overall teaching learning experience in your institution.
    - a) Experienced faculty
      b) Industrial Visit.
      c) Need Campus Drive

#### **Guidelines for Students**

NAAC (National Assessment and accreditation council) is conducting a Student Satisfaction Survey regarding Teaching – Learning and Evaluation, which will help to upgrade the quality in higher education. A student will have to respond to all the questions given in the following format with her/his sincere effort and thought. Her/his identity will not be revealed.

A) Please confirm this is the first and only time y  a) Yes   b) No	ou answer this survey.
B) Age: 22 C) College Name: UIPLA	elitebaltine
D) Gender: a) Female (b) Male	c) Transgender
E) What degree program are you pursuing now?  a) Bachelor's	c) MPhil
F) What subject area are you currently pursuing?  a) Arts	c) Science

- All questions should be compulsorily attempted.
- Each question has five responses, choose the most appropriate one.
- The response to the qualitative question no. 21 is student's opportunity to give suggestions or improvements; she/he can also mention weaknesses of the institute here. (Kindly restrict your response to teaching learning process only)

# Student Satisfaction Survey on Teaching Learning Process

Following are questions for online student satisfaction survey regarding teaching learning process.

1.	How much		syllabus	was	covered	in	the	class?	,
	1 05 4	1000/							

4-85 to 100%

3 - 70 to 84%

2-55 to 69%

1-30 to 54%

0-Below 30%

2. How well did the teachers prepare for the classes?

4-Thoroughly

3 - Satisfactorily

2 - Poorly

1 - Indifferently

0 - Won't teach at all

3. How well were the teachers able to communicate?

4 - Always effective

3 - Sometimes effective

2 - Just satisfactorily

1- Generally ineffective

0- Very poor communication

4. The teacher's approach to teaching can best be described as

4- Excellent

3 - Very good

2 - Good

1 - Fair

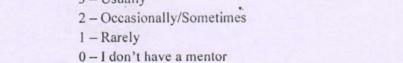
0-Poor

- 5. Fairness of the internal evaluation process by the teachers.
  4 Always fair
  3 Usually fair
  2 Sometimes unfair
  1 Usually unfair
  0 Unfair
  6. Was your performance in assignments discussed with you?
  4 Every time
  3 Usually
  2 Occasionally/Sometimes
  1 Rarely
- The institute takes active interest in promoting internship, student exchange, field visit
  opportunities for students.
   4- Regularly
  - 3 Often 2 – Sometimes

0- Never

- 2 Sometimes 1 – Rarely
- 0- Never
- 8. The teaching and mentoring process in your institution facilitates you in cognitive, social and emotional growth.
  - 4-Significantly
  - 3 Very well
  - 2 Moderately
  - 1 Marginally
  - 0-Not at all
- 9. The institution provides multiple opportunities to learn and grow.
  - 4 Strongly agree
  - 3 Agree
  - 2 Neutral
  - 1 Disagree
  - 0- Strongly disagree

10. Teachers inform you about your expected cor outcomes.	mpetencies, course outcomes and programme
4—Every time	
3 – Usually	
2- Occasionally/Sometimes	
1 - Rarely	1
0– Never	
11. Your mentor does a necessary follow-up with an	assigned task to you.
A - Every time	sentiamed officeration - 1
3 - Henally	



12. The teachers illustrate the concepts through examples and applications.

4—Every time

3 – Usually

2 - Occasionally/Sometimes

1-Rarely

0 - Never

13. The teachers identify your strengths and encourage you with providing right level of challenges.

4-Fully

3 - Reasonably

2 - Partially

1 - Slightly

0- Unable to

14. Teachers are able to identify your weaknesses and help you to overcome them.

4 - Every time

3 - Usually

2 - Occasionally/Sometimes

1 - Rarely

0 - Never

- 15. The institution makes effort to engage students in the monitoring, review and continuous quality improvement of the teaching learning process.
  - 4 Strongly agree
  - 3 Agree
  - 2 Neutral
  - 1 Disagree
  - 0 Strongly disagree
- 16. The institute/ teachers use student centric methods, such as experiential learning, participative learning and problem solving methodologies for enhancing learning experiences.
  - 4-To a great extent
  - 3 Moderate
  - 2 Some what
  - 1 Very little
  - 0 Not at all
- 17. Teachers encourage you to participate in extracurricular activities.
  - 4-Strongly agree
  - 3 Agree
  - 2 Neutral
  - 1 Disagree
  - 0 Strongly disagree
- 18. Efforts are made by the institute/ teachers to inculcate soft skills, life skills and employability skills to make you ready for the world of work.
  - 4 To a great extent
  - 3 Moderate
  - 2 Some what
  - 1 Very little
  - 0 Not at all
- What percentage of teachers use ICT tools such as LCD projector, Multimedia, etc. while teaching.
  - 4-Above 90%
  - 3 70 89%
  - 2 50 69%
  - 1 30 49%
  - 0 Below 29%

- 20. The overall quality of teaching-learning process in your institute is very good.
  - 4-Strongly agree
    - 3 Agree
    - 2 Neutral
    - 1 Disagree
    - 0 Strongly disagree
  - 21. Give three observation / suggestions to improve the overall teaching learning experience in your institution.
    - a) Campus Drivie
      b) in dostrial uset
      c) faculty.

#### **Guidelines for Students**

NAAC (National Assessment and accreditation council) is conducting a Student Satisfaction Survey regarding Teaching – Learning and Evaluation, which will help to upgrade the quality in higher education. A student will have to respond to all the questions given in the following format with her/his sincere effort and thought. Her/his identity will not be revealed.

A) Please confirm this is the first and only time you answer this survey  a) Yes  b) No  B) Age: 20  C) College Name: Vijaya Institute of	
D) Gender: a) Female ( b) Male	
E) What degree program are you pursuing now?  a) Bachelor's	
F) What subject area are you currently pursuing?  a) Arts	✓

- · All questions should be compulsorily attempted.
- Each question has five responses, choose the most appropriate one.
- The response to the qualitative question no. 21 is student's opportunity to give suggestions or improvements; she/he can also mention weaknesses of the institute here. (Kindly restrict your response to teaching learning process only)

# Student Satisfaction Survey on Teaching Learning Process

Following are questions for online student satisfaction survey regarding teaching learning process.

- 1. How much of the syllabus was covered in the class?
  - 4-85 to 100%
    - 3 70 to 84%
    - 2-55 to 69%
    - 1-30 to 54%
    - 0 -Below 30%
- 2. How well did the teachers prepare for the classes?
  - 4 -Thoroughly
  - 3 Satisfactorily
  - 2 Poorly
  - 1 Indifferently
  - 0 Won't teach at all
- 3. How well were the teachers able to communicate?
  - 4 Always effective
  - 3 Sometimes effective
- 2 Just satisfactorily
  - 1- Generally ineffective
  - 0- Very poor communication
- 4. The teacher's approach to teaching can best be described as
  - 4- Excellent
  - 3 Very good
  - 2-Good
    - 1 Fair
  - 0-Poor

- 5. Fairness of the internal evaluation process by the teachers.

  4 Always fair

  3 Usually fair

  2 Sometimes unfair

  1 Usually unfair

  0- Unfair
- 6. Was your performance in assignments discussed with you?

  4 Every time

  3 Usually

  2 Occasionally/Sometimes

  1 Rarely
- The institute takes active interest in promoting internship, student exchange, field visit opportunities for students.
   4 Regularly
   3 Often
  - 2 Sometimes
    Rarely
    0– Never

0-Never

 The teaching and mentoring process in your institution facilitates you in cognitive, social and emotional growth.
 4 - Significantly

> 2 – Very well 2 – Moderately 1 – Marginally

0-Not at all

9. The institution provides multiple opportunities to learn and grow.

4 – Strongly agree

2-Agree

2 - Neutral

1 - Disagree

0- Strongly disagree

10. Teachers inform you about your expected outcomes.	competencies, cours	se outcomes and	d programme
4 – Every time 3 – Usually			
2- Occasionally/Sometimes			
1 - Rarely			*
0- Never		1	

- 11. Your mentor does a necessary follow-up with an assigned task to you.
  - 4 Every time
  - 3 Usually
    - 2 Occasionally/Sometimes
    - 1 Rarely
    - 0 I don't have a mentor
- 12. The teachers illustrate the concepts through examples and applications.
  - 4 Every time
  - 3-Usually
  - 2 Occasionally/Sometimes
  - 1-Rarely
  - 0 Never
- 13. The teachers identify your strengths and encourage you with providing right level of challenges.
  - 4 Fully
  - 3 Reasonably
    - 2 Partially
    - 1 Slightly
    - 0- Unable to
- 14. Teachers are able to identify your weaknesses and help you to overcome them.
  - 4 Every time
  - 3 Usually
  - 2-Occasionally/Sometimes
    - 1 Rarely
    - 0 Never

- 15. The institution makes effort to engage students in the monitoring, review and continuous quality improvement of the teaching learning process.
  - 4 Strongly agree
  - 3-Agree
  - 2 Neutral
  - 1 Disagree
  - 0 Strongly disagree
- 16. The institute/ teachers use student centric methods, such as experiential learning, participative learning and problem solving methodologies for enhancing learning experiences.
  - 4 To a great extent
  - 3 Moderate
    - 2 Some what
    - 1 Very little
    - 0 Not at all
- 17. Teachers encourage you to participate in extracurricular activities.
  - 4 Strongly agree
  - 3-Agree
  - 2 Neutral
  - 1 Disagree
  - 0 Strongly disagree
- 18. Efforts are made by the institute/ teachers to inculcate soft skills, life skills and employability skills to make you ready for the world of work.
  - 4 To a great extent
  - 3 Moderate
    - 2 Some what
    - 1 Very little
    - 0 Not at all
- What percentage of teachers use ICT tools such as LCD projector, Multimedia, etc. while teaching.
  - 4 Above 90%
  - 3 70 89%
  - 2-50-69%
  - 1 30 49%
  - 0 Below 29%

**X3** 

- 20. The overall quality of teaching-learning process in your institute is very good.
  - 4 -Strongly agree
  - 3-Agree
    - 2 Neutral
    - 1 Disagree
    - 0 Strongly disagree
  - 21. Give three observation / suggestions to improve the overall teaching learning experience in your institution.

    - a) Industrial Visit
      b) Experienced faculty
      c) Campus Drive

#### **Guidelines for Students**

NAAC (National Assessment and accreditation council) is conducting a Student Satisfaction Survey regarding Teaching – Learning and Evaluation, which will help to upgrade the quality in higher education. A student will have to respond to all the questions given in the following format with her/his sincere effort and thought. Her/his identity will not be revealed.

A) Please confirm this is a) Yes	the first and only time b) No	you answe	er this survey.	
B) Age: 20 C)	College Name: VI	PIN		
D) Gender: a) Female	□ b) Male □	c) Tra	ansgender	
E) What degree program			a) MDbil	
<ul><li>a) Bachelor's</li><li>d) Doctorate</li></ul>	b) Master's c	)	c) MPhil	
F) What subject area are	you currently pursuing	;?		
a) Arts  d) Professional	b) Commerce e) Other: (		c) Science	

- All questions should be compulsorily attempted.
- Each question has five responses, choose the most appropriate one.
- The response to the qualitative question no. 21 is student's opportunity to give suggestions or improvements; she/he can also mention weaknesses of the institute here. (Kindly restrict your response to teaching learning process only)

# Student Satisfaction Survey on Teaching Learning Process

Following are questions for online student satisfaction survey regarding teaching learning process.

1.	How much	of the	syllabus	was	covered	in	the	class?
----	----------	--------	----------	-----	---------	----	-----	--------

4-85 to 100%

3 - 70 to 84%

2-55 to 69%

1-30 to 54%

0 -Below 30%

## 2. How well did the teachers prepare for the classes?

4-Thoroughly

3 - Satisfactorily

2 - Poorly

1 - Indifferently

0 - Won't teach at all

### 3. How well were the teachers able to communicate?

4 - Always effective

3 - Sometimes effective

2 - Just satisfactorily

1- Generally ineffective

0- Very poor communication

## 4. The teacher's approach to teaching can best be described as

4- Excellent

3 - Very good

2 - Good

1 - Fair

0- Poor

5. Fairness of the internal evaluation process by the teachers. 4 - Always fair 3 - Usually fair 2 - Sometimes unfair 1 - Usually unfair 0- Unfair 6. Was your performance in assignments discussed with you? 4 - Every time 3 - Usually 2 - Occasionally/Sometimes 1 - Rarely 0- Never 7. The institute takes active interest in promoting internship, student exchange, field visit opportunities for students. 4-Regularly 3 - Often 2 - Sometimes 1 - Rarely 0- Never 8. The teaching and mentoring process in your institution facilitates you in cognitive, social and emotional growth. 4 - Significantly 3 - Very well 2 - Moderately 1 - Marginally 0-Not at all 9. The institution provides multiple opportunities to learn and grow. 4 - Strongly agree 3 - Agree 2 - Neutral

1 - Disagree

0- Strongly disagree

10. Teachers inform you about your expected compet	encies, course outcomes and programme
outcomes.	
4 – Every time	
3 – Usually	
2- Occasionally/Sometimes	
1 – Rarely	t .
0– Never	A.
11. Your mentor does a necessary follow-up with an assi	igned task to you.
A - Every time	
3 – Usually	
2 – Occasionally/Sometimes	
1 – Rarely	
0 – I don't have a mentor	
12. The teachers illustrate the concepts through example	s and applications.
4 – Every time	
3 – Usually	
2 – Occasionally/Sometimes	
1– Rarely	
0 – Never	
13. The teachers identify your strengths and encoun	rage you with providing right level of
challenges.	
4 – Fully	
3 - Reasonably	
2 – Partially	
1 – Slightly	like to X - G
0- Unable to	
14. Teachers are able to identify your weaknesses and h	elp you to overcome them.
4 – Every time	and Macont - 12
3 – Usually	
2 - Occasionally/Sometimes	

1 – Rarely 0 – Never 15. The institution makes effort to engage students in the monitoring, review and continuous quality improvement of the teaching learning process.

4 - Strongly agree

- 3 Agree
- 2 Neutral
- 1 Disagree
- 0 Strongly disagree
- 16. The institute/ teachers use student centric methods, such as experiential learning, participative learning and problem solving methodologies for enhancing learning experiences.

4 - To a great extent

- 3 Moderate
- 2 Some what
- 1 Very little
- 0 Not at all
- 17. Teachers encourage you to participate in extracurricular activities.

4 - Strongly agree

- 3 Agree
- 2 Neutral
- 1 Disagree
- 0 Strongly disagree
- 18. Efforts are made by the institute/ teachers to inculcate soft skills, life skills and employability skills to make you ready for the world of work.

4 - To a great extent

- 3 Moderate
- 2 Some what
- 1 Very little
- 0 Not at all
- What percentage of teachers use ICT tools such as LCD projector, Multimedia, etc. while teaching.

4 - Above 90%

- 3-70-89%
- 2 50 69%
- 1 30 49%
- 0 Below 29%

遊

- 20. The overall quality of teaching-learning process in your institute is very good.
  - 4 -Strongly agree
    - 3 Agree
    - 2 Neutral
    - 1 Disagree
    - 0 Strongly disagree
  - 21. Give three observation / suggestions to improve the overall teaching learning experience in your institution.
    - a) Experienced faculty
      b) Industrial Visit

    - c)

#### **Guidelines for Students**

NAAC (National Assessment and accreditation council) is conducting a Student Satisfaction Survey regarding Teaching – Learning and Evaluation, which will help to upgrade the quality in higher education. A student will have to respond to all the questions given in the following format with her/his sincere effort and thought. Her/his identity will not be revealed.

A) Please confirm this is the first and only time you answer this survey.  a) Yes  b) No
a) Yes b) No D  B) Age: 21 years C) College Name: vijaya institute of pharmaceutical science  to women
D) Gender: a) Female (b) Male c) Transgender
E) What degree program are you pursuing now?  a) Bachelor's  b) Master's  c) MPhil  d) Doctorate  e) Other (
F) What subject area are you currently pursuing?  a) Arts

- All questions should be compulsorily attempted.
- Each question has five responses, choose the most appropriate one.
- The response to the qualitative question no. 21 is student's opportunity to give suggestions or improvements; she/he can also mention weaknesses of the institute here. (Kindly restrict your response to teaching learning process only)

## Student Satisfaction Survey on Teaching Learning Process

Following are questions for online student satisfaction survey regarding teaching learning process.

- 1. How much of the syllabus was covered in the class?
  - A-85 to 100%
  - 3 70 to 84%
  - 2-55 to 69%
  - 1-30 to 54%
  - 0 -Below 30%
- 2. How well did the teachers prepare for the classes?
  - 4-Thoroughly
  - 3 Satisfactorily
  - 2 Poorly
  - 1 Indifferently
  - 0 Won't teach at all
- 3. How well were the teachers able to communicate?
  - A Always effective
    - 3 Sometimes effective
    - 2 Just satisfactorily
    - 1-Generally ineffective
    - 0- Very poor communication
- 4. The teacher's approach to teaching can best be described as
  - 4-Excellent
  - 3 Very good
  - 2 Good
  - 1 Fair
  - 0-Poor

- 5. Fairness of the internal evaluation process by the teachers.
  - 4 Always fair
  - 3 Usually fair
  - 2 Sometimes unfair
  - 1 Usually unfair
  - 0- Unfair
- 6. Was your performance in assignments discussed with you?
  - 4 Every time
  - 3 Usually
  - 2 Occasionally/Sometimes
  - 1 Rarely
  - 0-Never
- 7. The institute takes active interest in promoting internship, student exchange, field visit opportunities for students.
  - 4 Regularly
  - S/- Often
  - 2 Sometimes
  - 1 Rarely
  - 0- Never
- The teaching and mentoring process in your institution facilitates you in cognitive, social and emotional growth.
  - 4 Significantly
  - 3-Very well
  - 2 Moderately
  - 1 Marginally
  - 0- Not at all
- 9. The institution provides multiple opportunities to learn and grow.
  - 4 Strongly agree
  - 3-Agree
  - 2 Neutral
  - 1 Disagree
  - 0- Strongly disagree

- 10. Teachers inform you about your expected competencies, course outcomes and programme outcomes. 4- Every time 3 – Usually 2- Occasionally/Sometimes 1 - Rarely 0-Never
- 11. Your mentor does a necessary follow-up with an assigned task to you. ✓ - Every time
  - 3 Usually

  - 2 Occasionally/Sometimes
  - 1 Rarely
  - 0 I don't have a mentor
- 12. The teachers illustrate the concepts through examples and applications.
  - 4- Every time
  - 3 Usually
  - 2 Occasionally/Sometimes
  - 1-Rarely
  - 0 Never
- 13. The teachers identify your strengths and encourage you with providing right level of challenges.
  - 4-Fully
  - 3 Reasonably
  - 2 Partially
  - 1 Slightly
  - 0- Unable to
- 14. Teachers are able to identify your weaknesses and help you to overcome them.
  - ₩ Every time
  - 3 Usually
  - 2 Occasionally/Sometimes
  - 1 Rarely
  - 0 Never

- 15. The institution makes effort to engage students in the monitoring, review and continuous quality improvement of the teaching learning process.
  - 4 Strongly agree
  - 3-Agree
  - 2 Neutral
  - 1 Disagree
  - 0 Strongly disagree
- 16. The institute/ teachers use student centric methods, such as experiential learning, participative learning and problem solving methodologies for enhancing learning experiences.
  - 4-To a great extent
  - 3 Moderate
  - 2 Some what
  - 1 Very little
  - 0 Not at all
- 17. Teachers encourage you to participate in extracurricular activities.
  - 4- Strongly agree
  - 3 Agree
  - 2 Neutral
  - 1 Disagree
  - 0 Strongly disagree
- 18. Efforts are made by the institute/ teachers to inculcate soft skills, life skills and employability skills to make you ready for the world of work.
  - 4-To a great extent
  - 3 Moderate
  - 2 Some what
  - 1 Very little
  - 0 Not at all
- 19. What percentage of teachers use ICT tools such as LCD projector, Multimedia, etc. while teaching.
  - 4 Above 90%
  - 3 + 70 89%
  - 2 50 69%
  - 1 30 49%
  - 0 Below 29%

- 20. The overall quality of teaching-learning process in your institute is very good.
  - 4-Strongly agree
  - 3 Agree
  - 2 Neutral
  - 1 Disagree
  - 0 Strongly disagree
  - 21. Give three observation / suggestions to improve the overall teaching learning experience in your institution.
    - a) we want industrial tour
    - b) Experienced faculty
    - c) Job oppurtunities (campus Drive)

#### **Guidelines for Students**

NAAC (National Assessment and accreditation council) is conducting a Student Satisfaction Survey regarding Teaching – Learning and Evaluation, which will help to upgrade the quality in higher education. A student will have to respond to all the questions given in the following format with her/his sincere effort and thought. Her/his identity will not be revealed.

A) Please confirm this is the first and only time you answer this survey.  a) Yes  b) No  B) Age: 21400  C) College Name: Vijaya institute of pharmaceutical sciences	181 oomen
D) Gender: a) Female 🗹 b) Male 🗆 c) Transgender 🗆	
E) What degree program are you pursuing now?  a) Bachelor's  b) Master's  c) MPhil  d) Doctorate  e) Other (	
F) What subject area are you currently pursuing?  a) Arts	

- · All questions should be compulsorily attempted.
- Each question has five responses, choose the most appropriate one.
- The response to the qualitative question no. 21 is student's opportunity to give suggestions or improvements; she/he can also mention weaknesses of the institute here. (Kindly restrict your response to teaching learning process only)

### Student Satisfaction Survey on Teaching Learning Process

Following are questions for online student satisfaction survey regarding teaching learning process.

- 1. How much of the syllabus was covered in the class?
  - 4-85 to 100%
    - 3 70 to 84%
    - 2-55 to 69%
    - 1-30 to 54%
    - 0 -Below 30%
- 2. How well did the teachers prepare for the classes?
  - 4 -Thoroughly
  - 3 Satisfactorily
    - 2 Poorly
    - 1 Indifferently
    - 0 Won't teach at all
- 3. How well were the teachers able to communicate?
  - 4 Always effective
  - 3 Sometimes effective
  - 2 Just satisfactorily
  - 1- Generally ineffective
  - 0- Very poor communication
- 4. The teacher's approach to teaching can best be described as
- 4- Excellent
  - 3 Very good
  - 2 Good
  - 1 Fair
  - 0- Poor

5. Fairness of the internal evaluation process by the teachers. 4 - Always fair 3 - Usually fair 2 - Sometimes unfair 1 - Usually unfair 0- Unfair 6. Was your performance in assignments discussed with you? 4 - Every time 3 - Usually 2 - Occasionally/Sometimes 1 - Rarely 0- Never 7. The institute takes active interest in promoting internship, student exchange, field visit opportunities for students. 4 - Regularly 3 - Often 2 - Sometimes 1 - Rarely 0-Never 8. The teaching and mentoring process in your institution facilitates you in cognitive, social and emotional growth. 4 - Significantly 3 - Very well 2-Moderately 1 - Marginally 0-Not at all 9. The institution provides multiple opportunities to learn and grow. → Strongly agree

> 3 – Agree 2 – Neutral 1 – Disagree

0- Strongly disagree

<ol> <li>Teachers inform you about your expected competencies outcomes.</li> </ol>	es, course outcomes and programme
4 - Every time	
. 3 – Usually	
2- Occasionally/Sometimes	
1 – Rarely	
0- Never	
11. Your mentor does a necessary follow-up with an assigned	d task to you.
4 – Every time	
3 – Usually	
2-Occasionally/Sometimes	
1 – Rarely	
0 – I don't have a mentor	
12. The teachers illustrate the concepts through examples an	d applications.
A-Every time	
3 – Usually	
2 - Occasionally/Sometimes	
1– Rarely	
0 – Never	
	with providing right level of
13. The teachers identify your strengths and encourage	you will providing right level of
challenges.	
4 – Fully 3 – Reasonably	
2 – Partially	
1 – Slightly	
0 Unable to	
to the second bala	you to overcome them
14. Teachers are able to identify your weaknesses and help	you to overcome them.
4 – Every time	
3-Usually	
2 - Occasionally/Sometimes	

1 – Rarely 0 – Never 15. The institution makes effort to engage students in the monitoring, review and continuous quality improvement of the teaching learning process.

4 - Strongly agree

3 - Agree

2 - Neutral

1 - Disagree

0 - Strongly disagree

16. The institute/ teachers use student centric methods, such as experiential learning, participative learning and problem solving methodologies for enhancing learning experiences.

4 - To a great extent

3- Moderate

2 - Some what

1 - Very little

0 - Not at all

17. Teachers encourage you to participate in extracurricular activities.

4 - Strongly agree

3-Agree

2 - Neutral

1 - Disagree

0 - Strongly disagree

18. Efforts are made by the institute/ teachers to inculcate soft skills, life skills and employability skills to make you ready for the world of work.

4 - To a great extent

3 - Moderate

2 - Some what

1 - Very little

0 - Not at all

19. What percentage of teachers use ICT tools such as LCD projector, Multimedia, etc. while teaching.

4 - Above 90%

1 - 30 - 49%

0 - Below 29%

部

- 20. The overall quality of teaching-learning process in your institute is very good.
  - 4 -Strongly agree
  - 3-Agree
    - 2 Neutral
    - 1 Disagree
    - 0 Strongly disagree
  - 21. Give three observation / suggestions to improve the overall teaching learning experience in your institution.
    - a) we want industrial visit.
      b) Tob opportunities

    - c)

#### **Guidelines for Students**

NAAC (National Assessment and accreditation council) is conducting a Student Satisfaction Survey regarding Teaching – Learning and Evaluation, which will help to upgrade the quality in higher education. A student will have to respond to all the questions given in the following format with her/his sincere effort and thought. Her/his identity will not be revealed.

A) Please confirm this is the first and only time you answer this survey.  a) Yes  b) No  B) Age: 20  C) College Name: Vijaya institute of pharmaceutical Sciences for women.
D) Gender: a) Female ( b) Male ( c) Transgender (
E) What degree program are you pursuing now?  a) Bachelor's  b) Master's  c) MPhil  d) Doctorate  e) Other (
F) What subject area are you currently pursuing?  a) Arts

- · All questions should be compulsorily attempted.
- Each question has five responses, choose the most appropriate one.
- The response to the qualitative question no. 21 is student's opportunity to give suggestions or improvements; she/he can also mention weaknesses of the institute here. (Kindly restrict your response to teaching learning process only)

## Student Satisfaction Survey on Teaching Learning Process

Following are questions for online student satisfaction survey regarding teaching learning process.

1.	How	much	of the	syllabus	was	covered	in t	the o	class?	,
----	-----	------	--------	----------	-----	---------	------	-------	--------	---

A-85 to 100%

3 - 70 to 84%

2-55 to 69%

1-30 to 54%

0 -Below 30%

## 2. How well did the teachers prepare for the classes?

4-Thoroughly

3 - Satisfactorily

2 - Poorly

1 - Indifferently

0 - Won't teach at all

### 3. How well were the teachers able to communicate?

4 - Always effective

3 - Sometimes effective

2 - Just satisfactorily

1- Generally ineffective

0- Very poor communication

## 4. The teacher's approach to teaching can best be described as

4- Excellent

3 - Very good

2-Good

1 - Fair

0-Poor

- 5. Fairness of the internal evaluation process by the teachers.
  4 Always fair
  3 Usually fair
  2 Sometimes unfair
  1 Usually unfair
  0 Unfair
  6. Was your performance in assignments discussed with you?
  4 Every time
- 6. Was your performance in assignments discussed with your 4 Every time
  3 Usually
  2 Occasionally/Sometimes
  1 Rarely
  0 Never
- 7. The institute takes active interest in promoting internship, student exchange, field visit opportunities for students.

  A Regularly
  3 Often
  - 2 Sometimes 1 – Rarely 0– Never
- The teaching and mentoring process in your institution facilitates you in cognitive, social and emotional growth.
  - 4 Significantly
  - 3 Very well
  - 2 Moderately
  - 1 Marginally
  - 0-Not at all
- 9. The institution provides multiple opportunities to learn and grow.
  - 4 Strongly agree
    - 3 Agree
    - 2 Neutral
    - 1 Disagree
    - 0- Strongly disagree

10. Teachers inform you about your expected competencies, course outcomes and programme outcomes.

4 - Every time

- 3 Usually
- 2- Occasionally/Sometimes
- 1 Rarely
- 0-Never
- 11. Your mentor does a necessary follow-up with an assigned task to you.

A - Every time

- 3 Usually
- 2 Occasionally/Sometimes
- 1 Rarely
- 0 I don't have a mentor
- 12. The teachers illustrate the concepts through examples and applications.

4 - Every time

- 3 Usually
- 2 Occasionally/Sometimes
- 1-Rarely
- 0 Never
- 13. The teachers identify your strengths and encourage you with providing right level of challenges.

X-Fully

3 - Reasonably

- 2 Partially
- 1 Slightly
- 0- Unable to
- 14. Teachers are able to identify your weaknesses and help you to overcome them.

4 - Every time

3 - Usually

- 2 Occasionally/Sometimes
- 1 Rarely
- 0 Never

- 15. The institution makes effort to engage students in the monitoring, review and continuous quality improvement of the teaching learning process.
  - 4 Strongly agree
    - 3 Agree
    - 2 Neutral
    - 1 Disagree
    - 0 Strongly disagree
- 16. The institute/ teachers use student centric methods, such as experiential learning, participative learning and problem solving methodologies for enhancing learning experiences.
  - 4 To a great extent
    - 3 Moderate
    - 2 Some what
    - 1 Very little
    - 0 Not at all
- 17. Teachers encourage you to participate in extracurricular activities.
  - 4 Strongly agree
  - 3 Agree
  - 2 Neutral
  - 1 Disagree
  - 0 Strongly disagree
- 18. Efforts are made by the institute/ teachers to inculcate soft skills, life skills and employability skills to make you ready for the world of work.
  - 4 To a great extent
  - 3 Moderate
  - 2 Some what
  - 1 Very little
  - 0 Not at all
- 19. What percentage of teachers use ICT tools such as LCD projector, Multimedia, etc. while teaching.
  - 4 Above 90%
  - 3-70-89%
  - 2 50 69%
  - 1 30 49%
  - 0 Below 29%

20. The overall quality of teaching-learning process in your institute is very good.

4-Strongly agree

- 3 Agree
- 2 Neutral
- 1 Disagree
- 0 Strongly disagree
- 21. Give three observation / suggestions to improve the overall teaching learning experience in your institution.

a) Improve the quality of education by using LCD projectors while teaching.

b) Industrial risit

- c) Compus dive.

#### **Guidelines for Students**

NAAC (National Assessment and accreditation council) is conducting a Student Satisfaction Survey regarding Teaching – Learning and Evaluation, which will help to upgrade the quality in higher education. A student will have to respond to all the questions given in the following format with her/his sincere effort and thought. Her/his identity will not be revealed.

A) Please confirm this is the first and only t	time you answer this survey.	
a) Yes b) No B) Age: 20 C) College Name:	vijaya Institute of	pharmaceutical sciences
D) Gender: a) Female \( \square \) b) Male	c) Transgender	
E) What degree program are you pursuing a a) Bachelor's		
F) What subject area are you currently purs  a) Arts	e c) Science	<b>∠</b>

- All questions should be compulsorily attempted.
- Each question has five responses, choose the most appropriate one.
- The response to the qualitative question no. 21 is student's opportunity to give suggestions or improvements; she/he can also mention weaknesses of the institute here. (Kindly restrict your response to teaching learning process only)

## Student Satisfaction Survey on Teaching Learning Process

Following are questions for online student satisfaction survey regarding teaching learning process.

- 1. How much of the syllabus was covered in the class?
  - A-85 to 100%
    - 3 70 to 84%
    - 2-55 to 69%
    - 1-30 to 54%
    - 0 -Below 30%
- 2. How well did the teachers prepare for the classes?
  - 4-Thoroughly
  - 3 Satisfactorily
  - 2 Poorly
  - 1 Indifferently
  - 0 Won't teach at all
- 3. How well were the teachers able to communicate?
  - 4 Always effective
  - 3-Sometimes effective
  - 2 Just satisfactorily
  - 1-Generally ineffective
  - 0- Very poor communication
- 4. The teacher's approach to teaching can best be described as
  - 4-Excellent
  - 3 Very good
  - 2 Good
  - 1 Fair
  - 0-Poor

- 5. Fairness of the internal evaluation process by the teachers.

  4 Always fair
  3 Usually fair
  2 Sometimes unfair
  1 Usually unfair
  0 Unfair

  6. Was your performance in assignments discussed with you?

  4 Every time
  3 Usually
  2 Occasionally/Sometimes
- The institute takes active interest in promoting internship, student exchange, field visit
  opportunities for students.
   4 Regularly
  - 3 Often
    2 Sometimes
    1 Rarely
    0 Never

1 – Rarely 0– Never

- The teaching and mentoring process in your institution facilitates you in cognitive, social and emotional growth.
  - 4 Significantly
  - 3 Very well
  - 2 Moderately
  - 1 Marginally
  - 0-Not at all
- 9. The institution provides multiple opportunities to learn and grow.
  - 4 Strongly agree
  - 3 Agree
  - 2-Neutral
  - 1 Disagree
  - 0- Strongly disagree

10. Teachers inform you about your expected competencies, course outcomes and programme
outcomes.
4 – Every time
3 – Usually
2- Occasionally/Sometimes
1 – Rarely
0- Never
11. Your mentor does a necessary follow-up with an assigned task to you.
4 – Every time
3-Usually
2 - Occasionally/Sometimes
1 – Rarely
0 – I don't have a mentor
12. The teachers illustrate the concepts through examples and applications.
4 – Every time
3 - Usually
2 – Occasionally/Sometimes
1– Rarely
0 – Never
12 The trackers identify your strongths and anapurage you with providing right level of
13. The teachers identify your strengths and encourage you with providing right level of challenges.
4 – Fully
3—Reasonably
2 – Partially
1 – Slightly
0- Unable to
14. Teachers are able to identify your weaknesses and help you to overcome them.
4 – Every time
3 – Usually
2 - Occasionally/Sometimes

1 – Rarely 0 – Never

- 15. The institution makes effort to engage students in the monitoring, review and continuous quality improvement of the teaching learning process.
  - 4 Strongly agree
  - 3-Agree
    - 2 Neutral
    - 1 Disagree
    - 0 Strongly disagree
- 16. The institute/ teachers use student centric methods, such as experiential learning, participative learning and problem solving methodologies for enhancing learning experiences.
  - 4 To a great extent
  - 3-Moderate
    - 2 Some what
    - 1 Very little
    - 0 Not at all
- 17. Teachers encourage you to participate in extracurricular activities.
  - 4-Strongly agree
  - 3 Agree
  - 2 Neutral
  - 1 Disagree
  - 0 Strongly disagree
- 18. Efforts are made by the institute/ teachers to inculcate soft skills, life skills and employability skills to make you ready for the world of work.
  - 4 To a great extent
  - 3-Moderate
  - 2 Some what
  - 1 Very little
  - 0 Not at all
- What percentage of teachers use ICT tools such as LCD projector, Multimedia, etc. while teaching.
  - 4 Above 90%
  - *3*-70-89%
  - 2 50 69%
  - 1 30 49%
  - 0 Below 29%

- 20. The overall quality of teaching-learning process in your institute is very good.
  - 4 -Strongly agree
  - 3/Agree
    - 2 Neutral
    - 1 Disagree
    - 0 Strongly disagree
  - 21. Give three observation / suggestions to improve the overall teaching learning experience in your institution.
    - a) Digital teaching frequently
    - b) coe want Industrial tour
    - c) more placement are required.

#### **Guidelines for Students**

NAAC (National Assessment and accreditation council) is conducting a Student Satisfaction Survey regarding Teaching – Learning and Evaluation, which will help to upgrade the quality in higher education. A student will have to respond to all the questions given in the following format with her/his sincere effort and thought. Her/his identity will not be revealed.

A) Please confirm this is	the first and only time yo	ou answer this survey.	
a) Yes		)	-0.000000000001
B) Age: 22 C)	College Name: VIJA	A D MITITUTE	OF PHARMACEUTICAL OMEN
D) C deric a) Famala	b) Male □	c) Transgender	OMEN
D) Gender: a) Female	₩ b) Male	c) Transgender	
E) What degree program	are you pursuing now?		
a) Bachelor's		c) MPhil	
d) Doctorate	e) Other (	)	
F) What subject area are	you currently pursuing?		
a) Arts	b) Commerce	c) Science	
d) Professional	e) Other: (	)	

#### Instructions to fill the questionnaire

- All questions should be compulsorily attempted.
- Each question has five responses, choose the most appropriate one.
- The response to the qualitative question no. 21 is student's opportunity to give suggestions or improvements; she/he can also mention weaknesses of the institute here. (Kindly restrict your response to teaching learning process only)

## Student Satisfaction Survey on Teaching Learning Process

- 1. How much of the syllabus was covered in the class?
  - 4-85 to 100%
  - 3-70 to 84%
    - 2-55 to 69%
    - 1-30 to 54%
    - 0-Below 30%
- 2. How well did the teachers prepare for the classes?
  - 4 -Thoroughly
  - 3-Satisfactorily
    - 2 Poorly
    - 1 Indifferently
    - 0 Won't teach at all
- 3. How well were the teachers able to communicate?
  - A-Always effective
    - 3 Sometimes effective
    - 2 Just satisfactorily
    - 1-Generally ineffective
    - 0- Very poor communication
- 4. The teacher's approach to teaching can best be described as
  - 4- Excellent
  - 3-Very good
  - 2-Good
  - 1 Fair
  - 0-Poor

- 5. Fairness of the internal evaluation process by the teachers.
  4 Always fair
  2 Usually fair
  2 Sometimes unfair
  1 Usually unfair
  0 Unfair
  6. Was your performance in assignments discussed with you?
  4 Every time
  3 Usually
- 6. Was your performance in assignments discussed with you 4 Every time

  3-Usually
  2-Occasionally/Sometimes
  1-Rarely
  0-Never
- The institute takes active interest in promoting internship, student exchange, field visit opportunities for students.
   4 Regularly
   3 Often

2 – Sometimes 1 – Rarely 0– Never

8. The teaching and mentoring process in your institution facilitates you in cognitive, social and emotional growth.

4 – Significantly
3 – Very well
Moderately
1 – Marginally
0 – Not at all

9. The institution provides multiple opportunities to learn and grow.

4 – Strongly agree
3 – Agree

2 - Neutral

1 – Disagree

0- Strongly disagree

- 10. Teachers inform you about your expected competencies, course outcomes and programme outcomes.
  - 4 Every time

- Usually

- 2-Occasionally/Sometimes
- 1 Rarely
- 0-Never
- 11. Your mentor does a necessary follow-up with an assigned task to you.
  - 4 Every time
  - 3 Usually
  - 2 Occasionally/Sometimes

1-Rarely

- 0 I don't have a mentor
- 12. The teachers illustrate the concepts through examples and applications.
  - 4 Every time

-3-Usually

- 2 Occasionally/Sometimes
- 1-Rarely
- 0-Never
- 13. The teachers identify your strengths and encourage you with providing right level of challenges.

4 - Fully

3 - Reasonably

3/- Partially

- 1 Slightly
- 0- Unable to
- 14. Teachers are able to identify your weaknesses and help you to overcome them.
  - 4 Every time
  - 3 Usually

2-Occasionally/Sometimes

- 1 Rarely
- 0 Never

- 15. The institution makes effort to engage students in the monitoring, review and continuous quality improvement of the teaching learning process.
  - 4 Strongly agree
  - 3 Agree
  - 2/- Neutral
  - 1 Disagree
  - 0 Strongly disagree
- 16. The institute/ teachers use student centric methods, such as experiential learning, participative learning and problem solving methodologies for enhancing learning experiences.
  - 4 To a great extent
  - 3 Moderate
  - 2/-Some what
    - 1 Very little
  - 0 Not at all
- 17. Teachers encourage you to participate in extracurricular activities.
  - 4 Strongly agree
  - 3-Agree
  - 2 Neutral
  - 1 Disagree
  - 0 Strongly disagree
- 18. Efforts are made by the institute/ teachers to inculcate soft skills, life skills and employability skills to make you ready for the world of work.
  - 4 To a great extent
  - √3 Moderate
    - 2 Some what
    - 1 Very little
    - 0 Not at all
- What percentage of teachers use ICT tools such as LCD projector, Multimedia, etc. while teaching.
  - 4 Above 90%
  - 3-70-89%
  - 2-50-69%
    - 1 30 49%
    - 0 Below 29%

- 20. The overall quality of teaching-learning process in your institute is very good.
  - 4 -Strongly agree
  - 3-Agree
    - 2 Neutral
    - 1 Disagree
    - 0 Strongly disagree
  - Give three observation / suggestions to improve the overall teaching learning experience in your institution.
    - a) Experienced faculty.
    - » Industrial visits for better understanding about industries.
    - · Better examples.

#### Guidelines for Students

NAAC (National Assessment and accreditation council) is conducting a Student Satisfaction Survey regarding Teaching – Learning and Evaluation, which will help to upgrade the quality in higher education. A student will have to respond to all the questions given in the following format with her/his sincere effort and thought. Her/his identity will not be revealed.

A) Please confirm this is the first and	only time you	answer this survey.		
a) Yes 🗹	b) No $\square$			SCIENCES FOR
B) Age: 21 C) College Nar	ne: VIJYA	INSTITUTE OF WOMEN	PHARMACEUT ICAL	
D) Gender: a) Female 🗹 b) Male		c) Transgender		
E) What degree program are you purs a) Bachelor's  b) Mass d) Doctorate  e) Othe	er's 🗆	c) MPhil		
F) What subject area are you currently a) Arts		c) Science	<b>T</b>	. 4

#### Instructions to fill the questionnaire

- All questions should be compulsorily attempted.
- Each question has five responses, choose the most appropriate one.
- The response to the qualitative question no. 21 is student's opportunity to give suggestions or improvements; she/he can also mention weaknesses of the institute here. (Kindly restrict your response to teaching learning process only)

Rednitha .

## Student Satisfaction Survey on Teaching Learning Process

- 1. How much of the syllabus was covered in the class? 4-85 to 100%
  - 3-70 to 84%
  - 2-55 to 69%
  - 1-30 to 54%
  - 0 -Below 30%
- 2. How well did the teachers prepare for the classes?
  - 4 -Thoroughly
  - 3-Satisfactorily
  - 2 Poorly
  - 1 Indifferently
  - 0 Won't teach at all
- 3. How well were the teachers able to communicate?
  - A-Always effective
  - 3 Sometimes effective
  - 2 Just satisfactorily
  - 1- Generally ineffective
  - 0- Very poor communication
- 4. The teacher's approach to teaching can best be described as
  - 4- Excellent
  - 3-Very good
  - 2 Good
  - 1 Fair
  - 0-Poor

- Fairness of the internal evaluation process by the teachers.
   4 Always fair
   Usually fair
  - 2 Sometimes unfair
  - 1 Usually unfair
  - 0-Unfair
- 6. Was your performance in assignments discussed with you?
  - 4 Every time
  - 3-Usually
  - 2 Occasionally/Sometimes
  - 1 Rarely
  - 0- Never
- 7. The institute takes active interest in promoting internship, student exchange, field visit opportunities for students.
  - 4 Regularly
  - 3 Often
  - 2 Sometimes
  - Y-Rarely
  - 0-Never
- 8. The teaching and mentoring process in your institution facilitates you in cognitive, social and emotional growth.
  - 4 Significantly
  - 3 Very well
  - 2-Moderately
  - 1 Marginally
  - 0-Not at all
- 9. The institution provides multiple opportunities to learn and grow.
  - 4 Strongly agree
  - 3 Agree
  - 2-Neutral
  - 1 Disagree
  - 0- Strongly disagree

	competencies, course outcomes and programme
outcomes.  4 – Every time	
3 Usually	
2- Occasionally/Sometimes	
1 – Rarely	
0- Never	

- 11. Your mentor does a necessary follow-up with an assigned task to you. 4 Every time
  - 3 Usually
  - 2 Occasionally/Sometimes
  - 1 Rarely
  - 0 I don't have a mentor
- 12. The teachers illustrate the concepts through examples and applications.
  - 4 Every time
  - 3-Usually
  - 2 Occasionally/Sometimes
  - 1- Rarely
  - 0-Never
- 13. The teachers identify your strengths and encourage you with providing right level of challenges.
  - 4 Fully
  - 3 Reasonably
  - 2 Partially
  - 1 Slightly
  - 0- Unable to
- 14. Teachers are able to identify your weaknesses and help you to overcome them.
  - 4 Every time
  - 3 Usually
  - 2 Occasionally/Sometimes
  - 1 Rarely
  - 0 Never

- 15. The institution makes effort to engage students in the monitoring, review and continuous quality improvement of the teaching learning process.
  - → Strongly agree
    - 3 Agree
    - 2 Neutral
    - 1 Disagree
    - 0 Strongly disagree
- 16. The institute/ teachers use student centric methods, such as experiential learning, participative learning and problem solving methodologies for enhancing learning experiences.
  - 4 To a great extent
  - 3-Moderate
  - 2 Some what
  - 1 Very little
  - 0 Not at all
- 17. Teachers encourage you to participate in extracurricular activities.
  - 4 Strongly agree
  - 3-Agree
  - 2 Neutral
  - 1 Disagree
  - 0 Strongly disagree
- 18. Efforts are made by the institute/ teachers to inculcate soft skills, life skills and employability skills to make you ready for the world of work.
  - 4 To a great extent
  - 3-Moderate
  - 2 Some what
  - 1 Very little
  - 0 Not at all
- What percentage of teachers use ICT tools such as LCD projector, Multimedia, etc. while teaching.
  - 4 Above 90%
  - 3 70 89%
  - 2-50-69%
  - 1 30 49%
  - 0 Below 29%

- 20. The overall quality of teaching-learning process in your institute is very good.
  - 4 -Strongly agree
  - 3-Agree
  - 2 Neutral
  - 1 Disagree
  - 0 Strongly disagree
  - 21. Give three observation / suggestions to improve the overall teaching learning experience in your institution.
    - a) Disital class for better understanding
      b) Better example
      c) Experinced faculty

#### **Guidelines for Students**

NAAC (National Assessment and accreditation council) is conducting a Student Satisfaction Survey regarding Teaching – Learning and Evaluation, which will help to upgrade the quality in higher education. A student will have to respond to all the questions given in the following format with her/his sincere effort and thought. Her/his identity will not be revealed.

<ul><li>A) Please confirm this i</li><li>a) Yes</li></ul>	s the first and only to b) No	ime you	answer this survey.	
B) Age: 214rs (	C) College Name: \	IIPINI		
D) Gender: a) Femal	le   b) Male		c) Transgender	
E) What degree program	n are you pursuing r	now?	NAME I	
<ul><li>a) Bachelor's</li><li>d) Doctorate</li></ul>	b) Master's e) Other (		c) MPhil	U
F) What subject area ar	e you currently purs	uing?		
a) Arts  d) Professional	b) Commerce	. (	c) Science	

#### Instructions to fill the questionnaire

- All questions should be compulsorily attempted.
- Each question has five responses, choose the most appropriate one.
- The response to the qualitative question no. 21 is student's opportunity to give suggestions or improvements; she/he can also mention weaknesses of the institute here. (Kindly restrict your response to teaching learning process only)

Bhuvanewali

Page 1

# Student Satisfaction Survey on Teaching Learning Process

- 1. How much of the syllabus was covered in the class?
  - 4 85 to 100%
  - 3 70 to 84%
  - 2/- 55 to 69%
  - 1-30 to 54%
  - 0 -Below 30%
- 2. How well did the teachers prepare for the classes?
  - 4 Thoroughly
  - 3-Satisfactorily
  - 2 Poorly
  - 1 Indifferently
  - 0 Won't teach at all
- 3. How well were the teachers able to communicate?
  - 4-Always effective
    - 3 Sometimes effective
    - 2 Just satisfactorily
    - 1-Generally ineffective
    - 0- Very poor communication
- 4. The teacher's approach to teaching can best be described as
  - 4- Excellent
  - 3-Very good
  - 2 Good
  - 1 Fair
  - 0-Poor

- 5. Fairness of the internal evaluation process by the teachers. 4-Always fair 3 - Usually fair 2 - Sometimes unfair 1 - Usually unfair 0-Unfair 6. Was your performance in assignments discussed with you? · 4 - Every time 3-Usually 2 - Occasionally/Sometimes 1 - Rarely 0-Never 7. The institute takes active interest in promoting internship, student exchange, field visit opportunities for students. 4 - Regularly 3-Often 2 - Sometimes 1 - Rarely 0-Never 8. The teaching and mentoring process in your institution facilitates you in cognitive, social and emotional growth. 4 - Significantly .3 - Very well 2 - Moderately 1 - Marginally 0-Not at all
  - 9. The institution provides multiple opportunities to learn and grow.
    - 4 Strongly agree

3-Agree

- 2 Neutral
- 1 Disagree
- 0-Strongly disagree

- 10. Teachers inform you about your expected competencies, course outcomes and programme outcomes.
  - 4 Every time
  - 3-Usually
  - 2-Occasionally/Sometimes
  - 1 Rarely
  - 0-Never
- 11. Your mentor does a necessary follow-up with an assigned task to you.
  - 4 Every time
  - √3 Usually
    - 2 Occasionally/Sometimes
    - 1 Rarely
    - 0 I don't have a mentor
- 12. The teachers illustrate the concepts through examples and applications.
  - 4-Every time
  - · 3 Usually
  - 2 Occasionally/Sometimes
  - 1-Rarely
  - 0 Never
- 13. The teachers identify your strengths and encourage you with providing right level of challenges.
  - 4 Fully
  - 3/Reasonably
  - 2 Partially
  - 1 Slightly
  - 0- Unable to
- 14. Teachers are able to identify your weaknesses and help you to overcome them.
  - 4 Every time
  - 3 Usually
  - 2-Occasionally/Sometimes
    - 1 Rarely
    - 0 Never

- 15. The institution makes effort to engage students in the monitoring, review and continuous quality improvement of the teaching learning process.
  - 4 Strongly agree

3-Agree

- 2 Neutral
- 1 Disagree
- 0 Strongly disagree
- 16. The institute/ teachers use student centric methods, such as experiential learning, participative learning and problem solving methodologies for enhancing learning experiences.

√— To a great extent

- 3 Moderate
- 2 Some what
- 1 Very little
- 0 Not at all
- 17. Teachers encourage you to participate in extracurricular activities.
  - 4 Strongly agree
  - 3-Agree
  - 2 Neutral
  - 1 Disagree
  - 0 Strongly disagree
- 18. Efforts are made by the institute/ teachers to inculcate soft skills, life skills and employability skills to make you ready for the world of work.
  - 4 To a great extent
  - 3 Moderate
  - 2 Some what
  - 1 Very little
  - 0 Not at all
- What percentage of teachers use ICT tools such as LCD projector, Multimedia, etc. while teaching.

$$2 - 50 - 69\%$$

$$1 - 30 - 49\%$$

- 20. The overall quality of teaching-learning process in your institute is very good.
  - 4 -Strongly agree
  - 3 Agree
    - 2 Neutral
    - 1 Disagree
    - 0 Strongly disagree
  - 21. Give three observation / suggestions to improve the overall teaching learning experience in your institution.
    - a) Industrial Visits.
    - b) Degital Teachings Inequently.
    - o) Experienced faultier

#### **Guidelines for Students**

NAAC (National Assessment and accreditation council) is conducting a Student Satisfaction Survey regarding Teaching – Learning and Evaluation, which will help to upgrade the quality in higher education. A student will have to respond to all the questions given in the following format with her/his sincere effort and thought. Her/his identity will not be revealed.

A) Please confirm this is	the first and only tir	ne you ansv	ver this survey.		
a) Yes	ø b) No			1 41	· · · · · · · ·
a) Yes (B) Age: Q (C)		100		pharma certical	School Los
D) Gender: a) Female	b) Male	□ c) T	ransgender		
E) What degree program	are you pursuing no	ow?			
	b) Master's		c) MPhil		
d) Doctorate	□ e) Other (	)			
F) What subject area are	you currently pursu	ing?			
a) Arts	b) Commerce		c) Science		
d) Professional	e) Othe	er: (	)		. * •

#### Instructions to fill the questionnaire

- All questions should be compulsorily attempted.
- Each question has five responses, choose the most appropriate one.
- The response to the qualitative question no. 21 is student's opportunity to give suggestions or improvements; she/he can also mention weaknesses of the institute here. (Kindly restrict your response to teaching learning process only)

P. Rupa Svee. 2.

## Student Satisfaction Survey on Teaching Learning Process

- 1. How much of the syllabus was covered in the class?
  - 4 85 to 100%
  - 3 70 to 84%
  - 2-55 to 69%
  - 1-30 to 54%
  - 0-Below 30%
- 2. How well did the teachers prepare for the classes?
  - 4-Thoroughly
  - 3 Satisfactorily
    - 2 Poorly
    - 1 Indifferently
    - 0 Won't teach at all
- 3. How well were the teachers able to communicate?
  - 4 Always effective
  - 3 Sometimes effective
  - 2 Just satisfactorily
  - 1- Generally ineffective
  - 0- Very poor communication
- 4. The teacher's approach to teaching can best be described as
  - 4-Excellent
  - √3 Very good
  - 2 Good
  - 1 Fair
  - 0-Poor

- 5. Fairness of the internal evaluation process by the teachers. 4 - Always fair 3 - Usually fair 2 - Sometimes unfair 1 - Usually unfair 0-Unfair 6. Was your performance in assignments discussed with you? 4-Every time 3 – Usually 2 - Occasionally/Sometimes 1 - Rarely 0-Never 7. The institute takes active interest in promoting internship, student exchange, field visit opportunities for students. 4-Regularly 3 - Often 2 - Sometimes 1 - Rarely 0-Never 8. The teaching and mentoring process in your institution facilitates you in cognitive, social and emotional growth. 4 - Significantly 13- Very well
  - 9. The institution provides multiple opportunities to learn and grow.
    - 4 Strongly agree

2 – Moderately 1 – Marginally 0– Not at all

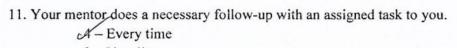
3-Agree

2 - Neutral

1 - Disagree

0- Strongly disagree

10. Teachers inform you about your expected	I competencies, course outcomes a	nd programme
outcomes.		
4 - Every time		**
3 – Usually		
2- Occasionally/Sometimes		
1 - Rarely		
0 Never		



- 3 Usually2 Occasionally/Sometimes
- 1 Rarely 0 - I don't have a mentor
- 12. The teachers illustrate the concepts through examples and applications.

  4 Every time
  - 3 Usually
  - 2 Occasionally/Sometimes
  - 1-Rarely
  - 0 Never
- 13. The teachers identify your strengths and encourage you with providing right level of challenges.
  - 4 Eully
  - 3 Reasonably
  - 2 Partially
  - 1 Slightly
  - 0- Unable to
- 14. Teachers are able to identify your weaknesses and help you to overcome them.
  - 4 Every time
  - 2 Usually
  - 2 Occasionally/Sometimes
  - 1 Rarely
  - 0-Never

- 15. The institution makes effort to engage students in the monitoring, review and continuous quality improvement of the teaching learning process.
  - 4 Strongly agree
  - -3 Agree
  - 2 Neutral
  - 1 Disagree
  - 0 Strongly disagree
- 16. The institute/ teachers use student centric methods, such as experiential learning, participative learning and problem solving methodologies for enhancing learning experiences.
  - ✓ To a great extent
  - 3 Moderate
  - 2 Some what
  - 1 Very little
  - 0 Not at all
- 17. Teachers encourage you to participate in extracurricular activities.
  - 4 Strongly agree
  - 3 Agree
  - 2 Neutral
  - 1 Disagree
  - 0 Strongly disagree
- 18. Efforts are made by the institute/ teachers to inculcate soft skills, life skills and employability skills to make you ready for the world of work.
  - 4 To a great extent
    - 3 Moderate
    - 2 Some what
    - 1 Very little
    - 0 Not at all
- 19. What percentage of teachers use ICT tools such as LCD projector, Multimedia, etc. while teaching.
  - 4 Above 90%
  - 3-70-89%
  - 2-50-69%
  - 1 30 49%
  - 0 Below 29%

- 20. The overall quality of teaching-learning process in your institute is very good.
  - 4 -Strongly agree
  - 3-Agree
  - 2 Neutral
  - 1 Disagree
  - 0 Strongly disagree
  - 21. Give three observation / suggestions to improve the overall teaching learning experience in your institution.

    - Better examples. Experienced faculty.
    - about industries.

#### **Guidelines for Students**

NAAC (National Assessment and accreditation council) is conducting a Student Satisfaction Survey regarding Teaching – Learning and Evaluation, which will help to upgrade the quality in higher education. A student will have to respond to all the questions given in the following format with her/his sincere effort and thought. Her/his identity will not be revealed.

A) Please confir	m this is the first and	only time you ans	wer this survey.		
a) Y	les 📦 l	) No 🗆			
B) Age: 21	C) College Nan	ie: Vijaya 9nst	ilute of pr	rarmaceutical	Sciences For Women
D) Gender: a	) Female 🖾 b) Male	□ c) 7	Гransgender		
, -	program are you purs				
a) Bache	elor's 🖾 b) Maste		c) MPhil		
d) Docto	orate   e) Other	( )			
F) What subject	area are you currently	pursuing?			
a) Arts	b) Com	nerce $\square$	c) Science		
d) Profes	ssional	e) Other: (	)		. * •

#### Instructions to fill the questionnaire

- All questions should be compulsorily attempted.
- Each question has five responses, choose the most appropriate one.
- The response to the qualitative question no. 21 is student's opportunity to give suggestions or improvements; she/he can also mention weaknesses of the institute here. (Kindly restrict your response to teaching learning process only)

Pag

R. Menaka Devi.

## Student Satisfaction Survey on Teaching Learning Process

- 1. How much of the syllabus was covered in the class?
  - 4-85 to 100%
    - 3 70 to 84%
    - 2-55 to 69%
    - 1-30 to 54%
    - 0 -Below 30%
- 2. How well did the teachers prepare for the classes?
  - 4 -Thoroughly
  - 3-Satisfactorily
  - 2 Poorly
  - 1 Indifferently
  - 0 Won't teach at all
- 3. How well were the teachers able to communicate?
  - 4 Always effective
  - 3 Sometimes effective
  - 2 Just satisfactorily
  - 1- Generally ineffective
  - 0- Very poor communication
- 4. The teacher's approach to teaching can best be described as
  - 4-Excellent
  - 2-Very good
    - 2 Good
    - 1 Fair
    - 0-Poor

- 5. Fairness of the internal evaluation process by the teachers.

  4 Always fair
  3 Usually fair
  2 Sometimes unfair
  1 Usually unfair
  0 Unfair
- 6. Was your performance in assignments discussed with you?

  4 Every time
  3 Usually

  C-Occasionally/Sometimes
  1 Rarely
  0-Never
- The institute takes active interest in promoting internship, student exchange, field visit opportunities for students.
   4 Regularly
   3 Often
  - 2 Sometimes
  - 0- Never
- 8. The teaching and mentoring process in your institution facilitates you in cognitive, social and emotional growth.
  - 4 Significantly
  - 3-Very well
  - 2 Moderately
  - 1 Marginally
  - 0-Not at all
- 9. The institution provides multiple opportunities to learn and grow.
  - A=Strongly agree
    - 3 Agree
    - 2 Neutral
    - 1 Disagree
    - 0- Strongly disagree

10. Teachers inform you about your expected	competencies,	course out	comes and	programme
outcomes.				
4 – Every time				
3 - Usually				
2- Occasionally/Sometimes				
1 - Rarely				
0– Never		DA .		

- 11. Your mentor does a necessary follow-up with an assigned task to you. 4 Every time

  - 3 Usually
  - 2 Occasionally/Sometimes
  - 1 Rarely
  - 0 I don't have a mentor
- 12. The teachers illustrate the concepts through examples and applications.
  - 4- Every time
    - 3 Usually
    - 2 Occasionally/Sometimes
    - 1-Rarely
    - 0 Never
- 13. The teachers identify your strengths and encourage you with providing right level of challenges.
  - 4 Fully
  - -3 Reasonably
  - 2 Partially
  - 1 Slightly
  - 0- Unable to
- 14. Teachers are able to identify your weaknesses and help you to overcome them.
  - 4-Every time
    - 3 Usually
    - 2 Occasionally/Sometimes
    - 1 Rerely
    - 0-Never

- 15. The institution makes effort to engage students in the monitoring, review and continuous quality improvement of the teaching learning process.
  - 4 Strongly agree
  - 3 Agree
  - 2 Neutral
  - 1 Disagree
  - 0 Strongly disagree
- 16. The institute/ teachers use student centric methods, such as experiential learning, participative learning and problem solving methodologies for enhancing learning experiences.
  - √—To a great extent
    - 3 Moderate
    - 2 Some what
    - 1 Very little
    - 0 Not at all
- 17. Teachers encourage you to participate in extracurricular activities.
  - 4 Strongly agree
    - 3 Agree
    - 2 Neutral
    - 1 Disagree
    - 0 Strongly disagree
- 18. Efforts are made by the institute/ teachers to inculcate soft skills, life skills and employability skills to make you ready for the world of work.
  - 4-To a great extent
    - 3 Moderate
    - 2 Some what
    - 1 Very little
    - 0 Not at all
- What percentage of teachers use ICT tools such as LCD projector, Multimedia, etc. while teaching.
  - 4 Above 90%
  - 3-70-89%
    - 2 50 69%
    - 1 30 49%
    - 0 Below 29%

- 20. The overall quality of teaching-learning process in your institute is very good.
  - 4=Strongly agree
    - 3 Agree
    - 2 Neutral
    - 1 Disagree
    - 0 Strongly disagree
  - 21. Give three observation / suggestions to improve the overall teaching learning experience in your institution.
    - a) Need Experienced faculties
    - b) Understandable live examples.
    - c) Digital Cearning with effective ppts.
    - d, we want Industrial tous.

#### **Guidelines for Students**

NAAC (National Assessment and accreditation council) is conducting a Student Satisfaction Survey regarding Teaching – Learning and Evaluation, which will help to upgrade the quality in higher education. A student will have to respond to all the questions given in the following format with her/his sincere effort and thought. Her/his identity will not be revealed.

A) Please confirm this is the first and of a) Yes b	nly time you answer this survey.
B) Age: 21 C) College Nam	1
D) Gender: a) Female ( b) Male	□ c) Transgender □
E) What degree program are you pursu  a) Bachelor's   b) Maste	ing now?
d) Doctorate	
F) What subject area are you currently	•
a) Arts	erce c) Science c

#### Instructions to fill the questionnaire

- All questions should be compulsorily attempted.
- Each question has five responses, choose the most appropriate one.
- The response to the qualitative question no. 21 is student's opportunity to give suggestions or improvements; she/he can also mention weaknesses of the institute here. (Kindly restrict your response to teaching learning process only)

## Student Satisfaction Survey on Teaching Learning Process

- 1. How much of the syllabus was covered in the class?
  - 4 85 to 100%
  - 3-70 to 84%
  - 2-55 to 69%
  - 1-30 to 54%
  - 0 -Below 30%
- 2. How well did the teachers prepare for the classes?
  - 4 Thoroughly
  - 3-Satisfactorily
  - 2 Poorly
  - 1 Indifferently
  - 0 Won't teach at all
- 3. How well were the teachers able to communicate?
  - 4-Always effective
  - 3 Sometimes effective
  - 2 Just satisfactorily
  - 1- Generally ineffective
  - 0- Very poor communication
- 4. The teacher's approach to teaching can best be described as
  - 4-Excellent
  - 3-Very good
  - 2 Good
  - 1 Fair
  - 0-Poor

- 5. Fairness of the internal evaluation process by the teachers. 4 - Always fair 3-Usually fair 2 - Sometimes unfair 1 - Usually unfair 0-Unfair 6. Was your performance in assignments discussed with you? 4- Every time 3 - Usually 2 - Occasionally/Sometimes 1 - Rarely 0-Never 7. The institute takes active interest in promoting internship, student exchange, field visit opportunities for students. 4 - Regularly 3/Often 2 - Sometimes 1 - Rarely 0-Never 3. The teaching and mentoring process in your institution facilitates you in cognitive, social and emotional growth. 4 - Significantly 3-Very well 2 - Moderately 1 - Marginally 0-- Not at all
  - 9. The institution provides multiple opportunities to learn and grow.
    - 4 Strongly agree
    - 3/Agree
    - 2 Neutral
    - 1 Disagree
    - 0- Strongly disagree

- 10. Teachers inform you about your expected competencies, course outcomes and programme outcomes.
  - 4 Every time
  - 3-Usually
  - 2-Occasionally/Sometimes
  - 1 Rarely
  - 0-Never
- 11. Your mentor does a necessary follow-up with an assigned task to you.
  - 4-Every time
    - 3 Usually
    - 2 Occasionally/Sometimes
  - 1 Rarely
  - 0-I don't have a mentor
- 12. The teachers illustrate the concepts through examples and applications.
  - 4-Every time
  - 3 Usually
  - 2 Occasionally/Sometimes
  - 1-Rarely
  - 0 Never
- 13. The teachers identify your strengths and encourage you with providing right level of challenges.
  - 4 Fully
  - 3-Reasonably
  - 2 Partially
  - 1 Slightly
  - 0- Unable to
- 14. Teachers are able to identify your weaknesses and help you to overcome them.
  - 4 Every time
  - → Usually
  - 2 Occasionally/Sometimes
  - 1 Rarely
  - 0 Never

- 15. The institution makes effort to engage students in the monitoring, review and continuous quality improvement of the teaching learning process.
  - 4 Strongly agree
  - 3-Agree
  - 2 Neutral
  - 1 Disagree
  - 0 Strongly disagree
- 16. The institute/ teachers use student centric methods, such as experiential learning, participative learning and problem solving methodologies for enhancing learning experiences.
  - 4 To a great extent
  - 3 Moderate
  - 2 Some what
  - 1 Very little
  - 0 Not at all
- 17. Teachers encourage you to participate in extracurricular activities.
  - 4 Strongly agree
  - 3-Agree
  - 2 Neutral
  - 1 Disagree
  - 0 Strongly disagree
- 18. Efforts are made by the institute/ teachers to inculcate soft skills, life skills and employability skills to make you ready for the world of work.
  - 4 To a great extent
  - 3 Moderate
  - 2 Some what
  - 1 Very little
  - 0 Not at all
- What percentage of teachers use ICT tools such as LCD projector, Multimedia, etc. while teaching.
  - 4 Above 90%
  - 3 70 89%
  - 2-50-69%
    - 1 30 49%
    - 0 Below 29%

- 20. The overall quality of teaching-learning process in your institute is very good.
  - 4-Strongly agree
  - 3 Agree
  - 2 Neutral
  - 1 Disagree
  - 0 Strongly disagree
  - 21. Give three observation / suggestions to improve the overall teaching learning experience in your institution.

a) Digital teaching frequently.
b) We Want industrial Visit.
c) We want Campus drives.

# National Assessment and Accreditation Council (NAAC) Student Satisfaction Survey Key Indicator - 2.7.1 Under Criterion II of Teaching – Learning and Evaluation

#### **Guidelines for Students**

NAAC (National Assessment and accreditation council) is conducting a Student Satisfaction Survey regarding Teaching – Learning and Evaluation, which will help to upgrade the quality in higher education. A student will have to respond to all the questions given in the following format with her/his sincere effort and thought. Her/his identity will not be revealed.

A) Please confirm this is the first and only time you answer this s  a) Yes  b) No  B) Age: 21  C) College Name: VijayaInstitute  D) Gender: a) Female b) Male  c) Transgend	ourvey.  A phaemacentical Sciences for women
D) Gender: a) Female b) Male c) Transgend	der 🗆
E) What degree program are you pursuing now?  a) Bachelor's  b) Master's  c) Mi  d) Doctorate  e) Other (	Phil 🗆
F) What subject area are you currently pursuing?  a) Arts	ience 🗆

- All questions should be compulsorily attempted.
- Each question has five responses, choose the most appropriate one.
- The response to the qualitative question no. 21 is student's opportunity to give suggestions or improvements; she/he can also mention weaknesses of the institute here. (Kindly restrict your response to teaching learning process only)

## Student Satisfaction Survey on Teaching Learning Process

Following are questions for online student satisfaction survey regarding teaching learning process.

1.	How much of the syllabus was covered in the class?
	4 – 85 to 100%
	3 – 70 to 84%

2 – 55 to 69% 1–30 to 54%

0 -Below 30%

2. How well did the teachers prepare for the classes?

4-Thoroughly

3 - Satisfactorily

2 - Poorly

1 - Indifferently

0 - Won't teach at all

3. How well were the teachers able to communicate?

A-Always effective

3 - Sometimes effective

2 - Just satisfactorily

1- Generally ineffective

0- Very poor communication

4. The teacher's approach to teaching can best be described as

4-Excellent

3-Very good

2 - Good

1 – Fair

0-Poor

5.	Fairness of the internal evaluation process by the teachers.
	4—Always fair
	3 – Usually fair
	2 – Sometimes unfair
	1 - Usually unfair
	0- Unfair
6.	Was your performance in assignments discussed with you?
	4 – Every time
	3 – Usually
	2 - Occasionally/Sometimes
	1 - Rarely
	0– Never
7.	The institute takes active interest in promoting internship, student exchange, field visit
	opportunities for students.
	4- Regularly
	3 – Often
	2 – Sometimes
	1 - Rarely
	0– Never
8	The teaching and mentoring process in your institution facilitates you in cognitive, social and
0.	emotional growth.
	4 – Significantly
	→ Very well
	2 – Moderately
	1 – Marginally
	0-Not at all
9	The institution provides multiple opportunities to learn and grow.
,.	4 – Strongly agree
	3 Agree
	2 – Neutral
	1 – Disagree
	0- Strongly disagree

<ol> <li>Teachers inform you about your experience.</li> </ol>	cted competencies, course outcomes and programme
A-Every time	
3 – Usually	
2- Occasionally/Sometimes	
1 - Rarely	
0– Never	

- 11. Your mentor does a necessary follow-up with an assigned task to you.

  4 Every time
  - 3 Usually
  - 2 Occasionally/Sometimes
  - 1 Rarely
  - 0 I don't have a mentor
- 12. The teachers illustrate the concepts through examples and applications.
  - 4- Every time
    - 3 Usually
    - 2 Occasionally/Sometimes
    - 1-Rarely
    - 0 Never
- 13. The teachers identify your strengths and encourage you with providing right level of challenges.
  - 4-Fully
  - 3 Reasonably
  - 2 Partially
  - 1 Slightly
  - 0- Unable to
- 14. Teachers are able to identify your weaknesses and help you to overcome them.
  - 4 Every time
  - 3 Usually
  - 2 Occasionally/Sometimes
  - 1 Rarely
  - 0 Never

- 15. The institution makes effort to engage students in the monitoring, review and continuous quality improvement of the teaching learning process.
  - 4 Strongly agree
  - 3 Agree
    - 2 Neutral
    - 1 Disagree
    - 0 Strongly disagree
- 16. The institute/ teachers use student centric methods, such as experiential learning, participative learning and problem solving methodologies for enhancing learning experiences.
  - → To a great extent
    - 3 Moderate
    - 2 Some what
    - 1 Very little
    - 0 Not at all
- 17. Teachers encourage you to participate in extracurricular activities.
  - 4-Strongly agree
  - 3 Agree
  - 2 Neutral
  - 1 Disagree
  - 0 Strongly disagree
- 18. Efforts are made by the institute/ teachers to inculcate soft skills, life skills and employability skills to make you ready for the world of work.
  - 4 To a great extent
    - 3 Moderate
    - 2 Some what
    - 1 Very little
    - 0 Not at all
- What percentage of teachers use ICT tools such as LCD projector, Multimedia, etc. while teaching.
  - 4 Above 90%
  - 3-70-89%
    - 2 50 69%
    - 1 30 49%
    - 0 Below 29%

- 20. The overall quality of teaching-learning process in your institute is very good.
  - 4 -Strongly agree

3-Agree

- 2 Neutral
- 1 Disagree
- 0 Strongly disagree
- Give three observation / suggestions to improve the overall teaching learning experience in your institution.
  - a) Industrial visits
  - b)
  - c)

## National Assessment and Accreditation Council (NAAC) Student Satisfaction Survey Key Indicator - 2.7.1 Under Criterion II of Teaching – Learning and Evaluation

#### **Guidelines for Students**

NAAC (National Assessment and accreditation council) is conducting a Student Satisfaction Survey regarding Teaching – Learning and Evaluation, which will help to upgrade the quality in higher education. A student will have to respond to all the questions given in the following format with her/his sincere effort and thought. Her/his identity will not be revealed.

A) Please confi	rm this is	the first and onl	y time you	answer this surve	y.	
a) `	Yes 4	Z b) N	10		- C SUBPMA	CENTICAL SCHOOLICES
B) Age: 21	C)	College Name:	VIJAYA	INSTITUTE	OF burner	GR WOMEN
D) Gender:	a) Female	Ø b) Male		c) Transgender		
E) What degree						
a) Bach	elor's			c) MPhil		
d) Docto	orate	e) Other	(	)		
F) What subjec						
a) Arts	essional	b) Commer	ce (	c) Science		
d) Profe	essional	e) (	Other: (	)		. • •

- All questions should be compulsorily attempted.
- Each question has five responses, choose the most appropriate one.
- The response to the qualitative question no. 21 is student's opportunity to give suggestions or improvements; she/he can also mention weaknesses of the institute here. (Kindly restrict your response to teaching learning process only)

## Student Satisfaction Survey on Teaching Learning Process

Following are questions for online student satisfaction survey regarding teaching learning process.

- 1. How much of the syllabus was covered in the class?
  - 4-85 to 100% 3-70 to 84%

    - 2-55 to 69%
    - 1-30 to 54%
    - 0-Below 30%
- 2. How well did the teachers prepare for the classes?
  - 4-Thoroughly
  - 3 Satisfactorily
  - 2 Poorly
  - 1 Indifferently
  - 0 Won't teach at all
- 3. How well were the teachers able to communicate?
  - 4 Always effective
  - 3 Sometimes effective
  - 2 Just satisfactorily
  - 1- Generally ineffective
  - 0- Very poor communication
- 4. The teacher's approach to teaching can best be described as
  - 4-Excellent
  - 3 Very good
  - 2 Good
  - 1 Fair
  - 0-Poor

	Cot. Second evaluation process by the teachers.
5.	Fairness of the internal evaluation process by the teachers.
	4 – Always fair
4	3 – Usually fair
	2 – Sometimes unfair
	1 – Usually unfair
	0– Unfair
6	Was your performance in assignments discussed with you?
0.	4 Every time
	4—Every time 3 — Usually
	2 – Occasionally/Sometimes
	1 – Rarely
	0– Never
	the state of the s
7.	
	opportunities for students.
	4-Regularly
	3 – Often
	2 – Sometimes
	1 – Rarely
	0 Never
0	. The teaching and mentoring process in your institution facilitates you in cognitive, social and
8.	emotional growth.
	4 – Significantly 3 – Very well
	2 – Moderately
	1 – Marginally
	0- Not at all
9	2. The institution provides multiple opportunities to learn and grow.
	4 – Strongly agree
	3-Agree
	2 – Neutral
	1 – Disagree
	0- Strongly disagree

10. Teachers inform you about your expected competencies, course outcomes and p	orogramme
outcomes.	
4 – Every time	
3-Usually	
2- Occasionally/Sometimes	
1 - Rarely	
0- Never	
11. Your mentor does a necessary follow-up with an assigned task to you.	
- Every time	
3 – Usually	
2 Occasionally/Sometimes	
1 – Rarely	
0 – I don't have a mentor	
12. The teachers illustrate the concepts through examples and applications.	
4/Every time	
3 – Usually	
2 - Occasionally/Sometimes	
1- Rarely	
0 – Never	
13. The teachers identify your strengths and encourage you with providing right challenges	it level of
4 – Fully	
3 – Reasonably	
2 – Partially	
1 – Slightly	
0– Unable to	
14. Teachers are able to identify your weaknesses and help you to overcome them.	
4 – Every time	
3 – Usually	

2 - Occasionally/Sometimes

1 – Rarely 0 – Never

- 15. The institution makes effort to engage students in the monitoring, review and continuous quality improvement of the teaching learning process.
  - 4 Strongly agree
  - 3-Agree
    - 2 Neutral
    - 1 Disagree
    - 0 Strongly disagree
- 16. The institute/ teachers use student centric methods, such as experiential learning, participative learning and problem solving methodologies for enhancing learning experiences.
  - A-To a great extent
  - 3 Moderate
  - 2 Some what
  - 1 Very little
  - 0 Not at all
- 17. Teachers encourage you to participate in extracurricular activities.
  - 4 Strongly agree
  - 3 Agree
  - 2 Neutral
  - 1 Disagree
  - 0 Strongly disagree
- 18. Efforts are made by the institute/ teachers to inculcate soft skills, life skills and employability skills to make you ready for the world of work.
  - 4- To a great extent
  - 3 Moderate
  - 2 Some what
  - 1 Very little
  - 0 Not at all
- What percentage of teachers use ICT tools such as LCD projector, Multimedia, etc. while teaching.
  - 4 Above 90%
  - 3-70-89%
  - 2 50 69%
  - 1 30 49%
  - 0 Below 29%

20. The overall quality of teaching-learning process in your institute is very good.

4-Strongly agree

- 3 Agree
- 2 Neutral
- 1 Disagree
- 0 Strongly disagree
- 21. Give three observation / suggestions to improve the overall teaching learning experience in your institution.

a) Digital teaching (95%)
b) we won't industrial visit

c)

# National Assessment and Accreditation Council (NAAC) Student Satisfaction Survey Key Indicator - 2.7.1 Under Criterion II of Teaching – Learning and Evaluation

#### **Guidelines for Students**

NAAC (National Assessment and accreditation council) is conducting a Student Satisfaction Survey regarding Teaching – Learning and Evaluation, which will help to upgrade the quality in higher education. A student will have to respond to all the questions given in the following format with her/his sincere effort and thought. Her/his identity will not be revealed.

A) Please confirm this is the		ou answer this survey.		
B) Age: 20 C) Co	llege Name: Vijaya	institute of phormae	entical sciences for coom	M.
D) Gender: → Female □	b) Male	c) Transgender		
E) What degree program are	you pursuing now?			
⟨a) Bachelor's □	b) Master's	c) MPhil		
d) Doctorate	e) Other (	)		
F) What subject area are you	currently pursuing?			
a) Arts	b) Commerce	□ Science		
a) Arts  a) Professional	e) Other: (	)		. •

- All questions should be compulsorily attempted.
- Each question has five responses, choose the most appropriate one.
- The response to the qualitative question no. 21 is student's opportunity to give suggestions or improvements; she/he can also mention weaknesses of the institute here. (Kindly restrict your response to teaching learning process only)

## Student Satisfaction Survey on Teaching Learning Process

Following are questions for online student satisfaction survey regarding teaching learning process.

1.	How much of the syllabus was covered in the class?
	4-85 to 100%
	3 – 70 to 84%
	2 – 55 to 69%
	1-30 to 54%
	0 -Below 30%

- 2. How well did the teachers prepare for the classes?
  Thoroughly
  3 Satisfactorily
  2 Poorly
  1 Indifferently
- 3. How well were the teachers able to communicate?
  Always effective
  3 Sometimes effective
  2 Just satisfactorily
  - 1- Generally ineffective0- Very poor communication

0-Poor

0 - Won't teach at all

- 4. The teacher's approach to teaching can best be described as
  4. Excellent
  3 Very good
  2 Good
  1 Fair

5. Fairness of the internal evaluation process by the teachers. 4 - Always fair 3 - Usually fair 2 - Sometimes unfair 1 - Usually unfair 0-Unfair 6. Was your performance in assignments discussed with you? 4 - Every time 3 - Usually 2 - Occasionally/Sometimes 1 - Rarely 0-Never 7. The institute takes active interest in promoting internship, student exchange, field visit opportunities, for students. 4-Regularly 3 - Often 2 - Sometimes 1 - Rarely 0-Never 8. The teaching and mentoring process in your institution facilitates you in cognitive, social and emotional growth. 4 – Significantly 3 – Very well 2 - Moderately 1 - Marginally 0-Not at all 9. The institution provides multiple opportunities to learn and grow. 4 - Strongly agree 3 - Agree 2 - Neutral

1 - Disagree

0-Strongly disagree

10. Teachers inform you about your expected competencies, course outcomes and programme
outcomes.
A - Every time
3 – Usually
2— Occasionally/Sometimes
1 – Rarely
0- Never
0-INEVEL
11. Your mentor does a necessary follow-up with an assigned task to you.
4 - Every time
3 – Usually
2 - Occasionally/Sometimes
1 – Rarely
0 – I don't have a mentor
12. The teachers illustrate the concepts through examples and applications.
4 – Every time
3 – Usually
2 – Occasionally/Sometimes
1– Rarely
0 – Never
13. The teachers identify your strengths and encourage you with providing right level of challenges.
4-Fully
3 – Reasonably
2 – Partially
1 – Slightly
0– Unable to
14. Teachers are able to identify your weaknesses and help you to overcome them.
A-Every time
3 – Usually
2 - Occasionally/Sometimes
1 – Rarely
0 – Never

15. The institution makes effort to engage students in the monitoring, review and continuous quality improvement of the teaching learning process.

4 - Strongly agree

- 3 Agree
- 2 Neutral
- 1 Disagree
- 0 Strongly disagree
- 16. The institute/ teachers use student centric methods, such as experiential learning, participative learning and problem solving methodologies for enhancing learning experiences.

4 - To a great extent

- 3 Moderate
- 2 Some what
- 1 Very little
- 0 Not at all
- 17. Teachers encourage you to participate in extracurricular activities.

A-Strongly agree

- 3 Agree
- 2 Neutral
- 1 Disagree
- 0 Strongly disagree
- 18. Efforts are made by the institute/ teachers to inculcate soft skills, life skills and employability skills to make you ready for the world of work.

4 - To a great extent

- 3 Moderate
- 2 Some what
- 1 Very little
- 0 Not at all
- What percentage of teachers use ICT tools such as LCD projector, Multimedia, etc. while teaching.

4 – Above 90%

- 3 70 89%
- 2 50 69%
- 1 30 49%
- 0 Below 29%

- 20. The overall quality of teaching-learning process in your institute is very good.
  - 4-Strongly agree
    - 3 Agree
    - 2 Neutral
    - 1 Disagree
    - 0 Strongly disagree
  - 21. Give three observation / suggestions to improve the overall teaching learning experience in your institution.
    - a) Phave obuggerotion.
      b) Dewant Industrial town.

    - c)

## National Assessment and Accreditation Council (NAAC) Student Satisfaction Survey Key Indicator - 2.7.1

## Under Criterion II of Teaching - Learning and Evaluation

#### **Guidelines for Students**

NAAC (National Assessment and accreditation council) is conducting a Student Satisfaction Survey regarding Teaching - Learning and Evaluation, which will help to upgrade the quality in higher education. A student will have to respond to all the questions given in the following format with her/his sincere effort and thought. Her/his identity will not be revealed.

A) Please con	firm this is	the first and only	time you a	answer this survey.		
a)						
B) Age:	C)	College Name: V	isaya!	Institute of Ph	armaceutical	Science for women
D) Gender:	a) Female	b) Male		c) Transgender		
a) Bac	ee progråm chelor's ctorate	are you pursuing p		c) MPhil	0	
a) Art		b) Commerce e) Oth		c) Science	0	

- All questions should be compulsorily attempted.
- Each question has five responses, choose the most appropriate one.
- The response to the qualitative question no. 21 is student's opportunity to give suggestions or improvements; she/he can also mention weaknesses of the institute here. (Kindly restrict your response to teaching learning process only)

## Student Satisfaction Survey on Teaching Learning Process

Following are questions for online student satisfaction survey regarding teaching learning process.

1.	How much of the syllabus was covered in the class?
	4-85 to 100%
	3 – 70 to 84%
	2 – 55 to 69%
	1-30 to 54%

0 -Below 30%

2. How well did the teachers prepare for the classes?

4—Thoroughly

3 – Satisfactorily

2 - Poorly

1 - Indifferently

0 - Won't teach at all

3. How well were the teachers able to communicate?

√— Always effective

3 - Sometimes effective

2 - Just satisfactorily

1- Generally ineffective

0- Very poor communication

4. The teacher's approach to teaching can best be described as

4-Excellent

√3 – Very good

2-Good

1 - Fair

0-Poor

5.	Fairness of the internal evaluation process by the teachers.
	4- Always fair
	3 – Usually fair
	2 – Sometimes unfair
	1 – Usually unfair
	0- Unfair
6.	Was your performance in assignments discussed with you?
	4- Every time
	3 – Usually
	2 – Occasionally/Sometimes
	1 – Rarely
	0- Never
7.	
	opportunities for students.
	4 – Regularly
	3 – Often
	2 – Sometimes
	1 – Rarely
	0– Never
	· · · · · · · · · · · · · · · · · · ·
8	
	emotional growth.
	4 – Significantly
	3-Very well
	2 – Moderately
	1 – Marginally
	0— Not at all
	. The institution provides multiple opportunities to learn and grow.
5	The institution provides multiple opportunities to feath and grant
	4 – Strongly agree
	3-Agree
	2 – Neutral

1 – Disagree 0– Strongly disagree

10. Teachers inform you about your expected competencies, course outcomes and programme	
outcomes.	
4 Every time	
3 – Usually	
2-Occasionally/Sometimes	
1 – Rarely	
0- Never	
11. Your mentor does a necessary follow-up with an assigned task to you.	
4 - Every time	
3 – Usually	
2 - Occasionally/Sometimes	
1 – Rarely	
0 – I don't have a mentor	
12. The teachers illustrate the concepts through examples and applications.	
4—Every time	
3 – Usually	
2 – Occasionally/Sometimes	
1- Rarely	
0 – Never	
13. The teachers identify your strengths and encourage you with providing right level of	
challenges.	
4-Fully	
3 – Reasonably	
2 – Partially	
1 – Slightly	
0- Unable to	
14. Teachers are able to identify your weaknesses and help you to overcome them.	
4 Every time	
3 – Usualiy	
2 - Occasionally/Sometimes	
1 - Rarely	
0 Never	

- 15. The institution makes effort to engage students in the monitoring, review and continuous quality improvement of the teaching learning process.
  - 4 Strongly agree
  - 3-Agree
  - 2 Neutral
  - 1 Disagree
  - 0 Strongly disagree
- 16. The institute/ teachers use student centric methods, such as experiential learning, participative learning and problem solving methodologies for enhancing learning experiences.
  - A-To a great extent
  - 3 Moderate
  - 2 Some what
  - 1 Very little
  - 0 Not at all
- 17. Teachers encourage you to participate in extracurricular activities.
  - - 3 Agree
    - 2 Neutral
    - 1 Disagree
    - 0 Strongly disagree
- 18. Efforts are made by the institute/ teachers to inculcate soft skills, life skills and employability skills to make you ready for the world of work.
  - ✓ To a great extent
    - 3 Moderate
    - 2 Some what
    - 1 Very little
    - 0 Not at all
- 19. What percentage of teachers use ICT tools such as LCD projector, Multimedia, etc. while teaching.
  - √- Above 90%
  - 3 70 89%
  - 2 50 69%
  - 1 30 49%
  - 0 Below 29%

- 20. The overall quality of teaching-learning process in your institute is very good.
  - 4-Strongly agree
  - 3 Agree
  - 2 Neutral
  - 1 Disagree
  - 0 Strongly disagree
  - 21. Give three observation / suggestions to improve the overall teaching learning experience in your institution.
    - a) Digital teaching frequently b) we want Industrial visit.

    - c)